









#### **Monthly Investor Report**

Reporting Date: Jan 11, 2024 Payment Date: Jan 22, 2024

Period No.: 10

Monthly Period: Dec, 2023

Interest Period: Dec 20, 2023 to Jan 22, 2024

= 33 days

#### **Index**

- 1. Contact Information
- 2. Reporting Contact Details
- 3. Counterparty History & Noteworthy Transaction Events
- 4. Overview Dates
- 5. Portfolio Information
- 6. Reserves
- 7. Performance Data
- 8. Defaulted Amount & Recovery Amount
- 9. Defaulted Amount & Recovery Amount Loan Level Data
- 10. Outstanding Note Balance
- 11. Original Principal Balance
- 12. Aggregate Principal Balance
- 13. Aggregate Outstanding Principal Balance
- 14. Down Payments
- 15. Borrower Concentration
- 16. Geographical Distribution
- 17. Car Type & Customer Group
- 18. Delinguencies
- 19. Seasoning
- 20. Remaining Term
- 21. Original Term
- 22. Vehicle Class
- 23. Payment Type
- 24. Interest Rates
- 25. Credit Type
- 26. Contracts per Customer
- 27. Amortisation
- 28. Priority of Payments
- 29. Transaction Costs
- 30. Ratings
- 31. Swap Counterparty Data









**Monthly Investor Report** 

1. Contact Information

**Transaction Parties** 

Issuer: Bavarian Sky S.A.

Compartment German Auto Loans 12

287-289 route d'Arlon

L-1150 Luxembourg

Luxembourg

Attn.: The Directors

LU-BavarianSky@Intertrustgroup.com

+352 26 56 31 71

Corporate Administrator: Intertrust (Luxembourg) S.à r.l.

6, Rue Eugène Ruppert L-2453 Luxembourg

Luxembourg

Attn.: BUO - Capital Markets

LU-BavarianSky@intertrustgroup.com

+352 26 44 91

Originator/Servicer: BMW Bank GmbH

Lilienthalallee 26 80939 Munich

Germany

Attn.: ABS Servicing Team abs.bmwgroup@bmw.de

Reporting Date: Jan 11, 2024 Payment Date: Jan 22, 2024

Period No.: 10

Monthly Period: Dec, 2023

Interest Period: Dec 20, 2023 to Jan 22, 2024









**Monthly Investor Report** 

Period No.: 10 Monthly Period: Dec, 2023

Reporting Date:

Payment Date:

Interest Period: Dec 20, 2023 to Jan 22, 2024

Jan 11, 2024

Jan 22, 2024

= 33 days

#### 1. Contact Information

**Transaction Parties** 

**Calculation Agent/Paying Agent** 

The Bank of New York Mellon

160 Queen Victoria Street

EC4V 4AL London United Kingdom

Attn.: BNYM Structured Finance Team 8

BNYM.Structured.Finance.Team.8@bnymellon.com

Trustee: BNY MELLON CORPORATE TRUSTEE SERVICES LIMITED

160 Queen Victoria Street

EC4V 4AL London United Kingdom

Attn.: BNYM Structured Finance Team 8

BNYM.Structured.Finance.Team.8@bnymellon.com

Issuer Account Bank: The Bank of New York Mellon

Friedrich-Ebert-Anlage 49, Messeturm

60327 Frankfurt am Main

Germany

Attn.: BNYM Structured Finance Team 8

BNYM.Structured.Finance.Team.8@bnymellon.com









**Monthly Investor Report** 

1. Contact Information

**Transaction Parties** 

Data Trustee:

The Bank of New York Mellon

Friedrich-Ebert-Anlage 49, Messeturm

60327 Frankfurt am Main

Germany

Attn.: BNYM Structured Finance Team 8

BNYM.Structured.Finance.Team.8@bnymellon.com

Swap Counterparty: Skandinaviska Enskilda Banken AB

Kungsträdgardsgatan 8 SE-106 40 Stockholm

Sweden

TDLegal@seb.de

Rating Agencies: DBRS Ratings GmbH

Neue Mainzer Straße 75 60311 Frankfurt am Main

Germany

eu.abs.surveillance@dbrsmorningstar.com

FITCH RATINGS LTD

30 North Colonnade, Canary Wharf

E14 5GN London United Kingdom

ABSsurveillance@fitchratings.com

Reporting Date: Jan 11, 2024 Payment Date: Jan 22, 2024

Period No.: 10

Monthly Period: Dec, 2023

Interest Period: Dec 20, 2023 to Jan 22, 2024









**Monthly Investor Report** 

2. Reporting Contact Details

Contact for Servicer Report (Portfolio related information in Investor Report)

Contact for Investor Reporting: BMW Bank GmbH

Lilienthalallee 26 80939 Munich

Germany

Attn.: ABS Servicing Team abs.bmwgroup@bmw.de

Calculation Agent: The Bank of New York Mellon

160 Queen Victoria Street

EC4V 4AL London United Kingdom

BNYM.Structured.Finance.Team.8@bnymellon.com

Reporting Date: Jan 11, 2024 Payment Date: Jan 22, 2024

Period No.: 10

Monthly Period: Dec, 2023

Interest Period: Dec 20, 2023 to Jan 22, 2024









**Monthly Investor Report** 

Reporting Date: Jan 11, 2024
Payment Date: Jan 22, 2024
Paried No. 10

Period No.: 10 Monthly Period: Dec, 2023

Interest Period: Dec 20, 2023 to Jan 22, 2024

= 33 days

#### 3. Counterparty History & Notheworthy Transaction Events

**Counterparty History (to be added if applicable)** 

None.

Noteworthy Transaction Events (to be added if applicable)

None.









01/12/2023

until

31/12/2023

## Compartment German Auto Loans 12

**Monthly Investor Report** 

Reporting Date: Jan 11, 2024 Payment Date: Jan 22, 2024

Period No.: 10

Monthly Period: Dec, 2023 Interest Period: Dec 20, 2023 to Jan 22, 2024

= 33 days

#### 4. Overview Dates

**Monthly Period:** 

Initial Cut-Off Date: 28/02/2023 **Issue Date: Legal Maturity Date:** 01/03/2023 20/03/2030 **Reporting Date** 11/01/2024 **Investor Reporting Date** 18/01/2024 18/12/2023 **Interest Determination Date Reporting Frequency:** monthly Monthly Period No. (since Issue Date): (since Issue Date) 10 **Payment Date:** 22/01/2024 **Next Payment Date** 20/02/2024









**Monthly Investor Report** 

Reporting Date: Jan 11, 2024 Payment Date: Jan 22, 2024

Period No.: 10 Monthly Period:

Dec, 2023 Interest Period: Dec 20, 2023 to Jan 22, 2024

= 33 days

#### 5. Portfolio Information

current period prior period

	current period	prior period
Outstanding receivables (in EUR)	Aggregate outstanding principal balance	Aggregate outstanding principal balance
Beginning of period	740,693,692.42	766,658,585.48
Scheduled principal payments	15,678,721.52	15,109,512.13
Prepayment* principal	6,650,811.43	8,565,778.57
Prepayments* number of contracts	366	477
Repurchases* principal	2,500,335.23	2,242,884.48
Repurchases* number of contracts	91	109
Fotal principal collections	24,829,868.18	25,918,175.18
Total interest collections	2,354,611.97	2,428,005.29
Defaulted Amounts	220,520.32	116,580.89
Recoveries	173,435.53	69,863.01
Late Recoveries	15,888.62	28,146.37
End of Period	715,816,739.45	740,693,692.42
Current prepayment rate (annualised) in %	10.47	12.85

Current prepayment rate (annualised) in %	10.47	12.85
---	-------	-------

<sup>\*</sup> Prepayments are defined as all contracts that are early settled by the borrower and repurchases are defined as all contracts that are repurchased due to modification of contract.









Reporting Date: Jan 11, 2024 Payment Date: Jan 22, 2024

Period No.: 10

Monthly Period: Dec, 2023 Interest Period: Dec 20, 20

Dec 20, 2023 to Jan 22, 2024 = 33 days

#### 6. Reserves

Cash Reserve	in EUR
Outstanding cash reserve beginning of period	9,751,000.00
Interest on cash reserve - previous period	0.00
Required cash reserve	9,751,000.00
Outstanding cash reserve end of period	9,751,000.00
Reserves	in EUR
Outstanding Commingling Reserve end of period	0.00
Outstanding Servicing Reserve end of period	0.00

Triggers*							
		Required Rating BMW AG					
Reserves		Fitch	S&P	Moody's	DBRS	Trigger Breach	
Commingling/Servicing Reserve	Long Term Short Term	BBB F2	N/A N/A	N/A N/A	BBB low N/A	no no	

Current Rating BMW AG						
Fitch S&P Moody's DBRS						
Long Term	N/A	А	A2	N/A		
Short Term	N/A	A-1	P-1	N/A		

<sup>\*</sup> Breach of this trigger in conjunction with any other event as set out in the Servicing Agreement and/or the Receivables Purchase Agreement will oblige BMW Bank GmbH to post additional cash collateral or change the sweep frequency (from the collections account to the issuer account) from monthly to daily.

The Reserves will be adjusted on a monthly basis and shall be deposited in the Issuer Account and exclusively reserved to cover risks.









**Monthly Investor Report** 

Reporting Date: Jan 11, 2024 Payment Date: Jan 22, 2024

Period No.: 10

Monthly Period: Dec, 2023

Interest Period: Dec 20, 2023 to Jan 22, 2024

= 33 days

#### 7. Performance Data

#### Aggregate outstanding notes balance

 Beginning of period (in EUR)
 736,706,953.83

 End of period (in EUR)
 711,428,736.40

Ratios		
31- 60 days past due	(in EUR)	(in %)
31- 60 days past due period before previous period	899,859.63	0.12
31- 60 days past due previous period	458,269.18	0.06
31 - 60 days past due current period	781,921.75	0.11
61- 90 days past due	(in EUR)	(in %)
1- 90 days past due period before previous period	646,978.91	0.08
11- 90 days past due previous period	490,598.68	0.07
51- 90 days past due current period	480,192.45	0.07

Cumulative Net Loss Ratio	Current ratio	
Cumulative Net Loss Ratio (in %)	0.03	

Performance data		
Number of contracts being 31 - 60 days delinquent	34	
Number of contracts being 61 - 90 days delinquent	20	
Balance of contracts being 31 - 60 days delinquent (in EUR)	781,921.75	
Balance of contracts being 61 - 90 days delinquent (in EUR)	480,192.45	
Defaulted amounts (in EUR)	220,520.32	
Cumulative defaulted amounts (in EUR)	1,025,726.60	
Recoveries (in EUR)	173,435.53	
Cumulative recoveries (in EUR)	751,256.21	









**Monthly Investor Report** 

Reporting Date: Jan 11, 2024 Payment Date: Jan 22, 2024

Period No.: 10

Monthly Period: Dec, 2023

Interest Period: Dec 20, 2023 to Jan 22, 2024

= 33 days

#### 8. Defaulted Amount & Recovery Amount

#### (as at end of Monthly Period)

Collection Period	No. of Defaulted Agreements in Collection Period	Defaulted Amount in Collection Period (in EUR)	Cumulative Defaulted Amount since Initial Cut-Off Date (in EUR)	Cumulative Amount of Purchased Receivables (in EUR)	Cumulative Gross Loss Ratio (in %)	Recovery Amount in Collection Period (in EUR)	Cumulative Recoveries since Initial Cut-Off Date (in EUR)	Cumulative Net Losses (in EUR)	Cumulative Net Loss Ratio (in %)
Feb - 23	0	n/a	n/a	975,099,750.83	n/a	n/a	n/a	n/a	n/a
Mar - 23	5	13.12	13.12	975,099,750.83	0.00	0.00	0.00	13.12	0.00
Apr - 23	2	7.85	20.97	975,099,750.83	0.00	0.00	0.00	20.97	0.00
May - 23	9	35.85	56.82	975,099,750.83	0.00	0.00	0.00	56.82	0.00
June - 23	18	94,448.12	94,504.94	975,099,750.83	0.01	91,360.61	91,360.61	3,144.33	0.00
July - 23	17	243,827.04	338,331.98	975,099,750.83	0.03	180,518.89	271,879.50	66,452.48	0.01
Aug - 23	8	52,378.99	390,710.97	975,099,750.83	0.04	40,769.97	312,649.47	78,061.50	0.01
Sept - 23	8	154,598.55	545,309.52	975,099,750.83	0.06	93,197.06	405,846.53	139,462.99	0.01
Oct - 23	13	143,315.87	688,625.39	975,099,750.83	0.07	102,111.14	507,957.67	180,667.72	0.02
Nov - 23	17	116,580.89	805,206.28	975,099,750.83	0.08	69,863.01	577,820.68	227,385.60	0.02
Dec - 23	17	220,520.32	1,025,726.60	975,099,750.83	0.11	173,435.53	751,256.21	274,470.39	0.03









Reporting Date: Jan 11, 2024 Payment Date: Jan 22, 2024

Period No.: 10

Monthly Period: Dec, 2023

Interest Period: Dec 20, 2023 to Jan 22, 2024

= 33 days

#### 9. Defaulted Amount & Recovery Amount - Loan Level Data

Applicable only if loans have defaulted. Does not include defaulted amounts less than 10.00 EUR.

	Month / Year of Default	Month / Year of Loan Origination	Initial Principal Balance (in EUR)	Principal Balance of Loan at Default (in EUR)	Recovery Total (in EUR)	Principal Balance End of Period (in EUR)	Object Type (new / used)	Vehicle Series	Customer Type (private / commercial)	Out of Deal (Month <i>I</i> Year)
1	June - 23	Nov - 21	11,993.34	11,759.50	11,759.50	0.00	Used	MINI	Commercial	
2	June - 23	June - 22	82,601.15	82,601.15	80,271.15	2,330.00	New	X7 Series	Private	
3	July - 23	Oct - 22	36,363.41	35,325.31	29,817.50	5,507.81	New	3 Series	Private	
4	Aug - 23	Sept - 22	6,624.71	6,472.23	4,303.00	2,169.23	Used	1 Series	Private	
5	Aug - 23	July - 22	19,754.82	19,754.82	16,441.37	3,313.45	Used	MINI	Private	
6	Sept - 23	Mar - 22	46,330.77	45,089.89	27,066.34	18,023.55	New	X1 Series	Commercial	
7	Sept - 23	Apr - 22	38,530.41	38,530.41	27,710.08	10,820.33	New	3 Series	Commercial	
8	Sept - 23	Oct - 22	59,496.35	58,261.20	35,688.03	22,573.17	New	X4 Series	Commercial	
9	Oct - 23	June - 20	18,005.16	17,601.24	12,241.00	5,360.24	New	Other BMW Group	Private	
10	Oct - 23	Dec - 22	59,178.39	45,773.81	45,773.81	0.00	New	X3 Series	Commercial	
11	Oct - 23	Mav - 22	18.095.26	7.069.84	2.021.22	5.048.62	Used	MINI	Commercial	
12	Oct - 23	Dec - 22	27.991.38	5.478.88	0.00	5.478.88	New	1 Series	Private	
13	Oct - 23	Aua - 19	67.249.67	63.169.99	63.169.99	0.00	New	7 Series	Private	
14	Nov - 23	Nov - 21	18.869.06	18.869.06	14.878.69	3.990.37	Used	1 Series	Private	
15	Nov - 23	Oct - 22	60.070.56	58.597.03	34.237.21	24.359.82	Used	X5 Series	Commercial	
16	Nov - 23	Sept - 22	10.864.08	10.653.12	8.172.90	2.480.22	Used	Non BMW Group (incl. Motorcycles)	Private	
17	Dec - 23	Mar - 20	33.546.39	31.976.94	22.218.12	9.758.82	Used	X6 Series	Commercial	
18	Dec - 23	Mav - 20	4.072.28	3.199.48	130.00	3.069.48	Used	1 Series	Private	
19	Dec - 23	Apr - 21	13.205.98	12.644.79	9.522.50	3.122.29	New	Other BMW Group	Private	
20	Dec - 23	Sept - 22	17.181.64	15.747.97	11.743.33	4.004.64	Used	MINI	Private	
21	Dec - 23	Dec - 22	30.517.44	30.029.79	17.411.00	12.618.79	Used	Other BMW Group	Private	
22	Dec - 23	Sept - 21	30.247.74	28.667.12	23.817.97	4.849.15	Used	7 Series	Commercial	
23	Dec - 23	Nov - 22	24.408.57	23.603.98	15.693.63	7.910.35	Used	5 Series	Commercial	
24	Dec - 23	Julv - 20	62.466.00	59.336.74	57.640.51	1.696.23	New	Non BMW Group (incl. Motorcycles)	Private	
25	Julv - 23	Apr - 22	100.077.77	100.077.77	72.799.47	27.278.30	New	X7 Series	Commercial	Sept - 2
26	Julv - 23	Oct - 22	61.361.53	60.891.29	52.526.19	8.365.10	Used	8 Series	Commercial	Oct - 2
27	Julv - 23	Apr - 22	47.832.04	47.210.40	29.418.27	17.792.13	New	2 Series	Commercial	Oct - 2
28	Aua - 23	June - 21	26.578.44	25.653.93	20.372.61	5.281.32	Used	X5 Series	Private	Nov - 2
29	Sept - 23	June - 22	13.225.32	13.126.71	5.093.81	8.032.90	Used	Non BMW Group (incl. Motorcycles)	Commercial	Nov - 2
30	Nov - 23	Apr - 20	14.442.13	283.72	45.92	237.80	Used	X3 Series	Private	Nov - 2









**Monthly Investor Report** 

Reporting Date: Jan 11, 2024 Payment Date: Jan 22, 2024

Period No.: 10

Monthly Period: Dec, 2023

Interest Period: Dec 20, 2023 to Jan 22, 2024 = 33 days

#### 10. Outstanding Note Balance

1. Note Balance	All Notes	Class A	Class B	
Initial Note Information				
ISIN code		XS2583638924	XS2583641803	
Currency		EUR	EUR	
Legal final maturity		Mar 2030	Mar 2030	
Rating (Fitch   Moody's   S&P   DBRS)		AAA   N/A   N/A   AAA	N/A I	
Initial notes aggregate principal outstanding balance in EUR	975,100,000.00	900,000,000.00	75,100,000.00	
Nominal amount per note in EUR		100,000.00	100,000.00	
Initial number of notes per class in EUR		9,000	751	
Current Note Information				
Notes aggregate principal outstanding balance in EUR - BoP	736,706,953.83	661,606,953.83	75,100,000.00	
Available distribution amount in EUR	37,629,062.52			
Redemption per class in EUR		25,278,217.43	0,00	
Redemption per note in EUR		2,808.69	0.00	
Notes aggregate principal outstanding balance in EUR - EoP	711,428,736.40	636,328,736.40	75,100,000.00	
Current pool factor		0.71	1.00	

2. Payments to Investor per Note	Class A	Class B	
Interest Type	Floating Rate	Fixed Rate	
Reference Rate	1M_EURIBOR	NONE	
Actual Interest Rate	3.859%	NONE	
Spread	0.41%	0.00%	
Coupon	4.269%	3.00%	
Day count fraction	Actual/360	Actual/360	
Interest days	33 days	33 days	
Principal outstanding per note in EUR - BoP	73,511.88	100,000.00	
Principal repayment per note in EUR	2,808.69	0.00	
Principal outstanding per note in EUR - EoP	70,703.19	100,000.00	
Interest payment per Note in EUR	287.67	0.00	









**Monthly Investor Report** 

Reporting Date: Jan 11, 2024 Payment Date: Jan 22, 2024

Period No.: 10

Monthly Period: Dec, 2023 Interest Period: Dec 20, 2023 to Jan 22, 2024

= 33 days

#### 10. Outstanding Note Balance

3. Credit Enhancement	Initial Period (in EUR)	Initial CE (in %)	Current Period (in EUR)	Current CE (in %)
Class A	900,000,000.00	8.70	636,328,736.40	12.47
Class B	75,100,000.00	1.00	75,100,000.00	1.98
Cash Reserve (+ Overcollateralisation)	9,751,000.00	0.00	14,139,003.05	0.00

BMW Bank GmbH complies with the retention requirement of a material net economic interest in accordance with article 6 of the Securitisation Regulation. A minimum of 5.0% of the net economic interest will be retained on an ongoing basis in form of retention of the Class B Notes and Subordinated Loan.

#### 4. Clean-Up Call Option

If the current aggregate outstanding principal balance is less than 10% of the initial aggregate principal balance on the issue date or if all outstanding Class A notes are repaid in full, the seller will have the option under the receivables purchase agreement to demand from the issuer the resale of all outstanding purchased receivables.

Aggregate outstanding principal balance at end of period (in EUR) 715,816,739.45

Clean-Up option exercisable No









Reporting Date: Jan 11, 2024 Payment Date: Jan 22, 2024

Period No.: 10
Monthly Period: Dec

Monthly Period: Dec, 2023 Interest Period: Dec 20, 2023 to Jan 22, 2024

= 33 days

#### 11. Original Principal Balance

Initial Portfolio as of origination of contract

Group (in EUR) (by Original Principal Balance)	Original Principal Balance (in EUR)	Original Principal Balance (in % of total)	Number of Contracts	Number of Contracts (in % of total)
0.00 - 5,000.00	4,057,467.85	0.35	1,046	2.25
5.000,01 - 10.000,00	41,427,270.99	3.57	5,232	11.26
10.000,01 - 15.000,00	96,894,714.46	8.35	7,632	16.43
15.000,01 - 20.000,00	141,894,848.63	12.23	8,069	17.37
20.000,01 - 25.000,00	151,504,081.84	13.06	6,729	14.48
25.000,01 - 30.000,00	146,382,896.39	12.62	5,320	11.45
30.000,01 - 35.000,00	121,428,875.69	10.47	3,741	8.05
35.000,01 - 40.000,00	96,434,505.70	8.31	2,572	5.54
40.000,01 - 45.000,00	68,996,720.65	5.95	1,627	3.50
45.000,01 - 50.000,00	51,270,084.34	4.42	1,078	2.32
50.000,01 - 55.000,00	40,966,077.34	3.53	779	1.68
55.000,01 - 60.000,00	30,783,497.43	2.65	534	1.15
>60.000,00	167,996,580.68	14.48	2,103	4.53
Total	1,160,037,621.99	100.00	46,462	100.00

 Average:
 24,967.45

 Min:
 1,500.00

 Max:
 281,722.25





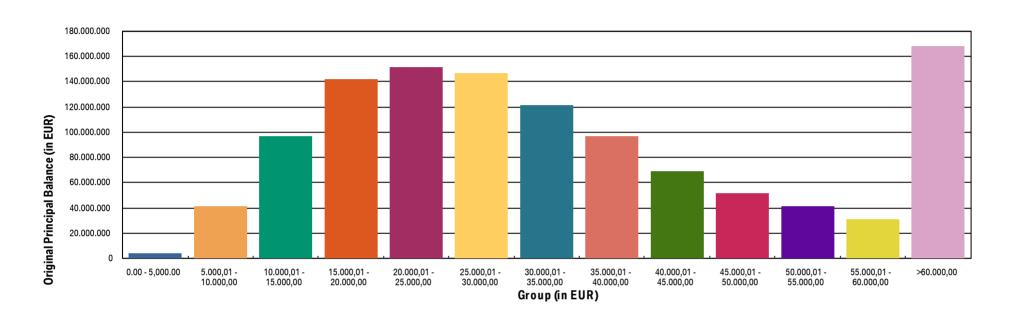




Reporting Date: Jan 11, 2024 Payment Date: Jan 22, 2024

Period No.: 10 Monthly Period: Dec, 2023

Interest Period: Dec 20, 2023 to Jan 22, 2024











**Monthly Investor Report** 

Reporting Date: Jan 11, 2024 Payment Date: Jan 22, 2024

Period No.: 10

Monthly Period: Dec, 2023

Interest Period: Dec 20, 2023 to Jan 22, 2024

= 33 days

#### 12. Aggregate Principal Balance

Initial Portfolio

Group (in EUR)	Aggregate Principal Balance (in EUR)	Aggregate Principal Balance (in % of total)	Number of Contracts	Number of Contracts (in % of total)
0.00 - 5,000.00	11,883,394.44	1.22	3,640	7.83
5.000,01 - 10.000,00	57,728,672.28	5.92	7,622	16.40
10.000,01 - 15.000,00	104,129,323.70	10.68	8,341	17.95
15.000,01 - 20.000,00	130,488,059.45	13.38	7,481	16.10
20.000,01 - 25.000,00	130,747,732.34	13.41	5,846	12.58
25.000,01 - 30.000,00	119,021,975.96	12.21	4,346	9.35
30.000,01 - 35.000,00	94,659,599.76	9.71	2,928	6.30
35.000,01 - 40.000,00	67,761,452.99	6.95	1,815	
40.000,01 - 45.000,00	47,460,103.18	4.87	1,120	2.41
45.000,01 - 50.000,00	37,646,995.65	l i	·	
50.000,01 - 55.000,00	30,073,008.88	1	574	1.24
55.000,01 - 60.000,00	24,469,853.11	2.51	427	0.92
> 60.000,00	119,029,579.09	12.21	1,526	3.28
Total	975,099,750.83	100.00	46,462	100.00

 Average:
 20,987.04

 Min:
 181.31

 Max:
 250,749.09





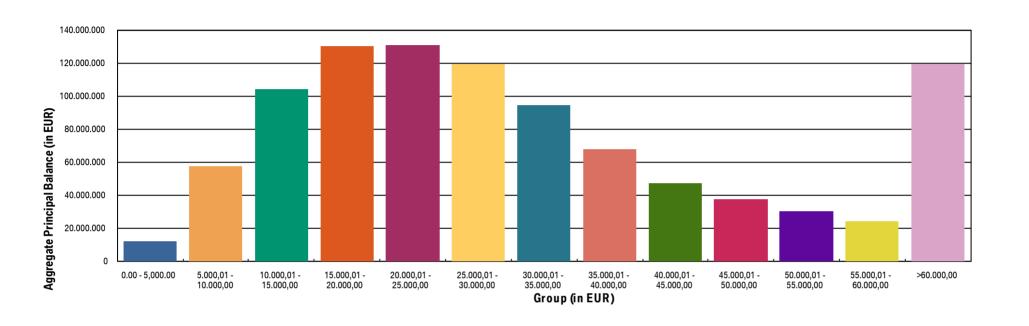




Reporting Date: Jan 11, 2024 Payment Date: Jan 22, 2024

Period No.: 10 Monthly Period: Dec, 2023

Interest Period: Dec 20, 2023 to Jan 22, 2024











**Monthly Investor Report** 

Reporting Date: Jan 11, 2024 Payment Date: Jan 22, 2024

Period No.: 10

Monthly Period: Dec, 2023 Interest Period: Dec 20, 2023 to Jan 22, 2024

= 33 days

#### 13. Aggregate Outstanding Principal Balance

Current Portfolio

Group (in EUR)	Aggregate Outstanding Principal Balance (in EUR)	Aggregate Outstanding Principal Balance (in % of total)	Number of Contracts	Number of Contracts (in % of total)
0.00 - 5,000.00	11,627,721.66	1.62	6,020	15.28
5.000,01 - 10.000,00	49,066,202.79	6.85	6,454	16.38
10.000,01 - 15.000,00	86,888,043.71	12.14	6,963	17.68
15.000,01 - 20.000,00	106,758,617.41	14.91	6,140	15.59
20.000,01 - 25.000,00	102,659,260.06	14.34	4,587	11.64
25.000,01 - 30.000,00	89,803,212.39	12.55	3,284	8.34
30.000,01 - 35.000,00	60,778,214.07	8.49	1,882	4.78
35.000,01 - 40.000,00	43,579,124.65	6.09	1,167	2.96
40.000,01 - 45.000,00	32,428,484.18	4.53	766	1.94
45.000,01 - 50.000,00	25,746,772.33	3.60	543	1.38
50.000,01 - 55.000,00	18,096,776.87	2.53	346	0.88
55.000,01 - 60.000,00	17,448,757.23	2.44	305	0.77
> 60.000,00	70,935,552.10	9.91	936	2.38
Total	715,816,739.45	100.00	39,393	100.00

WA: 18,171.17
Min: 0.00
Max: 234,390.00





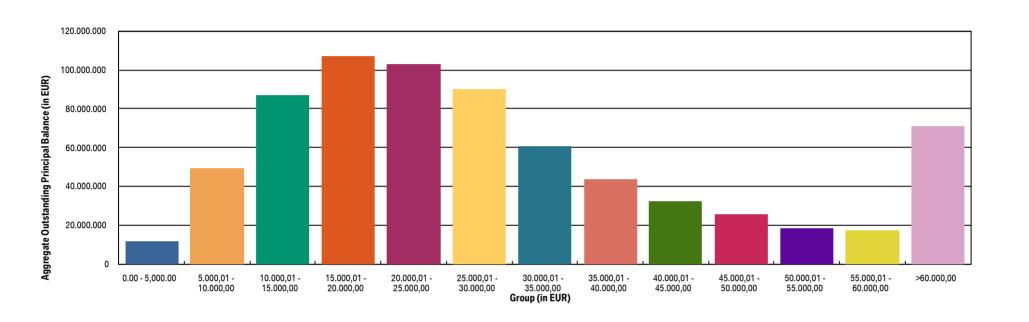




Reporting Date: Jan 11, 2024 Payment Date: Jan 22, 2024

Period No.: 10 Monthly Period: Dec, 2023

Interest Period: Dec 20, 2023 to Jan 22, 2024











**Monthly Investor Report** 

Reporting Date: Jan 11, 2024 Payment Date: Jan 22, 2024

Period No.: 10

Monthly Period: Dec, 2023

Interest Period: Dec 20, 2023 to Jan 22, 2024

= 33 days

#### 14. Down Payments

Current Portfolio

Group (in EUR)	Aggregate Principal Balance (in EUR)	Aggregate Principal Balance (in % of total)	Number of Contracts	Number of Contracts (in % of total)
No Down Payment	184,042,979.88	25.71	11,776	29.89
<=1000	7,844,564.87		·	l l
1.000,01 - 2.000,00	22,151,537.97			
2.000,01 - 3.000,00	32,707,665.16		2,217	5.63
3.000,01 - 4.000,00	29,920,176.18			l l
4.000,01 - 5.000,00	62,123,246.15		,	
5.000,01 - 6.000,00	30,099,843.96			
6.000,01 - 7.000,00	28,569,049.12		·	l l
7.000,01 - 8.000,00	31,333,625.44	4.38	1,736	4.41
8.000,01 - 9.000,00	16,329,325.60	2.28		1
9.000,01 - 10.000,00	62,986,374.21	8.80	3,119	7.92
10.000,01 - 11.000,00	10,735,790.04	1.50	530	1.35
11.000,01 - 12.000,00	15,350,962.45	2.14	808	2.05
12.000,01 - 13.000,00	13,396,742.10	1.87	607	1.54
13.000,01 - 14.000,00	10,730,856.14	1.50	465	1.18
14.000,01 - 15.000,00	34,541,738.76	4.83	1,542	3.91
> 15.000,00	122,952,261.42	17.18	4,478	11.37
Total	715,816,739.45	100.00	39,393	100.00

Minimum Down Payment:1.00Maximum Down Payment:165,000.00Average Down Payment:6,876.43Average Down Payment (customers9,808.56

that made a Down Payment)









**Monthly Investor Report** 

Reporting Date: Jan 11, 2024 Payment Date: Jan 22, 2024

Period No.: 10 Monthly Period: Dec, 2023

Interest Period: Dec 20, 2023 to Jan 22, 2024

= 33 days

#### 15. Borrower Concentration

Current Portfolio

Borrower (Top 20)	Aggregate Outstanding Principal Balance (in EUR)	Aggregate Outstanding Principal Balance (in % of total)	Number of Contracts	Number of Contracts (in % of total)
1	415,699.70	0.06	6	0.02
2	404,914.69	0.06	9	0.02
3	320,571.04	0.04	12	0.03
4	289,548.00	0.04	26	0.07
5	275,348.89	0.04	6	0.02
6	270,535.91	0.04	3	0.01
7	234,390.00	0.03	1	0.00
8	204,785.41	0.03	1	0.00
9	202,443.85	0.03	2	0.01
10	196,247.69	0.03	8	0.02
11	195,577.97	0.03	8	0.02
12	193,925.26	0.03	2	0.0
13	188,457.89	0.03	1	0.00
14	188,049.24	0.03	6	0.02
15	183,294.10	0.03	1	0.00
16	171,620.55	0.02	2	0.0
17	168,917.25	0.02	1	0.00
18	165,483.27	0.02	2	0.01
19	164,022.32	0.02	2	0.01
20	162,690.66	0.02	1	0.00
Total	4,596,523.69	0.64	100	0.25

Total Portfolio Balance 715,816,739.45









**Monthly Investor Report** 

Reporting Date: Jan 11, 2024 Payment Date: Jan 22, 2024

Period No.: 10
Monthly Period: Dec

Monthly Period: Dec, 2023 Interest Period: Dec 20, 2023 to Jan 22, 2024

= 33 days

### 16. Geographical Distribution

Initial Portfolio

Post code area	Aggregate Principal Balance (in EUR)	Aggregate Principal Balance (in % of total)	Number of Contracts	Number of contracts (in % of total)
post code area 0	48,094,087.35	4.93	2,372	5.11
post code area 1	57,890,982.37	5.94	2,533	5.45
post code area 2	97,467,123.25	10.00	4,527	9.74
post code area 3	90,665,266.82	9.30	4,395	9.46
post code area 4	119,261,658.14	12.23	5,665	12.19
post code area 5	113,564,845.90	11.65	5,455	11.74
post code area 6	125,189,597.67	12.84	5,920	12.74
post code area 7	112,901,332.90	11.58	5,675	12.21
post code area 8	130,803,678.15	13.41	6,031	12.98
post code area 9	79,261,178.28	8.13	3,889	8.37
Total	975,099,750.83	100.00	46,462	100.00









Reporting Date: Jan 11, 2024 Payment Date: Jan 22, 2024

Period No.: 10 Monthly Period: Dec, 2023

Interest Period: Dec 20, 2023 to Jan 22, 2024

= 33 days

### 16. Geographical Distribution

Current Portfolio

Post code area	Aggregate Outstanding Principal Balance (in EUR)	Aggregate Outstanding Principal Balance (in % of total)	Number of Contracts	Number of Contracts (in % of total)
post code area 0	35,777,951.74	5.00	2,026	5.14
post code area 1	43,260,546.39	6.04	2,179	5.53
post code area 2	71,499,996.65	9.99	3,882	9.85
post code area 3	66,351,101.18	9.27	3,758	9.54
post code area 4	86,170,618.41	12.04	4,740	12.03
post code area 5	84,327,309.80	11.78	4,613	11.71
post code area 6	93,174,827.29	13.02	5,079	12.89
post code area 7	82,867,462.41	11.58	4,808	12.21
post code area 8	93,987,958.98	13.13	5,042	12.80
post code area 9	58,321,917.58	8.15	3,256	8.27
post code area Others	77,049.02	0.01	10	0.03
Total	715,816,739.45	100.00	39,393	100.00





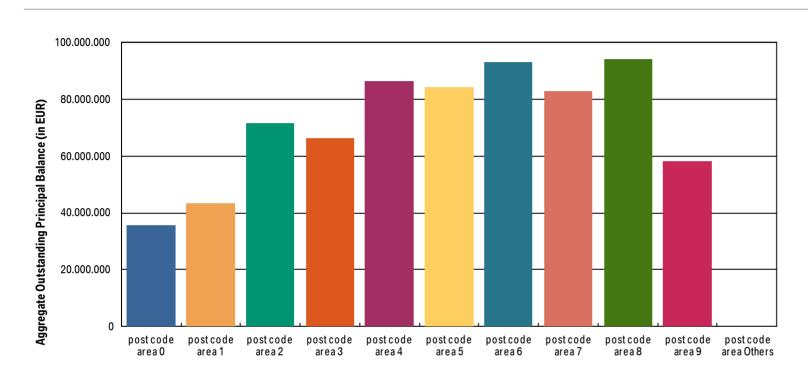




Reporting Date: Jan 11, 2024 Payment Date: Jan 22, 2024

Period No.: 10 Monthly Period: Dec, 2023

Interest Period: Dec 20, 2023 to Jan 22, 2024













**Monthly Investor Report** 

Reporting Date: Jan 11, 2024 Payment Date: Jan 22, 2024

Period No.: 10

Monthly Period: Dec, 2023 Interest Period: Dec 20, 2023 to Jan 22, 2024

= 33 days

### 17. Car Type & Customer Group

#### Initial Portfolio

Car Type	Aggregate Principal Balance (in EUR)	Aggregate Principal Balance (in % of total)	Number of Contracts	Number of Contracts (in % of total)
New	390,039,862.21	40.00	12,782	27.51
Used	585,059,888.62	60.00	33,680	72.49
Total	975,099,750.83	100.00	46,462	100.00

Customer Group	Aggregate Principal Balance (in EUR)	Aggregate Principal Balance (in % of total)	Number of Contracts	Number of Contracts (in % of total)
Commercial	292,529,904.57	30.00	9,300	20.02
Private Individual	682,569,846.26	70.00	37,162	79.98
Total	975,099,750.83	100.00	46,462	100.00









Reporting Date: Jan 11, 2024 Payment Date: Jan 22, 2024

Period No.: 10

Monthly Period: Dec, 2023

Interest Period: Dec 20, 2023 to Jan 22, 2024

= 33 days

### 17. Car Type & Customer Group

#### Current Portfolio

Car Type	Aggregate Outstanding Principal Balance (in EUR)	Aggregate Outstanding Principal Balance (in % of total)	Number of Contracts	Number of Contracts (in % of total)
New	288,599,476.79	40.32	10,766	27.33
Used	427,217,262.66	59.68	28,627	72.67
Total	715,816,739.45	100.00	39,393	100.00

Customer Group	Aggregate Outstanding Principal Balance (in EUR)	Aggregate Outstanding Principal Balance (in % of total)	Number of Contracts	Number of Contracts (in % of total)
Commercial	213,845,534.39	29.87	7,939	20.15
Private Individual	501,971,205.06	70.13	31,454	79.85
Total	715,816,739.45	100.00	39,393	100.00









Reporting Date: Jan 11, 2024 Payment Date: Jan 22, 2024

Period No.: 10 Monthly Period: Dec, 2023

Interest Period: Dec 20, 2023 to Jan 22, 2024

= 33 days

#### 18. Delinquencies

#### Initial Portfolio

Days past due	Aggregate Principal Balance (in EUR)	Aggregate Principal Balance (in % of total)	Number of Contracts	Number of Contracts (in % of total)
1 - 30	0.00	0.00	0	0.00
31 - 60	0.00	0.00	0	0.00
61 - 90	0.00	0.00	0	0.00
91 - 120	0.00	0.00	0	0.00
> 120	0.00	0.00	0	0.00
Total	0.00	0.00	0	0.00

#### Current Portfolio

Days past due	Aggregate Outstanding Principal Balance (in EUR)	Aggregate Outstanding Principal Balance (in % of total)	Number of Contracts	Number of Contracts (in % of total)
1 - 30	8,907,650.83	1.24	360	0.91
31 - 60	781,921.75	0.11	34	0.09
61 - 90	480,192.45	0.07	20	0.05
91 - 120	206,808.09	0.03	5	0.01
> 120	406,767.75	0.06	20	0.05
Total	10,783,340.87	1.51	439	1.11









Reporting Date: Jan 11, 2024 Payment Date: Jan 22, 2024

Period No.: 10

Monthly Period: Dec, 2023 Interest Period: Dec 20, 2023 to Jan 22, 2024

= 33 days

#### 18a. Delinquencies Analysis

Monthly Period	Performing (in EUR)	31-60 days past due (in EUR)	61-90 days past due (in EUR)	91-120 days past due (in EUR)	>120 days past due (in EUR)
Mar - 23	949,796,023.32	0.00	0.00	0.00	0.00
Apr - 23	925,408,616.53	289,216.43	0.00	0.00	0.00
May - 23	899,304,697.66	321,221.32	267,008.55	0.00	0.00
June - 23	870,381,523.60	620,140.53	104,152.31	151,156.90	0.00
July - 23	843,903,456.53	544,660.15	237,724.39	96,885.08	51,079.13
Aug - 23	816,295,745.58	1,072,580.11	202,384.06	81,658.89	128,209.39
Sept - 23	790,704,866.31	951,698.13	487,940.41	122,105.11	75,178.38
Oct - 23	764,658,729.11	899,859.63	646,978.91	310,363.46	142,654.37
Nov - 23	739,082,992.23	458,269.18	490,598.68	368,500.50	293,331.83
Dec - 23	713,941,049.41	781,921.75	480,192.45	206,808.09	406,767.75









**Monthly Investor Report** 

Reporting Date: Jan 11, 2024 Payment Date: Jan 22, 2024

Period No.: 10

Monthly Period: Dec, 2023 Interest Period: Dec 20, 2023 to Jan 22, 2024

= 33 days

### 19. Seasoning

Initial Portfolio

Group (in months)	Aggregate Principal Balance (in EUR)	Aggregate Principal Balance (in % of total)	Number of Contracts	Number of Contracts (in % of total)
<= 6	327,236,611.03	33.56	12,363	26.61
> 6 - <= 12	267,785,538.58	27.46	11,671	25.12
> 12 - <= 24	220,610,073.41	22.62	12,531	26.97
> 24 - <= 36	146,371,512.90	15.01	9,048	19.47
> 36 - <= 42	8,377,757.20	0.86	523	1.13
> 42 - <= 48	4,541,469.31	0.47	319	0.69
> 48 - <= 53	176,788.40	0.02	7	0.02
> 53	0.00	0.00	0	0.00
Total	975,099,750.83	100.00	46,462	100.00

WA Seasoning (in months): 12.72 Min (in months): 2.00 Max (in months): 49.00









**Monthly Investor Report** 

Reporting Date: Jan 11, 2024 Payment Date: Jan 22, 2024

Period No.: 10
Monthly Period: Dec

Monthly Period: Dec, 2023 Interest Period: Dec 20, 2023 to Jan 22, 2024

= 33 days

#### 19. Seasoning

Current Portfolio

Group (in months)	Aggregate Outstanding Principal Balance (in EUR)	Aggregate Outstanding Principal Balance (in % of total)	Number of Contracts	Number of Contracts (in % of total)
<= 6	0.00	0.00	0	0.00
> 6 - <= 12	67,389,247.75	9.41	2,657	6.74
> 12 - <= 24	435,842,496.86	60.89	21,344	54.18
> 24 - <= 36	145,294,338.89	20.30	10,068	25.56
> 36 - <= 42	46,095,303.13	6.44	3,616	9.18
> 42 - <= 48	16,022,395.23	2.24	1,260	3.20
> 48 - <= 53	3,045,023.73	0.43	267	0.68
> 53	2,127,933.86	0.30	181	0.46
Total	715,816,739.45	100.00	39,393	100.00

WA Seasoning (in months): 21.66
Min (in months): 12.00
Max (in months): 59.00









**Monthly Investor Report** 

Reporting Date: Jan 11, 2024 Payment Date: Jan 22, 2024

Period No.: 10

Monthly Period: Dec, 2023

Interest Period: Dec 20, 2023 to Jan 22, 2024

= 33 days

#### 20. Remaining Term

#### **Initial Portfolio**

Group (in months)	Aggregate Principal Balance (in EUR)	Aggregate Principal Balance (in % of total)	Number of Contracts	Number of Contracts (in % of total)
<= 6	22,572,461.26	2.31	2,167	4.66
> 6 - <= 12	40,950,552.59	4.20	3,197	6.88
> 12 - <= 24	145,844,895.71	14.96	9,908	21.32
> 24 - <= 36	311,372,277.62	31.93	14,640	31.51
> 36 - <= 42	106,334,178.58	10.90	4,519	9.73
> 42 - <= 48	112,695,862.35	11.56	4,194	9.03
> 48 - <= 53	106,031,501.62	10.87	3,633	7.82
> 53	129,298,021.10	13.26	4,204	9.05
Total	975,099,750.83	100.00	46,462	100.00

WA Remaining Term (in months): 35.63
Min (in months): 3.00
Max (in months): 59.00









### **Monthly Investor Report**

Reporting Date: Jan 11, 2024 Payment Date: Jan 22, 2024

Period No.: 10

Monthly Period: Dec, 2023 Interest Period: Dec 20, 2023 to Jan 22, 2024

= 33 days

### 20. Remaining Term

**Current Portfolio** 

Group (in months)	Aggregate Outstanding Principal Balance (in EUR)	Aggregate Outstanding Principal Balance (in % of total)	Number of Contracts	Number of Contracts (in % of total)
<= 6	37,623,501.55	5.26	5,758	14.62
> 6 - <= 12	57,421,815.92	8.02	4,684	11.89
> 12 - <= 24	238,564,702.49	33.33	13,204	33.52
> 24 - <= 36	175,439,836.15	24.51	8,019	20.36
> 36 - <= 42	77,705,948.39	10.86	3,091	7.85
> 42 - <= 48	129,053,193.96	18.03	4,636	11.77
> 48 - <= 53	7,740.99	0.00	1	0.00
> 53	0.00	0.00	0	0.00
Total	715,816,739.45	100.00	39,393	100.00

WA Remaining Term (in months): 27.83
Min (in months): 0.00
Max (in months): 49.00





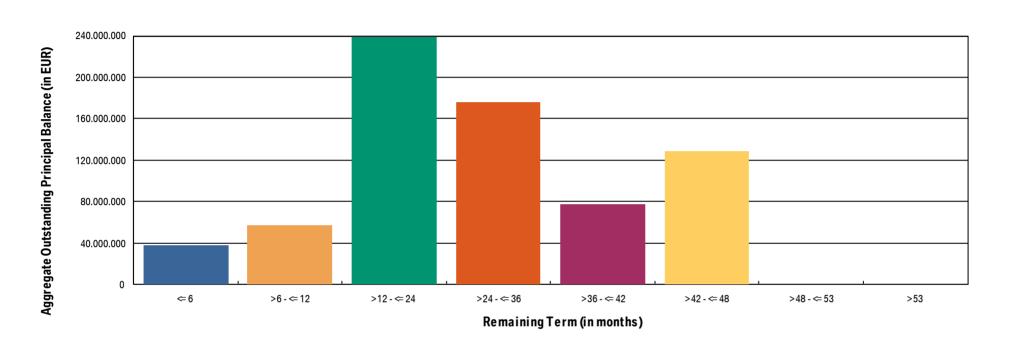




Reporting Date: Jan 11, 2024 Payment Date: Jan 22, 2024

Period No.: 10 Monthly Period: Dec, 2023

Interest Period: Dec 20, 2023 to Jan 22, 2024











**Monthly Investor Report** 

Reporting Date: Jan 11, 2024 Payment Date: Jan 22, 2024

Period No.: 10

Monthly Period: Dec, 2023 Interest Period: Dec 20, 20

eriod: Dec 20, 2023 to Jan 22, 2024 = 33 days

#### 21. Original Term

**Initial Portfolio** 

Group (in months)	Aggregate Principal Balance (in EUR)	Aggregate Principal Balance (in % of total)	Number of Contracts	Number of Contracts (in % of total)
<= 6	0.00	0.00	0	0.00
> 6 - <= 12	197,631.56	0.02	76	0.16
> 12 - <= 24	30,228,738.48	3.10	3,048	6.56
> 24 - <= 36	319,144,423.81	32.73	17,068	36.74
> 36 - <= 42	7,361,853.82	0.75	491	1.06
> 42 - <= 48	198,113,105.25	20.32	9,186	19.77
> 48 - <= 53	3,640,946.34	0.37	224	0.48
> 53	416,413,051.57	42.70	16,369	35.23
Total	975,099,750.83	100.00	46,462	100.00

WA Original Term (in months): 48.35
Min (in months): 7.00
Max (in months): 102.00









## **Monthly Investor Report**

Reporting Date: Jan 11, 2024 Payment Date: Jan 22, 2024

Period No.: 10

Monthly Period: Dec, 2023 Interest Period: Dec 20, 2023 to Jan 22, 2024

= 33 days

## 21. Original Term

Current Portfolio

Group (in months)	Aggregate Outstanding Principal Balance (in EUR)	Aggregate Outstanding Principal Balance (in % of total)	Number of Contracts	Number of Contracts (in % of total)
<= 6	0.00	0.00	0	0.00
> 6 - <= 12	0.00	0.00	14	0.04
> 12 - <= 24	14,111,575.30	1.97	2,056	5.22
> 24 - <= 36	208,554,275.26	29.14	13,407	34.03
> 36 - <= 42	4,853,014.18	0.68	405	1.03
> 42 - <= 48	152,396,834.19	21.29	8,287	21.04
> 48 - <= 53	2,761,798.73	0.39	203	0.52
> 53	333,139,241.79	46.54	15,021	38.13
Total	715,816,739.45	100.00	39,393	100.00

WA Original Term (in months): 49.54
Min (in months): 12.00
Max (in months): 102.00







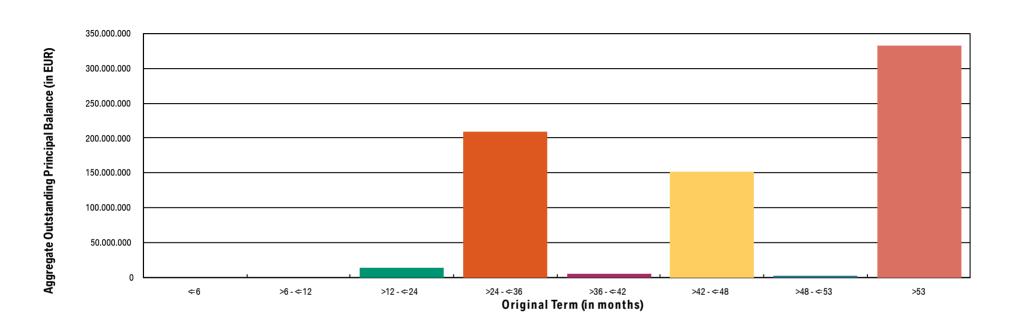


Reporting Date: Jan 11, 2024 Payment Date: Jan 22, 2024

Period No.: 10 Monthly Period: Dec, 2023

Interest Period: Dec 20, 2023 to Jan 22, 2024

= 33 days











**Monthly Investor Report** 

Reporting Date: Jan 11, 2024 Payment Date: Jan 22, 2024

Period No.: 10

Monthly Period: Dec, 2023 Interest Period: Dec 20, 2023 to Jan 22, 2024

= 33 days

## 22. Vehicle Class

Initial Portfolio

Group	Aggregate Principal Balance (in EUR)	Aggregate Principal Balance (in % of total)	Number of Contracts	Number of Contracts (in % of total)
BMW 1 Series	68,100,088.26	6.98	5,202	11.20
BMW 2 Series	80,131,283.87	8.22	4,147	8.93
BMW 3 Series	87,571,684.87	8.98	4,549	9.79
BMW 4 Series	61,001,528.73	6.26	2,142	4.61
BMW 5 Series	106,264,966.03	10.90	4,417	9.51
BMW 6 Series	7,861,291.27	0.81	287	0.62
BMW 7 Series	13,965,785.54	1.43	424	0.91
BMW 8 Series	12,692,023.29	1.30	174	0.37
BMW X1 Series	70,606,656.56	7.24	3,821	8.22
BMW X2 Series	21,808,922.51	2.24	951	2.05
BMW X3 Series	77,670,299.93	7.97	2,831	6.09
BMW X4 Series	27,731,815.34	2.84	901	1.94
BMW X5 Series	73,532,408.11	7.54	1,766	3.80
BMW X6 Series	26,148,002.73	2.68	571	1.23
BMW X7 Series	12,925,770.25	1.33	178	0.38
BMW Z Series	15,715,164.12	1.61	514	1.11
BMWi Series	7,834,612.91	0.80	320	0.69
MINI	122,586,846.39	12.57	7,672	16.51
Non BMW Group Models (incl. Motorcycles)	41,250,416.97	4.23	2,128	4.58
Other BMW Group (incl. Motorcycles)	39,700,183.15	4.07	3,467	7.46
Total	975,099,750.83	100.00	46,462	100.00









**Monthly Investor Report** 

Reporting Date: Jan 11, 2024 Payment Date: Jan 22, 2024

Period No.: 10

Monthly Period: Dec, 2023

Interest Period: Dec 20, 2023 to Jan 22, 2024 = 33 days

### 22. Vehicle Class

Group	Aggregate Outstanding Principal Balance (in EUR)	Aggregate Outstanding Principal Balance (in % of total)	Number of Contracts	Number of Contracts (in % of total)
BMW 1 Series	49,099,385.51	6.86	4,369	11.09
BMW 2 Series	58,056,941.24	8.11	3,545	9.00
BMW 3 Series	63,840,619.30	8.92	3,842	9.75
BMW 4 Series	44,707,822.55	6.25	1,792	4.55
BMW 5 Series	78,937,210.28	11.03	3,840	9.75
BMW 6 Series	5,834,138.10	0.82	249	0.63
BMW 7 Series	9,911,528.90	1.38	350	0.89
BMW 8 Series	8,975,136.55	1.25	149	0.38
BMW X1 Series	52,736,993.18	7.37	3,310	8.40
BMW X2 Series	16,540,488.18	2.31	856	2.17
BMW X3 Series	58,749,650.47	8.21	2,452	6.22
BMW X4 Series	20,320,722.11	2.84	762	1.93
BMW X5 Series	54,914,064.21	7.67	1,522	3.86
BMW X6 Series	19,048,630.84	2.66	474	1.20
BMW X7 Series	9,310,052.44	1.30	148	0.38
BMW Z Series	11,484,274.25	1.60	421	1.07
BMWi Series	5,646,215.40	0.79	277	0.70
MINI	90,879,873.83	12.70	6,534	16.59
Non BMW Group Models (incl. Motorcycles)	30,497,076.17	4.26	1,801	4.57
Other BMW Group (incl. Motorcycles)	26,325,915.94	3.68	2,700	6.85
Total	715,816,739.45	100.00	39,393	100.00









Reporting Date: Jan 11, 2024 Payment Date: Jan 22, 2024

Period No.: 10 Monthly Period: Dec, 2023

Interest Period: Dec 20, 2023 to Jan 22, 2024

= 33 days

## 23. Payment Type

Initial Portfolio:

Group	Aggregate Principal Balance (in EUR)	Aggregate Principal Balance (in % of total)	Number of Contracts	Number of Contracts (in % of total)
Direct debit	973,586,738.42	99.84	46,391	99.85
Self payment	1,513,012.41	0.16	71	0.15
Total	975,099,750.83	100.00	46,462	100.00

Group	Aggregate Outstanding Principal Balance (in EUR)	Aggregate Outstanding Principal Balance (in % of total)	Number of Contracts	Number of Contracts (in % of total)
Direct debit	712,347,402.90	99.52	39,212	99.54
Self payment	3,469,336.55	0.48	181	0.46
Total	715,816,739.45	100.00	39,393	100.00









## **Monthly Investor Report**

Reporting Date: Jan 11, 2024 Payment Date: Jan 22, 2024

Period No.: 10

Monthly Period: Dec, 2023 Interest Period: Dec 20, 2023 to Jan 22, 2024

= 33 days

## 24. Interest Rates

		Weighted Average Nominal Interest Rate (in %)
Aggregate Principal Balance (Initial)	975,099,750.83	3.82
Aggregate Outstanding Principal Balance	715,816,739.45	3.84









**Monthly Investor Report** 

Reporting Date: Jan 11, 2024 Payment Date: Jan 22, 2024

Period No.: 10

Monthly Period: Dec, 2023 Interest Period: Dec 20, 2023 to Jan 22, 2024

= 33 days

## 25. Credit Type

#### **Initial Portfolio**

Credit Type	Aggregate Principal Balance (in EUR)	Aggregate Principal Balance (in % of total)	Number of Contracts	Number of Contracts (in % of total)
Balloon	961,814,765.57	98.64	44,739	96.29
Equal Instalment Loan	13,284,985.26	1.36	1,723	3.71
Total	975,099,750.83	100.00	46,462	100.00

Credit Type	Aggregate Outstanding Principal Balance (in EUR)	Aggregate Outstanding Principal Balance (in % of total)	Number of Contracts	Number of Contracts (in % of total)
Balloon	708,143,778.86	98.93	38,031	96.54
Equal Instalment Loan	7,672,960.59	1.07	1,362	3.46
Total	715,816,739.45	100.00	39,393	100.00









**Monthly Investor Report** 

Reporting Date: Jan 11, 2024 Payment Date: Jan 22, 2024

Period No.: 10 Monthly Period: Dec, 2023

Interest Period: Dec 20, 2023 to Jan 22, 2024

= 33 days

### 26. Contracts per Customer

#### Initial Portfolio

Group	Aggregate Principal Balance (in EUR)	Aggregate Principal Balance (in % of total)	Number of Contracts	Number of Contracts (in % of total)
1	931,116,557.37	95.49	44,997	96.85
2 - 4	38,110,887.21	3.91	1,273	2.74
5 - 7	2,440,020.75	0.25	70	0.15
8 - 10	979,368.69	0.10	26	0.06
> 10	2,452,916.81	0.25	96	0.21
Total	975,099,750.83	100.00	46,462	100.00

Group	Aggregate Principal Balance (in EUR)	Aggregate Principal Balance (in % of total)	Number of Contracts	Number of Contracts (in % of total)
1	689,515,711.68	96.33	38,340	97.33
2 - 4	23,188,190.57	3.24	904	2.29
5 - 7	1,705,977.81	0.24	86	0.22
8 - 10	796,740.35	0.11	25	0.06
>10	610,119.04	0.09	38	0.10
Total	715,816,739.45	100.00	39,393	100.00









### 27. Amortisation

Initial Portfolio

Period	Principal Balance (in EUR)
	975,099,750.83
1	962,245,877.65
2	949,351,254.35
3	932,366,208.15
4	914,821,567.27
5	897,230,890.89
6	878,446,016.84
7	860,381,566.82
8	842,796,409.62
9	825,270,555.60
10	807,419,764.99
11	789,688,110.98
12	773,278,354.71
13	755,815,331.25
14	737,019,884.09
15	718,348,058.65
16	699,304,152.57
17	679,758,987.39
18	661,174,916.37
19	642,384,045.76
20	622,755,108.40
21	603,879,008.11
22	584,312,549.83
23	566,731,153.36
24	551,079,760.53
25	529,771,190.31
26	507,656,838.99
27	484,098,048.53
28	460,413,126.21
29	435,522,121.08
30	411,652,588.19

#### **Current Portfolio**

Period	Principal Balance in EUR	Reduction in EUR
	715,816,739.45	
1	698,512,698.02	17,304,041.43
2	684,449,588.76	14,063,109.26
3	669,331,296.10	15,118,292.66
4	652,924,012.54	16,407,283.56
5	636,632,188.87	16,291,823.67
6	620,172,696.64	16,459,492.23
7	603,226,571.20	16,946,125.44
8	586,962,722.02	16,263,849.18
9	570,905,473.98	16,057,248.04
10	553,724,024.84	17,181,449.14
11	537,073,643.95	16,650,380.89
12	519,962,379.33	17,111,264.62
13	504,487,659.98	15,474,719.35
14	490,748,015.09	13,739,644.89
15	471,975,359.47	18,772,655.62
16	452,769,173.79	19,206,185.68
17	432,063,158.94	20,706,014.85
18	411,128,278.59	20,934,880.35
19	389,158,114.02	21,970,164.57
20	368,118,178.46	21,039,935.56
21	346,786,839.80	21,331,338.66
22	324,196,825.35	22,590,014.45
23	299,792,779.04	24,404,046.31
24	272,454,367.89	27,338,411.15
25	262,024,571.16	10,429,796.73
26	253,064,107.48	8,960,463.68
27	243,165,141.98	9,898,965.50
28	231,137,304.87	12,027,837.11
29	218,711,789.67	12,425,515.20
30	205,611,378.11	13,100,411.56

Reporting Date:

Payment Date:

Monthly Period:

Interest Period:

Period No.:

Jan 11, 2024

Jan 22, 2024

Dec 20, 2023 to Jan 22, 2024

Dec, 2023

= 33 days

10









Reporting Date: Jan 11, 2024 Payment Date: Jan 22, 2024

Period No.: 10 Monthly Period: Dec, 2023

Interest Period: Dec 20, 2023 to Jan 22, 2024

= 33 days

### 27. Amortisation

Initial Portfolio

Period	Principal Balance (in EUR)
31	
32	387,872,300.86
	362,602,628.78
33	335,197,679.56
34	304,078,904.50
35	292,399,935.12
36	282,545,704.77
37	270,956,471.74
38	257,596,513.79
39	243,566,841.95
40	228,917,489.70
41	214,102,462.18
42	200,001,463.54
43	186,219,118.39
44	170,955,838.48
45	157,004,491.14
46	138,801,470.83
47	131,879,608.31
48	124,434,546.15
49	114,823,707.08
50	103,356,810.98
51	91,007,194.08
52	78,283,363.29
53	63,337,775.74
54	51,264,306.22
55	39,207,412.28
56	26,334,666.39
57	14,108,488.70
58	354.46
59	0.00

Period	Principal Balance in EUR	Reduction in EUR
31	192,295,275.62	13,316,102.49
32	179,658,831.99	12,636,443.63
33	167,065,213.40	12,593,618.59
34	153,466,171.38	13,599,042.02
35	140,800,109.63	12,666,061.75
36	124,335,387.65	16,464,721.98
37	118,135,341.64	6,200,046.01
38	111,404,175.52	6,731,166.12
39	102,918,940.19	8,485,235.33
40	92,618,923.85	10,300,016.34
41	81,545,128.63	11,073,795.22
42	70,383,627.75	11,161,500.88
43	56,789,843.33	13,593,784.42
44	45,749,888.26	11,039,955.07
45	34,868,434.89	10,881,453.37
46	23,320,848.74	11,547,586.15
47	12,278,047.21	11,042,801.53
48	173.86	12,277,873.35
49	0.00	173.86
50	0.00	0.00
51	0.00	0.00
52	0.00	0.00
53	0.00	0.00
54	0.00	0.00
55	0.00	0.00
56	0.00	0.00
57	0.00	0.00
58	0.00	0.00
59	0.00	0.00









**Monthly Investor Report** 

Reporting Date: Jan 11, 2024 Payment Date: Jan 22, 2024

Period No.: 10

Monthly Period: Dec, 2023 Interest Period:

Dec 20, 2023 to Jan 22, 2024

= 33 days

### 28. Priority of Payments

#### All values in EUR

Available Distribution Amount	+	37,629,062.52
Taxes	-	686.17
Trustee Payment	-	0.00
Senior Expenses	-	10,128.92
Swap Net Payment	-	0.00
Class A Interest	-	2,589,030.00
Cash Reserve	-	9,751,000.00
Principal Class A	-	25,278,217.43
Class B Interest	-	0.00
Principal Class B	-	0.00
Swap Termination Event	-	0.00
Subordinated Loan Interest	-	0.00
Subordinated Loan Principal	-	0.00
Seller	-	0.00









**Monthly Investor Report** 

Reporting Date: Jan 11, 2024 Payment Date: Jan 22, 2024

Period No.: 10 Monthly Period: Dec, 2023

Interest Period: Dec 20, 2023 to Jan 22, 2024

= 33 days

## 29. Transaction Costs

Cost Category (in EUR)	Class A	Class B	Subordinated Loan	Total
Senior Expenses				10,128.92
Interest accrued for the Period	2,589,030.00	206,525.00	52,370.18	2,847,925.18
Interest payments for the Period	2,589,030.00	0.00	0.00	2,589,030.00
Cumulative Interest Payments	25,494,210.00	0.00	0.00	25,494,210.00
Unpaid Interest for the Period	0.00	206,525.00	52,370.18	258,895.18
Cumulative Unpaid Interest	0.00	1,927,569.17	454,324.28	2,381,893.45









Reporting Date: Jan 11, 2024 Payment Date: Jan 22, 2024

Period No.: 10

Monthly Period: Dec, 2023

Interest Period: Dec 20, 2023 to Jan 22, 2024

= 33 days

## 30. Ratings

	Fitch	S&P	Moodys	DBRS
Notes - current ratings				
Class A	AAA	N/A	N/A	AAA
Class B	N/A	N/A	N/A	N/A

			Fitch	S&P	Moodys	DBRS	Trigger Breached
Transaction Parties -	current ratings						
	BMW AG	long term	N/A	Α	A2	N/A	no
		short term	N/A	A-1	P-1	N/A	no
Issuer Account Bank:	The Bank of New York Mellon	long term	AA	N/A	N/A	N/A	no
		short term	F1+	N/A	N/A	N/A	no
Swap Provider:	Skandinaviska Enskilda Banken AB	long term	AA-	N/A	N/A	А	no
		short term	F1+	N/A	N/A	N/A	no

			Fitch	S&P	Moodys	DBRS
Transaction Parties -	required ratings					
	BMW AG	long term	BBB	N/A	N/A	BBB low
		short term	F2	N/A	N/A	N/A
Issuer Account Bank:	The Bank of New York Mellon	long term	Α	N/A	N/A	А
		short term	F1	N/A	N/A	N/A
Swap Provider:	Skandinaviska Enskilda Banken AB	long term	Α	N/A	N/A	А
		short term	F1	N/A	N/A	N/A









## 31. Swap Counterparty Data

Swap Counterparty DataSwap counterparty providerSkandinaviska Enskilda Banken AB (publ)Swap termination eventNo

Swap Data	
Swap type	Fixed floating interest rate swap
Notional amount (in EUR)	661,606,953.83
Fixed rate (in %)	3.0700
Floating rate (Euribor in %)	3.8590
Net swap payments (in EUR) (- from SPV / + to SPV)	647,768.35

Reporting Date: Jan 11, 2024 Payment Date: Jan 22, 2024

Period No.: 10

Monthly Period: Dec, 2023

Interest Period: Dec 20, 2023 to Jan 22, 2024

= 33 days