









Monthly Investor Report

Reporting Date: July 11, 2023 Payment Date: July 20, 2023 4

Period No.:

Monthly Period: June, 2023

Interest Period: June 20, 2023 to July 20, 2023

= 30 days

Index

- 1. Contact Information
- 2. Reporting Contact Details
- 3. Counterparty History & Noteworthy Transaction Events
- 4. Overview Dates
- 5. Portfolio Information
- 6. Reserves
- 7. Performance Data
- 8. Defaulted Amount & Recovery Amount
- 9. Defaulted Amount & Recovery Amount Loan Level Data
- 10. Outstanding Note Balance
- 11. Original Principal Balance
- 12. Aggregate Principal Balance
- 13. Aggregate Outstanding Principal Balance
- 14. Down Payments
- 15. Borrower Concentration
- 16. Geographical Distribution
- 17. Car Type & Customer Group
- 18. Delinquencies
- 19. Seasoning
- 20. Remaining Term
- 21. Original Term
- 22. Vehicle Class
- 23. Payment Type
- 24. Interest Rates
- 25. Credit Type
- 26. Contracts per Customer
- 27. Amortisation
- 28. Priority of Payments
- 29. Transaction Costs
- 30. Ratings
- 31. Swap Counterparty Data









Monthly Investor Report

1. Contact Information

Transaction Parties

Issuer:

Bavarian Sky S.A.

Compartment German Auto Loans 12

287-289 route d'Arlon

L-1150 Luxembourg

Luxembourg

Attn.: The Directors

LU-BavarianSky@Intertrustgroup.com

+352 26 56 31 71

Corporate Administrator: Intertrust (Luxembourg) S.à r.l.

6, Rue Eugène Ruppert

L-2453 Luxembourg

Luxembourg

Attn.: BUO - Capital Markets

LU-BavarianSky@intertrustgroup.com

+352 26 44 91

Originator/Servicer: BMW Bank GmbH

Lilienthalallee 26 80939 Munich

ouasa Mui

Germany

Attn.: ABS Servicing Team abs.bmwgroup@bmw.de

Reporting Date: July 11, 2023 Payment Date: July 20, 2023

Period No.:

Monthly Period: June, 2023

Interest Period: June 20, 2023 to July 20, 2023

= 30 days

4









Monthly Investor Report

Reporting Date: July 11, 2023 Payment Date: July 20, 2023 4

Period No.:

Monthly Period: June, 2023

Interest Period: June 20, 2023 to July 20, 2023

= 30 days

1. Contact Information

Transaction Parties

Calculation Agent/Paying Agent

The Bank of New York Mellon

160 Queen Victoria Street

EC4V 4AL London **United Kingdom**

Attn.: BNYM Structured Finance Team 8

BNYM.Structured.Finance.Team.8@bnymellon.com

Trustee: BNY MELLON CORPORATE TRUSTEE SERVICES LIMITED

160 Queen Victoria Street

EC4V 4AL London **United Kingdom**

Attn.: BNYM Structured Finance Team 8

BNYM.Structured.Finance.Team.8@bnymellon.com

Issuer Account Bank: The Bank of New York Mellon

Friedrich-Ebert-Anlage 49, Messeturm

60327 Frankfurt am Main

Germany

Attn.: BNYM Structured Finance Team 8

BNYM.Structured.Finance.Team.8@bnymellon.com









Monthly Investor Report

1. Contact Information

Transaction Parties

Data Trustee: The Bank of New York Mellon

Friedrich-Ebert-Anlage 49, Messeturm

60327 Frankfurt am Main

Germany

Attn.: BNYM Structured Finance Team 8

BNYM.Structured.Finance.Team.8@bnymellon.com

Swap Counterparty: Skandinaviska Enskilda Banken AB

Kungsträdgardsgatan 8 SE-106 40 Stockholm

Sweden

TDLegal@seb.de

Rating Agencies: DBRS Ratings GmbH

Neue Mainzer Straße 75 60311 Frankfurt am Main

Germany

eu.abs.surveillance@dbrsmorningstar.com

FITCH RATINGS LTD

30 North Colonnade, Canary Wharf

E14 5GN London United Kingdom

ABSsurveillance@fitchratings.com

Reporting Date: July 11, 2023 Payment Date: July 20, 2023

Period No.:

Monthly Period: June, 2023

Interest Period: June 20, 2023 to July 20, 2023

= 30 days

4









Monthly Investor Report

2. Reporting Contact Details

Contact for Servicer Report (Portfolio related information in Investor Report)

Contact for Investor Reporting: BMW Bank GmbH

Lilienthalallee 26 80939 Munich Germany

Attn.: ABS Servicing Team abs.bmwgroup@bmw.de

Calculation Agent: The Bank of New York Mellon

160 Queen Victoria Street

EC4V 4AL London United Kingdom

BNYM.Structured.Finance.Team.8@bnymellon.com

Reporting Date: July 11, 2023 Payment Date: July 20, 2023

Period No.:

Monthly Period: June, 2023

Interest Period: June 20, 2023 to July 20, 2023

= 30 days

4









Monthly Investor Report

Reporting Date: July 11, 2023 Payment Date: July 20, 2023 4

Period No.:

Monthly Period: June, 2023

Interest Period: June 20, 2023 to July 20, 2023

= 30 days

3. Counterparty History & Notheworthy Transaction Events

Counterparty History (to be added if applicable)

None.

Noteworthy Transaction Events (to be added if applicable)

None.









Monthly Investor Report

July 11, 2023 Reporting Date: Payment Date: July 20, 2023 4

Period No.:

Monthly Period: June, 2023

Interest Period: June 20, 2023 to July 20, 2023

= 30 days

4. Overview Dates

Initial Cut-Off Date: 28/02/2023 **Issue Date: Legal Maturity Date:** 01/03/2023 20/03/2030 **Reporting Date** 11/07/2023 **Investor Reporting Date** 18/07/2023 16/06/2023 **Interest Determination Date Reporting Frequency:** monthly Monthly Period No. (since Issue Date): (since Issue Date) 4 **Payment Date:** 20/07/2023 **Next Payment Date** 21/08/2023 **Monthly Period:** 01/06/2023 until 30/06/2023









Monthly Investor Report

Reporting Date: July 11, 2023 Payment Date: July 20, 2023

Period No.: 4

Monthly Period: June, 2023

Interest Period: June 20, 2023 to July 20, 2023

= 30 days

5. Portfolio Information

current period prior period

		prior porior
Outstanding receivables (in EUR)	Aggregate outstanding principal balance	Aggregate outstanding principal balance
Beginning of period	899,892,927.53	925,697,832.96
Scheduled principal payments	16,418,879.35	15,790,745.40
Prepayment* principal	8,814,562.69	7,689,668.13
Prepayments* number of contracts	478	460
Repurchases* principal	3,399,424.64	2,324,456.05
Repurchases* number of contracts	139	108
Total principal collections	28,632,866.68	25,804,869.58
Total interest collections	2,856,720.49	2,930,016.15
Defaulted Amounts	94,448.12	35.85
Recoveries	91,360.61	0.00
Late Recoveries	0.00	0.00
End of Period	871,256,973.34	899,892,927.53

Current prepayment rate (annualised) in %	11.34	9.68
---	-------	------

^{*} Prepayments are defined as all contracts that are early settled by the borrower and repurchases are defined as all contracts that are repurchased due to modification of contract.









Monthly Investor Report

Reporting Date: July 11, 2023 Payment Date: July 20, 2023

Period No.:

Monthly Period: June, 2023

Interest Period: June 20, 2023 to July 20, 2023

= 30 days

4

6. Reserves

Cash Reserve	in EUR
Outstanding cash reserve beginning of period	9,751,000.00
Interest on cash reserve - previous period	0.00
Required cash reserve	9,751,000.00
Outstanding cash reserve end of period	9,751,000.00
Reserves	in EUR
Outstanding Commingling Reserve end of period	0.00
Outstanding Servicing Reserve end of period	0.00

Triggers*						
		Required Rating BMW AG				
Reserves		Fitch	S&P	Moody's	DBRS	Trigger Breach
Commingling/Servicing Reserve	Long Term Short Term	BBB F2	N/A N/A	N/A N/A	BBB low N/A	no no

Current Rating BMW AG					
	Fitch	S&P	Moody's	DBRS	
Long Term	N/A	А	A2	N/A	
Short Term	N/A	A-1	P-1	N/A	

^{*} Breach of this trigger in conjunction with any other event as set out in the Servicing Agreement and/or the Receivables Purchase Agreement will oblige BMW Bank GmbH to post additional cash collateral or change the sweep frequency (from the collections account to the issuer account) from monthly to daily.

The Reserves will be adjusted on a monthly basis and shall be deposited in the Issuer Account and exclusively reserved to cover risks.









Monthly Investor Report

Reporting Date: July 11, 2023 Payment Date: July 20, 2023 4

Period No.:

Monthly Period: June, 2023

Interest Period: June 20, 2023 to July 20, 2023

= 30 days

7. Performance Data

Aggregate outstanding notes balance

Beginning of period (in EUR) 898,516,452.88 End of period (in FLIR) 860 380 652 20

Ratios		
31- 60 days past due	(in EUR)	(in %
31- 60 days past due period before previous period	289,216.43	0.0
31- 60 days past due previous period	321,221.32	0.0
31 - 60 days past due current period	620,140.53	0.0
61- 90 days past due	(in EUR)	(in %
61- 90 days past due period before previous period	0.00	0.0
61- 90 days past due previous period	267,008.55	0.0
51- 90 days past due current period	104,152.31	0.0

Cumulative Net Loss Ratio	Current ratio	
Cumulative Net Loss Ratio (in %)	0.00	

Performance data		
Number of contracts being 31 - 60 days delinquent	27	
Number of contracts being 61 - 90 days delinquent	4	
Balance of contracts being 31 - 60 days delinquent (in EUR)	620,140.53	
Balance of contracts being 61 - 90 days delinquent (in EUR)	104,152.31	
Defaulted amounts (in EUR)	94,448.12	
Cumulative defaulted amounts (in EUR)	94,504.94	
Recoveries (in EUR)	91,360.61	
Cumulative recoveries (in EUR)	91,360.61	









Monthly Investor Report

Reporting Date: July 11, 2023 Payment Date: July 20, 2023

Period No.: 4

Monthly Period: June, 2023

Interest Period: June 20, 2023 to July 20, 2023

= 30 days

8. Defaulted Amount & Recovery Amount

(as at end of Monthly Period)

Collection Period	No. of Defaulted Agreements in Collection Period	Defaulted Amount in Collection Period (in EUR)	Cumulative Defaulted Amount since Initial Cut-Off Date (in EUR)	Cumulative Amount of Purchased Receivables (in EUR)	Cumulative Gross Loss Ratio (in %)	Recovery Amount in Collection Period (in EUR)	Cumulative Recoveries since Initial Cut-Off Date (in EUR)	Cumulative Net Losses (in EUR)	Cumulative Net Loss Ratio (in %)
Feb - 23	0	n/a	n/a	975,099,750.83	n/a	n/a	n/a	n/a	n/a
Mar - 23	5	13.12	13.12	975,099,750.83	0.00	0.00	0.00	13.12	0.00
Apr - 23	2	7.85	20.97	975,099,750.83	0.00	0.00	0.00	20.97	0.00
May - 23	9	35.85	56.82	975,099,750.83	0.00	0.00	0.00	56.82	0.00
June - 23	18	94,448.12	94,504.94	975,099,750.83	0.01	91,360.61	91,360.61	3,144.33	0.00

9. Defaulted Amount & Recovery Amount - Loan Level Data

Applicable only if loans have defaulted. Does not include defaulted amounts less than 10.00 EUR.

	Month / Year of Default	Month / Year of Loan Origination	Initial Principal Balance (in EUR)	Principal Balance of Loan at Default (in EUR)	Recovery Total (in EUR)	Principal Balance End of Period (in EUR)	Object Type (new / used)	Vehicle Series	Customer Type (private / commercial)	Out of Deal (Month / Year)
1	June - 23	Nov - 21	11.993.34	11.759.50	11.512.61	246.89	Used	MINI	Commercial	
2	June - 23	June - 22	82.601.15	82.601.15	79.848.00	2.753.15	New	X7 Series	Private	









Monthly Investor Report

Reporting Date: July 11, 2023 Payment Date: July 20, 2023

Period No.:

Monthly Period: June, 2023

Interest Period: June 20, 2023 to July 20, 2023

4

= 30 days

10. Outstanding Note Balance

1. Note Balance	All Notes	Class A	Class B	
Initial Note Information				
ISIN code		XS2583638924	XS2583641803	
Currency		EUR	EUR	
Legal final maturity		Mar 2030	Mar 2030	
Rating (Fitch Moody's S&P DBRS)		AAA I N/A I N/A I AAA	N/A I	
Initial notes aggregate principal outstanding balance in EUR	975,100,000.00	900,000,000.00	75,100,000.00	
Nominal amount per note in EUR		100,000.00	100,000.00	
Initial number of notes per class in EUR		9,000	751	
Current Note Information				
Notes aggregate principal outstanding balance in EUR - BoP	898,516,452.88	823,416,452.88	75,100,000.00	
Available distribution amount in EUR	41,461,479.72			
Redemption per class in EUR		29,126,800.59	0,00	
Redemption per note in EUR		3,236.31	0.00	
Notes aggregate principal outstanding balance in EUR - EoP	869,389,652.29	794,289,652.29	75,100,000.00	
Current pool factor		0.88	1.00	

2. Payments to Investor per Note	Class A	Class B	
Interest Type	Floating Rate	Fixed Rate	
Reference Rate	1M_EURIBOR	NONE	
Actual Interest Rate	3.355%	NONE	
Spread	0.41%	0.00%	
Coupon	3.765%	3.00%	
Day count fraction	Actual/360	Actual/360	
Interest days	30 days	30 days	
Principal outstanding per note in EUR - BoP	91,490.72	100,000.00	
Principal repayment per note in EUR	3,236.31	0.00	
Principal outstanding per note in EUR - EoP	88,254.41	100,000.00	
Interest payment per Note in EUR	287.05	0.00	









Reporting Date: July 11, 2023 Payment Date: July 20, 2023 4

Period No.:

Monthly Period: June, 2023

Interest Period: June 20, 2023 to July 20, 2023

= 30 days

10. Outstanding Note Balance

3. Credit Enhancement	Initial Period (in EUR)	Initial CE (in %)	Current Period (in EUR)	Current CE (in %)
Class A	900,000,000.00	8.70	794,289,652.29	9.95
Class B	75,100,000.00	1.00	75,100,000.00	1.33
Cash Reserve (+ Overcollateralisation)	9,751,000.00	0.00	11,618,321.05	0.00

BMW Bank GmbH complies with the retention requirement of a material net economic interest in accordance with article 6 of the Securitisation Regulation. A minimum of 5.0% of the net economic interest will be retained on an ongoing basis in form of retention of the Class B Notes and Subordinated Loan.

4. Clean-Up Call Option

If the aggregate outstanding principal balance has been reduced to less than 10% of the aggregate outstanding principal balance at the Issue Date, the seller will have the option under the receivables purchase Agreement to acquire all outstanding purchased receivables.

Aggregate outstanding principal balance at end of period (in EUR) 871,256,973.34

Clean-Up option exercisable No









Monthly Investor Report

Reporting Date: July 11, 2023 Payment Date: July 20, 2023

Period No.:

Monthly Period: June, 2023

Interest Period: June 20, 2023 to July 20, 2023

4

= 30 days

11. Original Principal Balance

Initial Portfolio as of origination of contract

Group (in EUR) (by Original Principal Balance)	Original Principal Balance (in EUR)	Original Principal Balance (in % of total)	Number of Contracts	Number of Contracts (in % of total)
0.00 - 5,000.00	4,057,467.85	0.35	1,046	2.25
5.000,01 - 10.000,00	41,427,270.99	3.57	5,232	11.26
10.000,01 - 15.000,00	96,894,714.46	8.35	7,632	16.43
15.000,01 - 20.000,00	141,894,848.63	12.23	8,069	17.37
20.000,01 - 25.000,00	151,504,081.84	13.06	6,729	14.48
25.000,01 - 30.000,00	146,382,896.39	12.62	5,320	11.45
30.000,01 - 35.000,00	121,428,875.69	10.47	3,741	8.05
35.000,01 - 40.000,00	96,434,505.70	8.31	2,572	5.54
40.000,01 - 45.000,00	68,996,720.65	5.95	1,627	3.50
45.000,01 - 50.000,00	51,270,084.34	4.42	1,078	2.32
50.000,01 - 55.000,00	40,966,077.34	3.53	779	1.68
55.000,01 - 60.000,00	30,783,497.43	2.65	534	1.15
> 60.000,00	167,996,580.68	14.48	2,103	4.53
Total	1,160,037,621.99	100.00	46,462	100.00

Average: 24,967.45 Min: 1,500.00 Max: 281,722.25









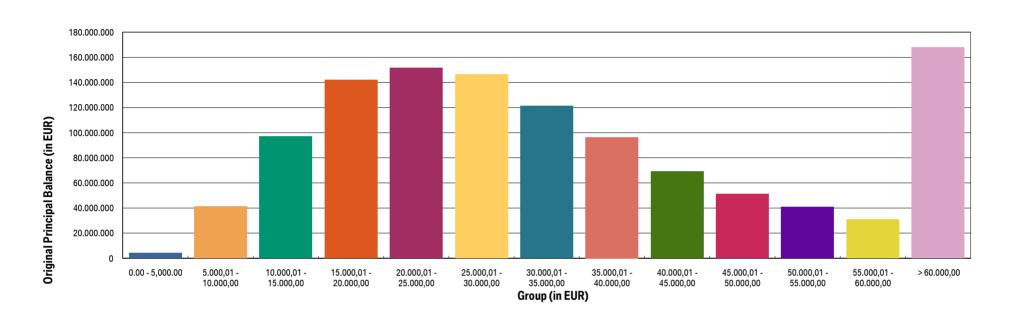
Reporting Date: July 11, 2023 Payment Date: July 20, 2023 4

Period No.:

Monthly Period: June, 2023

Interest Period: June 20, 2023 to July 20, 2023

= 30 days











Monthly Investor Report

Reporting Date: July 11, 2023 Payment Date: July 20, 2023

Period No.:

Monthly Period: June, 2023

Interest Period: June 20, 2023 to July 20, 2023

= 30 days

4

12. Aggregate Principal Balance

Initial Portfolio

Group (in EUR)	Aggregate Principal Balance (in EUR)	Aggregate Principal Balance (in % of total)	Number of Contracts	Number of Contracts (in % of total)
0.00 - 5,000.00	11,883,394.44	1.22	3,640	7.83
5.000,01 - 10.000,00	57,728,672.28	5.92	7,622	16.40
10.000,01 - 15.000,00	104,129,323.70	10.68	8,341	17.95
15.000,01 - 20.000,00	130,488,059.45	13.38	7,481	16.10
20.000,01 - 25.000,00	130,747,732.34	13.41	5,846	12.58
25.000,01 - 30.000,00	119,021,975.96	12.21	4,346	9.35
30.000,01 - 35.000,00	94,659,599.76	9.71	2,928	6.30
35.000,01 - 40.000,00	67,761,452.99	6.95	1,815	3.91
40.000,01 - 45.000,00	47,460,103.18	4.87	1,120	2.41
45.000,01 - 50.000,00	37,646,995.65	3.86	796	1.71
50.000,01 - 55.000,00	30,073,008.88	3.08	574	1.24
55.000,01 - 60.000,00	24,469,853.11	2.51	427	0.92
> 60.000,00	119,029,579.09	12.21	1,526	3.28
Total	975,099,750.83	100.00	46,462	100.00

 Average:
 20,987.04

 Min:
 181.31

 Max:
 250,749.09









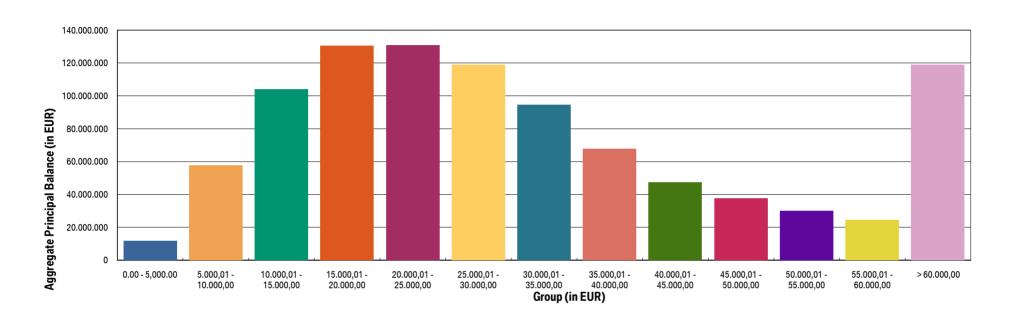
Reporting Date: July 11, 2023 Payment Date: July 20, 2023 4

Period No.:

Monthly Period: June, 2023

Interest Period: June 20, 2023 to July 20, 2023

= 30 days











Monthly Investor Report

Reporting Date: July 11, 2023 Payment Date: July 20, 2023 4

Period No.:

Monthly Period: June, 2023

Interest Period: June 20, 2023 to July 20, 2023

= 30 days

13. Aggregate Outstanding Principal Balance

Current Portfolio

Group (in EUR)	Aggregate Outstanding Principal Balance (in EUR)	Aggregate Outstanding Principal Balance (in % of total)	Number of Contracts	Number of Contracts (in % of total)
0.00 - 5,000.00	12,590,108.57	1.45	6,067	13.41
5.000,01 - 10.000,00	55,148,896.01	6.33	7,267	16.06
10.000,01 - 15.000,00	97,481,012.66	11.19	7,810	17.26
15.000,01 - 20.000,00	122,088,390.38	14.01	7,002	15.48
20.000,01 - 25.000,00	119,062,780.17	13.67	5,323	11.76
25.000,01 - 30.000,00	106,757,157.45	12.25	3,903	8.63
30.000,01 - 35.000,00	82,358,539.90	9.45	2,553	5.64
35.000,01 - 40.000,00	56,367,860.93	6.47	1,511	3.34
40.000,01 - 45.000,00	42,414,091.88	4.87	1,002	2.21
45.000,01 - 50.000,00	31,565,693.39	3.62	666	1.47
50.000,01 - 55.000,00	26,561,590.22	3.05	507	1.12
55.000,01 - 60.000,00	20,703,600.33	2.38	360	0.80
> 60.000,00	98,157,251.45	11.27	1,275	2.82
Total	871,256,973.34	100.00	45,246	100.00

WA: 19,256.00 Min: 0.00 Max: 244,285.01









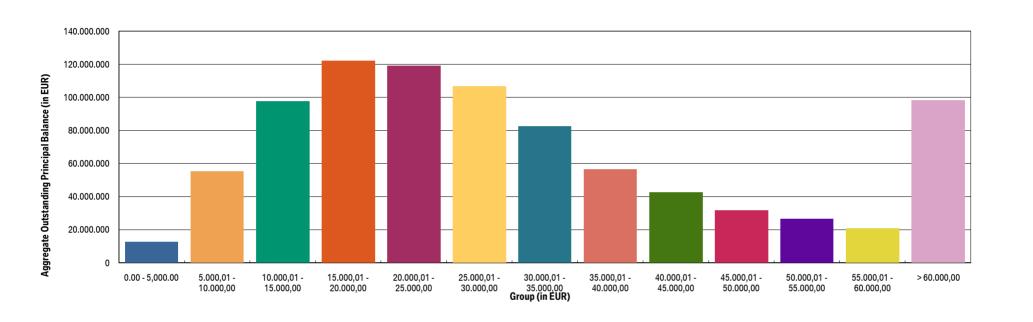
Reporting Date: July 11, 2023 Payment Date: July 20, 2023 4

Period No.:

Monthly Period: June, 2023

Interest Period: June 20, 2023 to July 20, 2023

= 30 days











Monthly Investor Report

Reporting Date: July 11, 2023 Payment Date: July 20, 2023

Period No.:

Monthly Period: June, 2023

Interest Period: June 20, 2023 to July 20, 2023

4

= 30 days

14. Down Payments

Current Portfolio

Current Portfolio				
Group (in EUR)	Aggregate Principal Balance (in EUR)	Aggregate Principal Balance (in % of total)	Number of Contracts	Number of Contracts (in % of total)
No Down Payment	228,901,979.07	26.27	13,678	30.23
<=1000	9,455,546.46		703	1.55
1.000,01 - 2.000,00	26,877,995.32	3.08	1,841	4.07
2.000,01 - 3.000,00	39,197,782.91	4.50	2,534	5.60
3.000,01 - 4.000,00	35,955,619.42	4.13	2,295	5.07
4.000,01 - 5.000,00	74,383,188.47	8.54	4,153	9.18
5.000,01 - 6.000,00	36,572,849.90	4.20	2,039	4.51
6.000,01 - 7.000,00	34,247,131.25	3.93	1,813	4.01
7.000,01 - 8.000,00	37,569,520.42	4.31	1,967	4.35
8.000,01 - 9.000,00	19,576,804.35	2.25	961	2.12
9.000,01 - 10.000,00	75,880,132.55	8.71	3,575	7.90
10.000,01 - 11.000,00	12,903,137.80	1.48	623	1.38
11.000,01 - 12.000,00	18,831,900.96	2.16	923	2.04
12.000,01 - 13.000,00	15,971,290.85	1.83	701	1.55
13.000,01 - 14.000,00	12,948,261.69	1.49	528	1.17
14.000,01 - 15.000,00	41,690,661.03	4.79	1,746	3.86
> 15.000,00	150,293,170.89	17.25	5,166	11.42
Total	871,256,973.34	100.00	45,246	100.00

Minimum Down Payment:1.00Maximum Down Payment:165,000.00Average Down Payment:6,864.50Average Down Payment (customers9,838.80

that made a Down Payment)









Monthly Investor Report

Reporting Date: July 11, 2023 Payment Date: July 20, 2023

Period No.:

Monthly Period: June, 2023

Interest Period: June 20, 2023 to July 20, 2023

4

= 30 days

15. Borrower Concentration

Current Portfolio

Borrower (Top 20)	Aggregate Outstanding Principal Balance (in EUR)	Aggregate Outstanding Principal Balance (in % of total)	Number of Contracts	Number of Contracts (in % of total)
1	460,689.15	0.05	9	0.02
2	448,220.11	0.05	6	0.01
3	433,997.18	0.05	32	0.07
4	431,412.43	0.05	15	0.03
5	402,885.91	0.05	14	0.03
6	398,351.49	0.05	6	0.01
7	382,564.14	0.04	15	0.03
8	354,728.95	0.04	6	0.01
9	324,407.91	0.04	11	0.02
10	295,119.08	0.03	3	0.01
11	244,285.01	0.03	1	0.00
12	241,506.87	0.03	7	0.02
13	221,006.20	0.03	9	0.02
14	215,114.81	0.02	2	0.00
15	211,066.05	0.02	8	0.02
16	208,674.97	0.02	1	0.00
17	206,385.79	0.02	1	0.00
18	204,929.34	0.02	2	0.00
19	199,896.81	0.02	1	0.00
20	199,341.37	0.02	2	0.00
Total	6,084,583.57	0.70	151	0.33

Total Portfolio Balance	871,256,973.34









Monthly Investor Report

Reporting Date: July 11, 2023 Payment Date: July 20, 2023 4

Period No.:

Monthly Period: June, 2023

Interest Period: June 20, 2023 to July 20, 2023

= 30 days

16. Geographical Distribution

Initial Portfolio

Post code area	Aggregate Principal Balance (in EUR)	Aggregate Principal Balance (in % of total)	Number of Contracts	Number of contracts (in % of total)
post code area 0	48,094,087.35	4.93	2,372	5.11
post code area 1	57,890,982.37	5.94	2,533	
post code area 2	97,467,123.25	10.00	4,527	9.74
post code area 3	90,665,266.82	9.30	4,395	9.46
post code area 4	119,261,658.14	12.23	5,665	12.19
post code area 5	113,564,845.90	11.65	5,455	11.74
post code area 6	125,189,597.67	12.84	5,920	12.74
post code area 7	112,901,332.90	11.58	5,675	12.21
post code area 8	130,803,678.15	13.41	6,031	12.98
post code area 9	79,261,178.28	8.13	3,889	8.37
Total	975,099,750.83	100.00	46,462	100.00









Reporting Date: July 11, 2023 Payment Date: July 20, 2023 4

Period No.:

Monthly Period: June, 2023

Interest Period: June 20, 2023 to July 20, 2023

= 30 days

16. Geographical Distribution

Current Portfolio

Post code area	Aggregate Outstanding Principal Balance (in EUR)	Aggregate Outstanding Principal Balance (in % of total)	Number of Contracts	Number of Contracts (in % of total)
post code area 0	43,210,640.46	4.96	2,329	5.15
post code area 1	52,201,377.92	5.99	2,471	5.46
post code area 2	87,754,717.16	10.07	4,413	9.75
post code area 3	80,690,290.81	9.26	4,289	9.48
post code area 4	106,003,210.93	12.17	5,512	12.18
post code area 5	101,543,655.02	11.65	5,312	11.74
post code area 6	112,448,241.46	12.91	5,775	12.76
post code area 7	100,535,876.63	11.54	5,512	12.18
post code area 8	115,946,992.63	13.31	5,842	12.91
post code area 9	70,899,106.09	8.14	3,787	8.37
post code area Others	22,864.23	0.00	4	0.01
Total	871,256,973.34	100.00	45,246	100.00









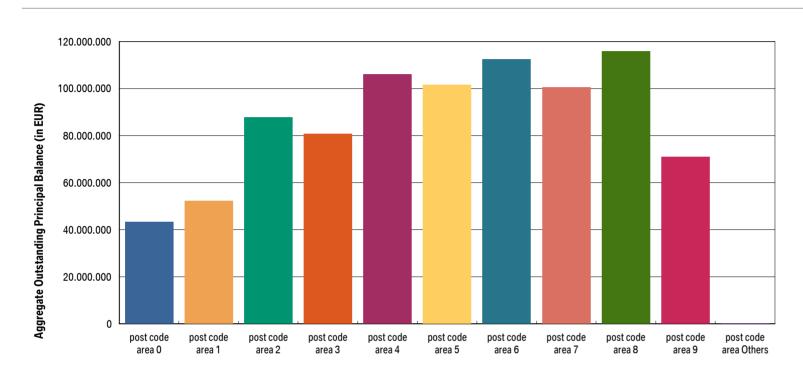
Reporting Date: July 11, 2023 Payment Date: July 20, 2023 4

Period No.:

Monthly Period: June, 2023

Interest Period: June 20, 2023 to July 20, 2023

= 30 days













Monthly Investor Report

Reporting Date: July 11, 2023 Payment Date: July 20, 2023 4

Period No.:

June, 2023 Monthly Period:

Interest Period: June 20, 2023 to July 20, 2023

= 30 days

17. Car Type & Customer Group

Initial Portfolio

Car Type	Aggregate Principal Balance (in EUR)	Aggregate Principal Balance (in % of total)	Number of Contracts	Number of Contracts (in % of total)
New	390,039,862.21	40.00	12,782	27.51
Used	585,059,888.62	60.00	33,680	72.49
Total	975,099,750.83	100.00	46,462	100.00

Customer Group	Aggregate Principal Balance (in EUR)	Aggregate Principal Balance (in % of total)	Number of Contracts	Number of Contracts (in % of total)
Commercial	292,529,904.57	30.00	9,300	20.02
Private Individual	682,569,846.26	70.00	37,162	79.98
Total	975,099,750.83	100.00	46,462	100.00









Reporting Date: July 11, 2023 Payment Date: July 20, 2023 4

Period No.:

June, 2023 Monthly Period:

Interest Period: June 20, 2023 to July 20, 2023

= 30 days

17. Car Type & Customer Group

Current Portfolio

Car Type	Aggregate Outstanding Principal Balance (in EUR)	Aggregate Outstanding Principal Balance (in % of total)	Number of Contracts	Number of Contracts (in % of total)
New	351,285,324.59	40.32	12,435	27.48
Used	519,971,648.75	59.68	32,811	72.52
Total	871,256,973.34	100.00	45,246	100.00

Customer Group	Aggregate Outstanding Principal Balance (in EUR)	Aggregate Outstanding Principal Balance (in % of total)	Number of Contracts	Number of Contracts (in % of total)
Commercial	261,203,302.00	29.98	9,044	19.99
Private Individual	610,053,671.34	70.02	36,202	80.01
Total	871,256,973.34	100.00	45,246	100.00









Monthly Investor Report

Reporting Date: July 11, 2023 Payment Date: July 20, 2023 4

Period No.:

Monthly Period: June, 2023

Interest Period: June 20, 2023 to July 20, 2023

= 30 days

18. Delinquencies

Initial Portfolio

Days past due	Aggregate Principal Balance (in EUR)	Aggregate Principal Balance (in % of total)	Number of Contracts	Number of Contracts (in % of total)
1 - 30	0.00	0.00	0	0.00
31 - 60	0.00	0.00	0	0.00
61 - 90	0.00	0.00	0	0.00
91 - 120	0.00	0.00	0	0.00
> 120	0.00	0.00	0	0.00
Total	0.00	0.00	0	0.00

Current Portfolio

Days past due	Aggregate Outstanding Principal Balance (in EUR)	Aggregate Outstanding Principal Balance (in % of total)	Number of Contracts	Number of Contracts (in % of total)
1 - 30	8,159,138.88	0.94	328	0.72
31 - 60	620,140.53	0.07	27	0.06
61 - 90	104,152.31	0.01	4	0.01
91 - 120	151,156.90	0.02	4	0.01
> 120	0.00	0.00	0	0.00
Total	9,034,588.62	1.04	363	0.80









Monthly Investor Report

Reporting Date: July 11, 2023 Payment Date: July 20, 2023 4

Period No.:

Monthly Period: June, 2023

Interest Period: June 20, 2023 to July 20, 2023

= 30 days

18a. Delinquencies Analysis

Monthly Period	Performing (in EUR)	31-60 days past due (in EUR)	61-90 days past due (in EUR)	91-120 days past due (in EUR)	>120 days past due (in EUR)
Mar - 23	949,796,023.32	0.00	0.00	0.00	0.00
Apr - 23	925,408,616.53	289,216.43	0.00	0.00	0.00
May - 23	899,304,697.66	321,221.32	267,008.55	0.00	0.00
June - 23	870,381,523.60	620,140.53	104,152.31	151,156.90	0.00









Reporting Date: July 11, 2023 Payment Date: July 20, 2023 4

Period No.:

Monthly Period: June, 2023

Interest Period: June 20, 2023 to July 20, 2023

= 30 days

19. Seasoning

Initial Portfolio

Group (in months)	Aggregate Principal Balance (in EUR)	Aggregate Principal Balance (in % of total)	Number of Contracts	Number of Contracts (in % of total)
<= 6	327,236,611.03	33.56	12,363	26.61
> 6 - <= 12	267,785,538.58	27.46	11,671	25.12
> 12 - <= 24	220,610,073.41	22.62	12,531	26.97
> 24 - <= 36	146,371,512.90	15.01	9,048	19.47
> 36 - <= 42	8,377,757.20	0.86	523	1.13
> 42 - <= 48	4,541,469.31	0.47	319	0.69
> 48 - <= 53	176,788.40	0.02	7	0.02
> 53	0.00	0.00	0	0.00
Total	975,099,750.83	100.00	46,462	100.00

WA Seasoning (in months): 12.72 Min (in months): 2.00 Max (in months): 49.00









Monthly Investor Report

Reporting Date: July 11, 2023 Payment Date: July 20, 2023 4

Period No.:

Monthly Period: June, 2023

Interest Period: June 20, 2023 to July 20, 2023

= 30 days

19. Seasoning

Current Portfolio

Group (in months)	Aggregate Outstanding Principal Balance (in EUR)	Aggregate Outstanding Principal Balance (in % of total)	Number of Contracts	Number of Contracts (in % of total)
<= 6	78,507,757.29	9.01	2,827	6.25
> 6 - <= 12	325,484,036.03	37.36	13,845	30.60
> 12 - <= 24	286,446,745.73	32.88	15,844	35.02
> 24 - <= 36	152,398,910.36	17.49	10,413	23.01
> 36 - <= 42	20,316,844.72	2.33	1,697	3.75
> 42 - <= 48	6,042,126.08	0.69	443	0.98
> 48 - <= 53	2,060,553.13	0.24	177	0.39
> 53	0.00	0.00	0	0.00
Total	871,256,973.34	100.00	45,246	100.00

WA Seasoning (in months): 16.40 Min (in months): 6.00 Max (in months): 53.00









Monthly Investor Report

Reporting Date: July 11, 2023 Payment Date: July 20, 2023

Period No.:

Monthly Period: June, 2023

Interest Period: June 20, 2023 to July 20, 2023

4

= 30 days

20. Remaining Term

Initial Portfolio

Group (in months)	Aggregate Principal Balance (in EUR)	Aggregate Principal Balance (in % of total)	Number of Contracts	Number of Contracts (in % of total)
<= 6	22,572,461.26	2.31	2,167	4.66
> 6 - <= 12	40,950,552.59	4.20	3,197	6.88
> 12 - <= 24	145,844,895.71	14.96	9,908	21.32
> 24 - <= 36	311,372,277.62	31.93	14,640	31.51
> 36 - <= 42	106,334,178.58	10.90	4,519	9.73
> 42 - <= 48	112,695,862.35	11.56	4,194	9.03
> 48 - <= 53	106,031,501.62	10.87	3,633	7.82
> 53	129,298,021.10	13.26	4,204	9.05
Total	975,099,750.83	100.00	46,462	100.00

WA Remaining Term (in months): 35.63
Min (in months): 3.00
Max (in months): 59.00









Monthly Investor Report

Reporting Date: July 11, 2023 Payment Date: July 20, 2023

Period No.:

Monthly Period: June, 2023

Interest Period: June 20, 2023 to July 20, 2023

4

= 30 days

20. Remaining Term

Current Portfolio

Group (in months)	Aggregate Outstanding Principal Balance (in EUR)	Aggregate Outstanding Principal Balance (in % of total)	Number of Contracts	Number of Contracts (in % of total)
<= 6	34,060,098.06	3.91	5,230	11.56
> 6 - <= 12	46,369,389.89	5.32	3,828	8.46
> 12 - <= 24	174,149,644.85	19.99	10,909	24.11
> 24 - <= 36	258,396,208.81	29.66	12,162	26.88
> 36 - <= 42	123,058,464.89	14.12	4,885	10.80
> 42 - <= 48	89,666,727.27	10.29	3,312	7.32
> 48 - <= 53	117,309,608.01	13.46	4,020	8.88
> 53	28,246,831.56	3.24	900	1.99
Total	871,256,973.34	100.00	45,246	100.00

WA Remaining Term (in months): 32.29
Min (in months): 0.00
Max (in months): 55.00









Monthly Investor Report

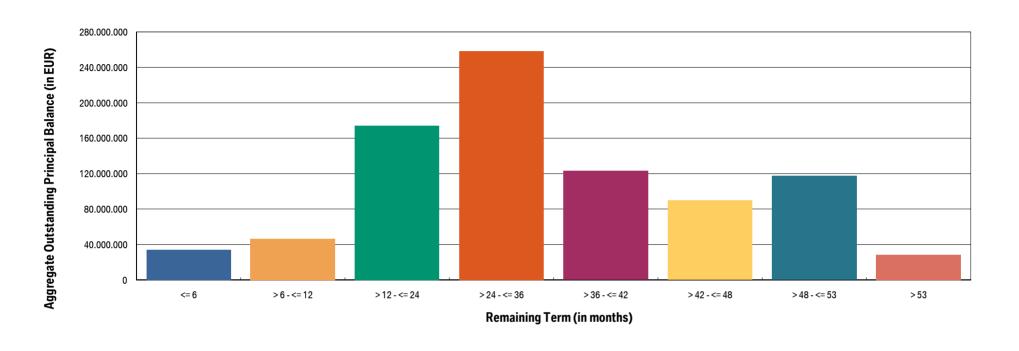
Reporting Date: July 11, 2023 Payment Date: July 20, 2023 4

Period No.:

Monthly Period: June, 2023

Interest Period: June 20, 2023 to July 20, 2023

= 30 days











Monthly Investor Report

Reporting Date: July 11, 2023 Payment Date: July 20, 2023

Period No.:

Monthly Period: June, 2023

Interest Period: June 20, 2023 to July 20, 2023

4

= 30 days

21. Original Term

Initial Portfolio

Group (in months)	Aggregate Principal Balance (in EUR)	Aggregate Principal Balance (in % of total)	Number of Contracts	Number of Contracts (in % of total)
<= 6	0.00	0.00	0	0.00
> 6 - <= 12	197,631.56	0.02	76	0.16
> 12 - <= 24	30,228,738.48	3.10	3,048	6.56
> 24 - <= 36	319,144,423.81	32.73	17,068	36.74
> 36 - <= 42	7,361,853.82	0.75	491	1.06
> 42 - <= 48	198,113,105.25	20.32	9,186	19.77
> 48 - <= 53	3,640,946.34	0.37	224	0.48
> 53	416,413,051.57	42.70	16,369	35.23
Total	975,099,750.83	100.00	46,462	100.00

WA Original Term (in months): 48.35
Min (in months): 7.00
Max (in months): 102.00









Monthly Investor Report

Reporting Date: July 11, 2023 Payment Date: July 20, 2023 4

Period No.:

Monthly Period: June, 2023

Interest Period: June 20, 2023 to July 20, 2023

= 30 days

21. Original Term

Current Portfolio

Group (in months)	Aggregate Outstanding Principal Balance (in EUR)	Aggregate Outstanding Principal Balance (in % of total)	Number of Contracts	Number of Contracts (in % of total)
<= 6	0.00	0.00	0	0.00
> 6 - <= 12	73,158.85	0.01	75	0.17
> 12 - <= 24	23,487,160.16	2.70	2,921	6.46
> 24 - <= 36	277,056,563.04	31.80	16,585	36.66
> 36 - <= 42	6,264,786.48	0.72	471	1.04
> 42 - <= 48	179,405,588.84	20.59	8,979	19.84
> 48 - <= 53	3,308,456.26	0.38	216	0.48
> 53	381,661,259.71	43.81	15,999	35.36
Total	871,256,973.34	100.00	45,246	100.00

WA Original Term (in months): 48.71 Min (in months): 7.00 Max (in months): 102.00









Monthly Investor Report

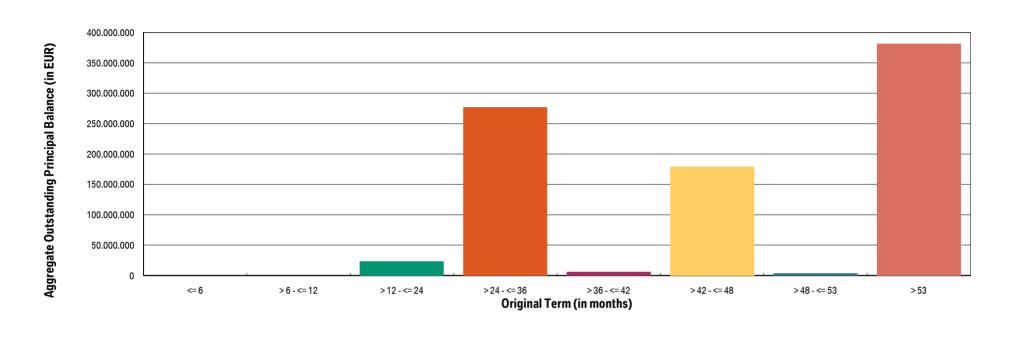
Reporting Date: July 11, 2023 Payment Date: July 20, 2023 4

Period No.:

Monthly Period: June, 2023

Interest Period: June 20, 2023 to July 20, 2023

= 30 days











Monthly Investor Report

Reporting Date: July 11, 2023 Payment Date: July 20, 2023

Period No.: 4

Monthly Period: June, 2023

Interest Period: June 20, 2023 to July 20, 2023

= 30 days

22. Vehicle Class

Initial Portfolio

Group	Aggregate Principal Balance (in EUR)	Aggregate Principal Balance (in % of total)	Number of Contracts	Number of Contracts (in % of total)
BMW 1 Series	68,100,088.26	6.98	5,202	11.20
BMW 2 Series	80,131,283.87	8.22	4,147	8.93
BMW 3 Series	87,571,684.87	8.98	4,549	9.79
BMW 4 Series	61,001,528.73	6.26	2,142	4.61
BMW 5 Series	106,264,966.03	10.90	4,417	9.51
BMW 6 Series	7,861,291.27	0.81	287	0.62
BMW 7 Series	13,965,785.54	1.43	424	0.91
BMW 8 Series	12,692,023.29	1.30	174	0.37
BMW X1 Series	70,606,656.56	7.24	3,821	8.22
BMW X2 Series	21,808,922.51	2.24	951	2.05
BMW X3 Series	77,670,299.93	7.97	2,831	6.09
BMW X4 Series	27,731,815.34	2.84	901	1.94
BMW X5 Series	73,532,408.11	7.54	1,766	3.80
BMW X6 Series	26,148,002.73	2.68	571	1.23
BMW X7 Series	12,925,770.25	1.33	178	0.38
BMW Z Series	15,715,164.12	1.61	514	1.11
BMWi Series	7,834,612.91	0.80	320	0.69
MINI	122,586,846.39	12.57	7,672	16.51
Non BMW Group Models (incl. Motorcycles)	41,250,416.97	4.23	2,128	4.58
Other BMW Group (incl. Motorcycles)	39,700,183.15	4.07	3,467	7.46
Total	975,099,750.83	100.00	46,462	100.00









Monthly Investor Report

Reporting Date: July 11, 2023 Payment Date: July 20, 2023

Period No.: 4

Monthly Period: June, 2023

Interest Period: June 20, 2023 to July 20, 2023

= 30 days

22. Vehicle Class

Group	Aggregate Outstanding Principal Balance (in EUR)	Aggregate Outstanding Principal Balance (in % of total)	Number of Contracts	Number of Contracts (in % of total)
BMW 1 Series	60,354,044.77	6.93	5,069	11.20
BMW 2 Series	71,299,246.80	8.18	4,028	8.90
BMW 3 Series	77,590,558.14	8.91	4,414	9.76
BMW 4 Series	54,572,087.25	6.26	2,079	4.59
BMW 5 Series	95,396,302.20	10.95	4,296	9.49
BMW 6 Series	7,065,134.09	0.81	280	0.62
BMW 7 Series	12,373,222.24	1.42	401	0.89
BMW 8 Series	11,291,870.84	1.30	169	0.37
BMW X1 Series	63,488,519.83	7.29	3,731	8.25
BMW X2 Series	19,777,865.22	2.27	928	2.05
BMW X3 Series	69,928,417.16	8.03	2,759	6.10
BMW X4 Series	24,489,279.87	2.81	866	1.91
BMW X5 Series	66,384,099.70	7.62	1,721	3.80
BMW X6 Series	23,162,035.96	2.66	550	1.22
BMW X7 Series	11,603,805.59	1.33	172	0.38
BMW Z Series	14,108,675.87	1.62	496	1.10
BMWi Series	6,977,136.46	0.80	308	0.68
MINI	110,360,198.06	12.67	7,524	16.63
Non BMW Group Models (incl. Motorcycles)	37,017,078.50	4.25	2,082	4.60
Other BMW Group (incl. Motorcycles)	34,017,394.79	3.90	3,373	7.45
Total	871,256,973.34	100.00	45,246	100.00









Monthly Investor Report

Reporting Date: July 11, 2023 Payment Date: July 20, 2023 4

Period No.:

Monthly Period: June, 2023

Interest Period: June 20, 2023 to July 20, 2023

= 30 days

23. Payment Type

Initial Portfolio:

Group	Aggregate Principal Balance (in EUR)	Aggregate Principal Balance (in % of total)	Number of Contracts	Number of Contracts (in % of total)
Direct debit	973,586,738.42	99.84	46,391	99.85
Self payment	1,513,012.41	0.16	71	0.15
Total	975,099,750.83	100.00	46,462	100.00

Group	Aggregate Outstanding Principal Balance (in EUR)	Aggregate Outstanding Principal Balance (in % of total)	Number of Contracts	Number of Contracts (in % of total)
Direct debit	868,993,760.96	99.74	45,129	99.74
Self payment	2,263,212.38	0.26	117	0.26
Total	871,256,973.34	100.00	45,246	100.00









Monthly Investor Report

Reporting Date: July 11, 2023 Payment Date: July 20, 2023

Period No.: 4

Monthly Period: June, 2023

Interest Period: June 20, 2023 to July 20, 2023

= 30 days

24. Interest Rates

		Weighted Average Nominal Interest Rate (in %)
Aggregate Principal Balance (Initial)	975,099,750.83	3.82
Aggregate Outstanding Principal Balance	871,256,973.34	3.83









Monthly Investor Report

Reporting Date: July 11, 2023 Payment Date: July 20, 2023 4

Period No.:

Monthly Period: June, 2023

Interest Period: June 20, 2023 to July 20, 2023

= 30 days

25. Credit Type

Initial Portfolio

Credit Type	Aggregate Principal Balance (in EUR)	Aggregate Principal Balance (in % of total)	Number of Contracts	Number of Contracts (in % of total)
Balloon	961,814,765.57	98.64	44,739	96.29
Equal Instalment Loan	13,284,985.26	1.36	1,723	3.71
Total	975,099,750.83	100.00	46,462	100.00

Credit Type	Aggregate Outstanding Principal Balance (in EUR)	Aggregate Outstanding Principal Balance (in % of total)	Number of Contracts	Number of Contracts (in % of total)
Balloon	860,473,511.87	98.76	43,564	96.28
Equal Instalment Loan	10,783,461.47	1.24	1,682	3.72
Total	871,256,973.34	100.00	45,246	100.00









Monthly Investor Report

Reporting Date: July 11, 2023 Payment Date: July 20, 2023

Period No.:

Monthly Period: June, 2023

Interest Period: June 20, 2023 to July 20, 2023

4

= 30 days

26. Contracts per Customer

Initial Portfolio

Group	Aggregate Principal Balance (in EUR)	Aggregate Principal Balance (in % of total)	Number of Contracts	Number of Contracts (in % of total)
1	931,116,557.37	95.49	44,997	96.85
2 - 4	38,110,887.21	3.91	1,273	2.74
5 - 7	2,440,020.75	0.25	70	0.15
8 - 10	979,368.69	0.10	26	0.06
>10	2,452,916.81	0.25	96	0.21
Total	975,099,750.83	100.00	46,462	100.00

Group	Aggregate Principal Balance (in EUR)	Aggregate Principal Balance (in % of total)	Number of Contracts	Number of Contracts (in % of total)
1	834,675,205.93	95.80	43,902	97.03
2 - 4	31,552,890.42	3.62	1,167	2.58
5 - 7	2,160,848.02	0.25	64	0.14
8 - 10	892,761.40	0.10	26	0.06
> 10	1,975,267.57	0.23	87	0.19
Total	871,256,973.34	100.00	45,246	100.00









Compartment German Auto Loans 12 Monthly Investor Report

Reporting Date: July 11, 2023 Payment Date: July 20, 2023 4

Period No.:

Monthly Period: June, 2023

Interest Period: June 20, 2023 to July 20, 2023

= 30 days

27. Amortisation

Initial Portfolio

Period	Principal Balance (in EUR)
	975,099,750.83
1	962,245,877.65
2	949,351,254.35
3	932,366,208.15
4	914,821,567.27
5	897,230,890.89
6	878,446,016.84
7	860,381,566.82
8	842,796,409.62
9	825,270,555.60
10	807,419,764.99
11	789,688,110.98
12	773,278,354.71
13	755,815,331.25
14	737,019,884.09
15	718,348,058.65
16	699,304,152.57
17	679,758,987.39
18	661,174,916.37
19	642,384,045.76
20	622,755,108.40
21	603,879,008.11
22	584,312,549.83
23	566,731,153.36
24	551,079,760.53
25	529,771,190.31
26	507,656,838.99
27	484,098,048.53
28	460,413,126.21
29	435,522,121.08
30	411,652,588.19

Period	Principal Balance in EUR	Reduction in EUR
	871,256,973.34	
1	853,603,730.75	17,653,242.59
2	836,306,226.40	17,297,504.35
3	819,519,209.58	16,787,016.82
4	802,987,313.68	16,531,895.90
5	786,360,528.18	16,626,785.50
6	769,476,915.16	16,883,613.02
7	752,819,837.62	16,657,077.54
8	737,283,780.34	15,536,057.28
9	720,706,256.78	16,577,523.56
10	702,825,832.01	17,880,424.77
11	684,988,512.12	17,837,319.89
12	667,159,030.09	17,829,482.03
13	648,756,284.95	18,402,745.14
14	631,087,007.42	17,669,277.53
15	613,458,895.74	17,628,111.68
16	594,809,851.11	18,649,044.63
17	576,796,571.30	18,013,279.81
18	558,023,106.79	18,773,464.51
19	541,310,106.95	16,712,999.84
20	526,409,391.79	14,900,715.16
21	506,188,590.12	20,220,801.67
22	485,423,359.92	20,765,230.20
23	463,216,371.67	22,206,988.25
24	440,576,726.71	22,639,644.96
25	416,779,658.79	23,797,067.92
26	394,101,843.16	22,677,815.63
27	371,369,824.38	22,732,018.78
28	347,351,828.76	24,017,995.62
29	321,163,839.64	26,187,989.12
30	291,323,584.63	29,840,255.01









Compartment German Auto Loans 12 Monthly Investor Report

Reporting Date: July 11, 2023 Payment Date: July 20, 2023 4

Period No.:

Monthly Period: June, 2023

Interest Period: June 20, 2023 to July 20, 2023

= 30 days

27. Amortisation

Initial Portfolio

Initial Portiono	
Period	Principal Balance (in EUR)
31	387,872,300.86
32	362,602,628.78
33	335,197,679.56
34	304,078,904.50
35	292,399,935.12
36	282,545,704.77
37	270,956,471.74
38	257,596,513.79
39	243,566,841.95
40	228,917,489.70
41	214,102,462.18
42	200,001,463.54
43	186,219,118.39
44	170,955,838.48
45	157,004,491.14
46	138,801,470.83
47	131,879,608.31
48	124,434,546.15
49	114,823,707.08
50	103,356,810.98
51	91,007,194.08
52	78,283,363.29
53	63,337,775.74
54	51,264,306.22
55	39,207,412.28
56	26,334,666.39
57	14,108,488.70
58	354.46
59	0.00

Period	Principal Balance in EUR	Reduction in EUR
31	280,149,016.31	11,174,568.32
32	270,619,831.74	9,529,184.57
33	259,889,057.12	10,730,774.62
34	247,037,153.64	12,851,903.48
35	233,731,622.99	13,305,530.65
36	219,684,058.69	14,047,564.30
37	205,519,793.32	14,164,265.37
38	191,941,322.49	13,578,470.83
39	178,714,783.25	13,226,539.24
40	164,198,363.16	14,516,420.09
41	150,804,870.11	13,393,493.05
42	133,324,068.72	17,480,801.39
43	126,649,297.64	6,674,771.08
44	119,454,790.08	7,194,507.56
45	110,236,355.71	9,218,434.37
46	99,204,945.42	11,031,410.29
47	87,309,120.32	11,895,825.10
48	74,981,755.50	12,327,364.82
49	60,746,520.85	14,235,234.65
50	49,013,437.92	11,733,082.93
51	37,419,833.70	11,593,604.22
52	25,190,955.75	12,228,877.95
53	13,433,873.23	11,757,082.52
54	655.47	13,433,217.76
55	0.00	655.47
56	0.00	0.00
57	0.00	0.00
58	0.00	0.00
59	0.00	0.00









Monthly Investor Report

Reporting Date: July 11, 2023 Payment Date: July 20, 2023 4

Period No.:

Monthly Period: June, 2023

Interest Period: June 20, 2023 to July 20, 2023

= 30 days

28. Priority of Payments

All values in EUR

+	41,461,479.72
-	0.00
-	0.00
-	229.13
-	0.00
-	2,583,450.00
-	9,751,000.00
-	29,126,800.59
-	0.00
-	0.00
-	0.00
-	0.00
-	0.00
-	0.00
	+ - - - - - - - - -









Compartment German Auto Loans 12 Monthly Investor Report

Reporting Date: July 11, 2023 Payment Date: July 20, 2023 4

Period No.:

Monthly Period: June, 2023

Interest Period: June 20, 2023 to July 20, 2023

= 30 days

29. Transaction Costs

Cost Category (in EUR)	Class A	Class B	Subordinated Loan	Total
Senior Expenses				229.13
Interest accrued for the Period	2,583,450.00	187,750.00	43,513.84	2,814,713.84
Interest payments for the Period	2,583,450.00	0.00	0.00	2,583,450.00
Cumulative Interest Payments	9,947,070.00	0.00	0.00	9,947,070.00
Unpaid Interest for the Period	0.00	187,750.00	43,513.84	231,263.84
Cumulative Unpaid Interest	0.00	763,519.17	165,315.21	928,834.38









Monthly Investor Report

Reporting Date: July 11, 2023 Payment Date: July 20, 2023 4

Period No.:

Monthly Period: June, 2023

Interest Period: June 20, 2023 to July 20, 2023

= 30 days

30. Ratings

	Fitch	S&P	Moodys	DBRS
Notes - current ratings				
Class A	AAA	N/A	N/A	AAA
Class B	N/A	N/A	N/A	N/A

			Fitch	S&P	Moodys	DBRS	Trigger Breached
Transaction Parties -	current ratings						
	BMW AG	long term	N/A	Α	A2	N/A	no
		short term	N/A	A-1	P-1	N/A	no
Issuer Account Bank:	The Bank of New York Mellon	long term	AA	N/A	N/A	N/A	no
		short term	F1+	N/A	N/A	N/A	no
Swap Provider:	Skandinaviska Enskilda Banken AB	long term	AA-	N/A	N/A	Α	no
		short term	F1+	N/A	N/A	N/A	no

			Fitch	S&P	Moodys	DBRS
Transaction Parties - required ratings						
	BMW AG	long term short term	BBB F2	N/A N/A	N/A N/A	BBB low N/A
Issuer Account Bank:	The Bank of New York Mellon	long term short term	A F1	N/A N/A	N/A N/A	A N/A
Swap Provider:	Skandinaviska Enskilda Banken AB	long term short term	A F1	N/A N/A	N/A N/A	A N/A









Monthly Investor Report

31. Swap Counterparty Data

Swap Counterparty Data	
Swap counterparty provider	Skandinaviska Enskilda Banken AB (publ)
Swap termination event	No

Swap Data	
Swap type	Fixed floating interest rate swap
Notional amount (in EUR)	823,416,452.88
Fixed rate (in %)	3.0700
Floating rate (Euribor in %)	3.3550
Net swap payments (in EUR) (- from SPV / + to SPV)	195,561.41

Reporting Date: July 11, 2023 Payment Date: July 20, 2023

Period No.: 4

Monthly Period: June, 2023

Interest Period: June 20, 2023 to July 20, 2023

= 30 days