









#### **Monthly Investor Report**

Reporting Date: Apr 11, 2023 Payment Date: Apr 20, 2023

Period No.: 1

Monthly Period: Mar, 2023

Interest Period: Mar 20, 2023 to Apr 20, 2023

= 31 days

#### **Index**

- 1. Contact Information
- 2. Reporting Contact Details
- 3. Counterparty History & Noteworthy Transaction Events
- 4. Overview Dates
- 5. Portfolio Information
- 6. Reserves
- 7. Performance Data
- 8. Defaulted Amount & Recovery Amount
- 9. Defaulted Amount & Recovery Amount Loan Level Data
- 10. Outstanding Note Balance
- 11. Original Principal Balance
- 12. Aggregate Principal Balance
- 13. Aggregate Outstanding Principal Balance
- 14. Down Payments
- 15. Borrower Concentration
- 16. Geographical Distribution
- 17. Car Type & Customer Group
- 18. Delinquencies
- 19. Seasoning
- 20. Remaining Term
- 21. Original Term
- 22. Vehicle Class
- 23. Payment Type
- 24. Interest Rates
- 25. Credit Type
- 26. Contracts per Customer
- 27. Amortisation
- 28. Priority of Payments
- 29. Transaction Costs
- 30. Ratings
- 31. Swap Counterparty Data









**Monthly Investor Report** 

1. Contact Information

**Transaction Parties** 

Issuer:

Bavarian Sky S.A.

Compartment German Auto Loans 12

287-289 route d'Arlon

L-1150 Luxembourg

Luxembourg

Attn.: The Directors

LU-BavarianSky@Intertrustgroup.com

+352 26 56 31 71

Corporate Administrator: Intertrust (Luxembourg) S.à r.l.

6, Rue Eugène Ruppert L-2453 Luxembourg

Luxembourg

Attn.: BUO - Capital Markets

LU-BavarianSky@intertrustgroup.com

+352 26 44 91

Originator/Servicer: BMW Bank GmbH

Lilienthalallee 26 80939 Munich

Germany

Attn.: ABS Servicing Team abs.bmwgroup@bmw.de

Reporting Date: Apr 11, 2023 Payment Date: Apr 20, 2023

Period No.:

Monthly Period: Mar, 2023

Interest Period: Mar 20, 2023 to Apr 20, 2023

1









**Monthly Investor Report** 

Reporting Date: Apr 11, 2023 Payment Date: Apr 20, 2023

Period No.:

Monthly Period: Mar, 2023

Interest Period: Mar 20, 2023 to Apr 20, 2023

= 31 days

#### 1. Contact Information

**Transaction Parties** 

**Calculation Agent/Paying Agent** 

The Bank of New York Mellon

160 Queen Victoria Street

EC4V 4AL London **United Kingdom** 

Attn.: BNYM Structured Finance Team 8

BNYM.Structured.Finance.Team.8@bnymellon.com

Trustee:

BNY MELLON CORPORATE TRUSTEE SERVICES LIMITED

160 Queen Victoria Street

EC4V 4AL London **United Kingdom** 

Attn.: BNYM Structured Finance Team 8

BNYM.Structured.Finance.Team.8@bnymellon.com

**Issuer Account Bank:** 

The Bank of New York Mellon

Friedrich-Ebert-Anlage 49, Messeturm

60327 Frankfurt am Main

Germany

Attn.: BNYM Structured Finance Team 8

BNYM.Structured.Finance.Team.8@bnymellon.com









**Monthly Investor Report** 

1. Contact Information

**Transaction Parties** 

Data Trustee:

The Bank of New York Mellon

Friedrich-Ebert-Anlage 49, Messeturm

60327 Frankfurt am Main

Germany

Attn.: BNYM Structured Finance Team 8

BNYM.Structured.Finance.Team.8@bnymellon.com

Swap Counterparty: Skandinaviska Enskilda Banken AB

Kungsträdgardsgatan 8

SE-106 40 Stockholm

Sweden

TDLegal@seb.de

Rating Agencies: DBRS Ratings GmbH

Neue Mainzer Straße 75 60311 Frankfurt am Main

Germany

eu.abs.surveillance@dbrsmorningstar.com

FITCH RATINGS LTD

30 North Colonnade, Canary Wharf

E14 5GN London

**United Kingdom** 

ABSsurveillance@fitchratings.com

Reporting Date: Apr 11, 2023 Payment Date: Apr 20, 2023

Period No.:

Monthly Period: Mar, 2023

Interest Period: Mar 20, 2023 to Apr 20, 2023

1









**Monthly Investor Report** 

2. Reporting Contact Details

Contact for Servicer Report (Portfolio related information in Investor Report)

Contact for Investor Reporting: BMW Bank GmbH

Lilienthalallee 26 80939 Munich Germany

Attn.: ABS Servicing Team abs.bmwgroup@bmw.de

Calculation Agent: The Bank of New York Mellon

160 Queen Victoria Street

EC4V 4AL London United Kingdom

BNYM.Structured.Finance.Team.8@bnymellon.com

Reporting Date: Apr 11, 2023 Payment Date: Apr 20, 2023

Period No.:

Monthly Period: Mar, 2023

Interest Period: Mar 20, 2023 to Apr 20, 2023









**Monthly Investor Report** 

Reporting Date: Apr 11, 2023 Payment Date: Apr 20, 2023

Period No.:

Monthly Period: Mar, 2023

Interest Period: Mar 20, 2023 to Apr 20, 2023

= 31 days

#### 3. Counterparty History & Notheworthy Transaction Events

**Counterparty History (to be added if applicable)** 

None.

Noteworthy Transaction Events (to be added if applicable)

None.









Reporting Date: Apr 11, 2023 Payment Date: Apr 20, 2023

Period No.:

Monthly Period: Mar, 2023

Interest Period: Mar 20, 2023 to Apr 20, 2023

= 31 days

#### 4. Overview Dates

Initial Cut-Off Date: 28/02/2023 **Issue Date: Legal Maturity Date:** 01/03/2023 20/03/2030 **Reporting Date** 11/04/2023 **Investor Reporting Date** 18/04/2023 16/03/2023 **Interest Determination Date Reporting Frequency:** monthly Monthly Period No. (since Issue Date): (since Issue Date) 1 **Payment Date:** 20/04/2023 **Next Payment Date** 22/05/2023 **Monthly Period:** 31/03/2023 01/03/2023 until









**Monthly Investor Report** 

Reporting Date: Apr 11, 2023 Payment Date: Apr 20, 2023

Period No.:

Monthly Period: Mar, 2023

Interest Period: Mar 20, 2023 to Apr 20, 2023

= 31 days

#### 5. Portfolio Information

current period prior period

	current period	prior period
Outstanding receivables (in EUR)	Aggregate outstanding principal balance	Aggregate outstanding principal balance
Beginning of period	975,099,750.83	0.00
Scheduled principal payments	12,730,782.70	0.00
Prepayment* principal	9,635,586.55	0.00
Prepayments* number of contracts	514	N/A
Repurchases* principal	2,937,345.14	0.00
Repurchases* number of contracts	122	N/A
Total principal collections	25,303,714.39	0.00
Total interest collections	3,086,886.46	0.00
Defaulted Amounts	13.12	N/A
Recoveries	0.00	0.00
Late Recoveries	0.00	N/A
End of Period	949,796,023.32	0.00
Current prepayment rate (annualised) in %	11.37	0.00

	•	•					

<sup>\*</sup> Prepayments are defined as all contracts that are early settled by the borrower and repurchases are defined as all contracts that are repurchased due to modification of contract.









Reporting Date: Apr 11, 2023 Payment Date: Apr 20, 2023

Period No.:

Monthly Period: Mar, 2023

Interest Period: Mar 20, 2023 to Apr 20, 2023

= 31 days

#### 6. Reserves

Cash Reserve	in EUR
Outstanding cash reserve beginning of period	9,751,000.00
Interest on cash reserve - previous period	0.00
Required cash reserve	9,751,000.00
Outstanding cash reserve end of period	9,751,000.00
Reserves	in EUR
Outstanding Commingling Reserve end of period	0.00
Outstanding Servicing Reserve end of period	0.00

Triggers*									
		Required Rating BMW AG							
Reserves		Fitch	S&P	Moody's	DBRS	Trigger Breach			
Commingling/Servicing Reserve	Long Term Short Term	BBB F2	N/A N/A	N/A N/A	BBB low N/A	no no			

Current Rating BMW AG							
	Fitch	S&P	Moody's	DBRS			
Long Term	N/A	А	A2	N/A			
Short Term	N/A	A-1	P-1	N/A			

<sup>\*</sup> Breach of this trigger in conjunction with any other event as set out in the Servicing Agreement and/or the Receivables Purchase Agreement will oblige BMW Bank GmbH to post additional cash collateral or change the sweep frequency (from the collections account to the issuer account) from monthly to daily.

The Reserves will be adjusted on a monthly basis and shall be deposited in the Issuer Account and exclusively reserved to cover risks.









**Monthly Investor Report** 

Reporting Date: Apr 11, 2023 Payment Date: Apr 20, 2023

Period No.:

Monthly Period: Mar, 2023

Interest Period: Mar 20, 2023 to Apr 20, 2023

= 31 days

#### 7. Performance Data

#### Aggregate outstanding notes balance

 Beginning of period (in EUR)
 975,100,000.00

 End of period (in EUR)
 949,384,780.16

Ratios		
31- 60 days past due	(in EUR)	(in %)
31- 60 days past due period before previous period	0.00	0.00
31- 60 days past due previous period	0.00	0.00
31- 60 days past due current period	0.00	0.00
61- 90 days past due	(in EUR)	(in %)
61- 90 days past due period before previous period	0.00	0.00
61- 90 days past due previous period	0.00	0.00
61- 90 days past due current period	0.00	0.00

Cumulative Net Loss Ratio	Current ratio	Trigger	Trigger breach
Cumulative Net Loss Ratio (in %)	0.00	0.00	No

Performance data		
Number of contracts being 31 - 60 days delinquent	0	
Number of contracts being 61 - 90 days delinquent	0	
Balance of contracts being 31 - 60 days delinquent (in EUR)	0.00	
Balance of contracts being 61 - 90 days delinquent (in EUR)	0.00	
Defaulted amounts (in EUR)	13.12	
Cumulative defaulted amounts (in EUR)	13.12	
Recoveries (in EUR)	0.00	
Cumulative recoveries (in EUR)	0.00	









**Monthly Investor Report** 

Reporting Date: Apr 11, 2023 Payment Date: Apr 20, 2023

Period No.:

Monthly Period: Mar, 2023

Interest Period: Mar 20, 2023 to Apr 20, 2023

= 31 days

#### 8. Defaulted Amount & Recovery Amount

#### (as at end of Monthly Period)

	Collection Period	No. of Defaulted Agreements in Collection Period	Defaulted Amount in Collection Period (in EUR)	Cumulative Defaulted Amount since Initial Cut-Off Date (in EUR)	Cumulative Amount of Purchased Receivables (in EUR)	Cumulative Gross Loss Ratio (in %)	Recovery Amount in Collection Period (in EUR)	Cumulative Recoveries since Initial Cut-Off Date (in EUR)	Cumulative Net Losses (in EUR)	Cumulative Net Loss Ratio (in %)
	Feb - 23	0	n/a	n/a	975,099,750.83	n/a	n/a	n/a	n/a	n/a
ſ	Mar - 23	5	13.12	13.12	975,099,750.83	0.00	0.00	0.00	13.12	0.00

#### 9. Defaulted Amount & Recovery Amount - Loan Level Data

Applicable only if loans have defaulted. Does not include defaulted amounts less than 10.00 EUR.

	Month / Year of Default	Month / Year of Loan Origination	Initial Principal Balance (in EUR)	Principal Balance of Loan at Default	Recovery Total (in EUR)	Principal Balance End of Period (in EUR)	Object Type (new / used)	Vehicle Series	Customer Type (private / commercial)	Out of Deal (Month / Year)
				(in EUR)		, ,	·		, in the second	









**Monthly Investor Report** 

Reporting Date: Apr 11, 2023 Payment Date: Apr 20, 2023

Period No.:

Monthly Period: Mar, 2023

Interest Period: Mar 20, 2023 to Apr 20, 2023

= 31 days

#### 10. Outstanding Note Balance

1. Note Balance	All Notes	Class A	Class B	
Initial Note Information				
ISIN code		XS2583638924	XS2583641803	
Currency		EUR	EUR	
Legal final maturity		Mar 2030	Mar 2030	
Rating (Fitch   Moody's   S&P   DBRS)		AAA I N/A I N/A I AAA	N/A I	
Initial notes aggregate principal outstanding balance in EUR	975,100,000.00	900,000,000.00	75,100,000.00	
Nominal amount per note in EUR		100,000.00	100,000.00	
Initial number of notes per class in EUR		9,000	751	
Current Note Information				
Notes aggregate principal outstanding balance in EUR - BoP	975,100,000.00	900,000,000.00	75,100,000.00	
Available distribution amount in EUR	38,141,600.85			
Redemption per class in EUR		25,715,219.84	0,00	
Redemption per note in EUR		2,857.25	0.00	
Notes aggregate principal outstanding balance in EUR - EoP	949,384,780.16	874,284,780.16	75,100,000.00	
Current pool factor		0.97	1.00	

2. Payments to Investor per Note	Class A	Class B	
Interest Type	Floating Rate	Fixed Rate	
Reference Rate	1M_EURIBOR	NONE	
Actual Interest Rate	2.558%	NONE	
Spread	0.410%	NONE	
Coupon	2.968%	3.000%	
Day count fraction	Actual/360	Actual/360	
Interest days	31 days	31 days	
Principal outstanding per note in EUR - BoP	100,000.00	100,000.00	
Principal repayment per note in EUR	2,857.25	0.00	
Principal outstanding per note in EUR - EoP	97,142.75	100,000.00	
Interest payment per Note in EUR	255.58	0.00	









**Monthly Investor Report** 

Reporting Date: Apr 11, 2023 Payment Date: Apr 20, 2023

Period No.:

Monthly Period: Mar, 2023

Interest Period: Mar 20, 2023 to Apr 20, 2023

= 31 days

#### 10. Outstanding Note Balance

3. Credit Enhancement	Initial Period (in EUR)	Initial CE (in %)	Current Period (in EUR)	Current CE (in %)
Class A	900,000,000.00	8.70	874,284,780.16	8.98
Class B	75,100,000.00	1.00	75,100,000.00	1.07
Cash Reserve (+ Overcollateralisation)	9,751,000.00	0.00	10,162,243.16	0.00

BMW Bank GmbH complies with the retention requirement of a material net economic interest in accordance with article 6 of the Securitisation Regulation. A minimum of 5.0% of the net economic interest will be retained on an ongoing basis in form of retention of the Class B Notes and Subordinated Loan.

#### 4. Clean-Up Call Option

If the aggregate outstanding principal balance has been reduced to less than 10% of the aggregate outstanding principal balance at the Issue Date, the seller will have the option under the receivables purchase Agreement to acquire all outstanding purchased receivables.

Aggregate outstanding principal balance at end of period (in EUR) 949,796,023.32

Clean-Up option exercisable No









Reporting Date: Apr 11, 2023 Payment Date: Apr 20, 2023 1

Period No.:

Monthly Period: Mar, 2023

Interest Period: Mar 20, 2023 to Apr 20, 2023

= 31 days

#### 11. Original Principal Balance

Initial Portfolio as of origination of contract

Group (in EUR) (by Original Principal Balance)	Original Principal Balance (in EUR)	Original Principal Balance (in % of total)	Number of Contracts	Number of Contracts (in % of total)
0.00 - 5,000.00	4,057,467.85	0.35	1,046	2.25
5.000,01 - 10.000,00	41,427,270.99	3.57	5,232	11.26
10.000,01 - 15.000,00	96,894,714.46	8.35	7,632	16.43
15.000,01 - 20.000,00	141,894,848.63	12.23	8,069	17.37
20.000,01 - 25.000,00	151,504,081.84	13.06	6,729	14.48
25.000,01 - 30.000,00	146,382,896.39	12.62	5,320	11.45
30.000,01 - 35.000,00	121,428,875.69	10.47	3,741	8.05
35.000,01 - 40.000,00	96,434,505.70	8.31	2,572	5.54
40.000,01 - 45.000,00	68,996,720.65	5.95	1,627	3.50
45.000,01 - 50.000,00	51,270,084.34	4.42	1,078	2.32
50.000,01 - 55.000,00	40,966,077.34	3.53	779	1.68
55.000,01 - 60.000,00	30,783,497.43	2.65	534	1.15
> 60.000,00	167,996,580.68	14.48	2,103	4.53
Total	1,160,037,621.99	100.00	46,462	100.00

24,967.45 Average: 1,500.00 Min: Max: 281,722.25







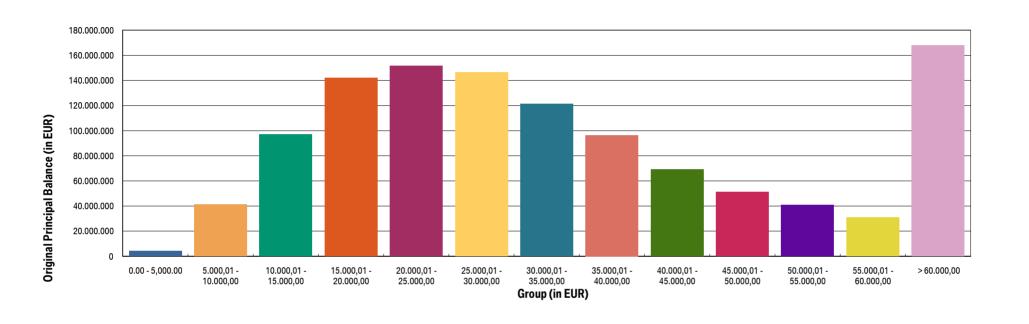


Reporting Date: Apr 11, 2023 Payment Date: Apr 20, 2023 1

Period No.:

Monthly Period: Mar, 2023

Interest Period: Mar 20, 2023 to Apr 20, 2023











**Monthly Investor Report** 

Reporting Date: Apr 11, 2023 Payment Date: Apr 20, 2023

Period No.:

Monthly Period: Mar, 2023

Interest Period: Mar 20, 2023 to Apr 20, 2023

= 31 days

#### 12. Aggregate Principal Balance

Initial Portfolio

Group (in EUR)	Aggregate Principal Balance (in EUR)	Aggregate Principal Balance (in % of total)	Number of Contracts	Number of Contracts (in % of total)
0.00 - 5,000.00	11,883,394.44	1.22	3,640	7.83
5.000,01 - 10.000,00	57,728,672.28	5.92	7,622	16.40
10.000,01 - 15.000,00	104,129,323.70	10.68	8,341	17.95
15.000,01 - 20.000,00	130,488,059.45	13.38	7,481	16.10
20.000,01 - 25.000,00	130,747,732.34	13.41	5,846	12.58
25.000,01 - 30.000,00	119,021,975.96	12.21	4,346	9.35
30.000,01 - 35.000,00	94,659,599.76	9.71	2,928	6.30
35.000,01 - 40.000,00	67,761,452.99	6.95	1,815	3.91
40.000,01 - 45.000,00	47,460,103.18	4.87	1,120	2.41
45.000,01 - 50.000,00	37,646,995.65	3.86	796	1.71
50.000,01 - 55.000,00	30,073,008.88	3.08	574	1.24
55.000,01 - 60.000,00	24,469,853.11	2.51	427	0.92
> 60.000,00	119,029,579.09	12.21	1,526	3.28
Total	975,099,750.83	100.00	46,462	100.00

 Average:
 20,987.04

 Min:
 181.31

 Max:
 250,749.09







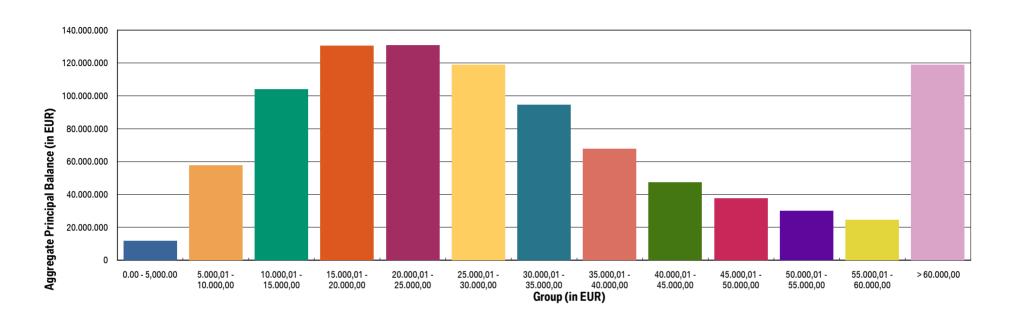


Reporting Date: Apr 11, 2023 Payment Date: Apr 20, 2023 1

Period No.:

Monthly Period: Mar, 2023

Interest Period: Mar 20, 2023 to Apr 20, 2023











**Monthly Investor Report** 

Reporting Date: Apr 11, 2023 Payment Date: Apr 20, 2023

Period No.:

Monthly Period: Mar, 2023

Interest Period: Mar 20, 2023 to Apr 20, 2023

= 31 days

#### 13. Aggregate Outstanding Principal Balance

Current Portfolio

Group (in EUR)	Aggregate Outstanding Principal Balance (in EUR)	Aggregate Outstanding Principal Balance (in % of total)	Number of Contracts	Number of Contracts (in % of total)
0.00 - 5,000.00	12,184,517.13	1.28	4,321	9.32
5.000,01 - 10.000,00	57,566,712.00	6.06	7,603	16.41
10.000,01 - 15.000,00	102,850,426.13	10.83	8,239	17.78
15.000,01 - 20.000,00	128,338,985.41	13.51	7,358	15.88
20.000,01 - 25.000,00	128,355,752.82	13.51	5,739	12.38
25.000,01 - 30.000,00	115,933,915.43	12.21	4,234	9.14
30.000,01 - 35.000,00	91,469,857.91	9.63	2,831	6.11
35.000,01 - 40.000,00	64,963,875.53	6.84	1,741	3.76
40.000,01 - 45.000,00	45,774,083.46	4.82	1,080	2.33
45.000,01 - 50.000,00	35,228,946.63	3.71	746	1.61
50.000,01 - 55.000,00	29,737,719.78	3.13	569	1.23
55.000,01 - 60.000,00	23,533,014.54	2.48	411	0.89
> 60.000,00	113,858,216.55	11.99	1,468	3.17
Total	949,796,023.32	100.00	46,340	100.00

 WA:
 20,496.25

 Min:
 0.00

 Max:
 249,142.89







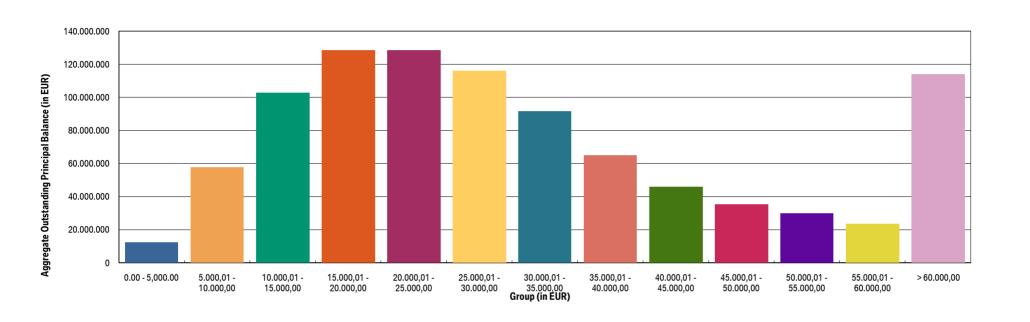


Reporting Date: Apr 11, 2023 Payment Date: Apr 20, 2023 1

Period No.:

Monthly Period: Mar, 2023

Interest Period: Mar 20, 2023 to Apr 20, 2023











**Monthly Investor Report** 

Reporting Date: Apr 11, 2023 Payment Date: Apr 20, 2023

Period No.:

Monthly Period: Mar, 2023

Interest Period: Mar 20, 2023 to Apr 20, 2023

1

= 31 days

#### 14. Down Payments

Current Portfolio

Current Portfolio						
Group (in EUR)	Aggregate Principal Balance (in EUR)	Aggregate Principal Balance (in % of total)	Number of Contracts	Number of Contracts (in % of total)		
No Down Payment	252,135,627.52	26.55	13,990	30.19		
<=1000	10,506,835.36		723	1.56		
1.000,01 - 2.000,00	29,262,408.16		1,879			
2.000,01 - 3.000,00	42,521,059.80	4.48	2,592	5.59		
3.000,01 - 4.000,00	39,160,741.63	4.12	2,352	5.08		
4.000,01 - 5.000,00	80,966,430.45	8.52	4,250	9.17		
5.000,01 - 6.000,00	39,710,554.32	4.18	2,086	4.50		
6.000,01 - 7.000,00	36,820,959.18	3.88	1,845	3.98		
7.000,01 - 8.000,00	40,643,681.46	4.28	2,006	4.33		
8.000,01 - 9.000,00	21,188,352.28	2.23	980	2.11		
9.000,01 - 10.000,00	82,586,728.16	8.70	3,674	7.93		
10.000,01 - 11.000,00	14,176,813.85	1.49	638	1.38		
11.000,01 - 12.000,00	20,725,419.54	2.18	949	2.05		
12.000,01 - 13.000,00	17,324,696.48	1.82	718	1.55		
13.000,01 - 14.000,00	13,956,642.25	1.47	542	1.17		
14.000,01 - 15.000,00	45,223,071.35	4.76	1,792			
> 15.000,00	162,886,001.53	17.15	5,324	11.49		
Total	949,796,023.32	100.00	46,340	100.00		

Minimum Down Payment: 1.00
Maximum Down Payment: 165,000.00
Average Down Payment: 6,885.85
Average Down Payment (customers 9,863.69

that made a Down Payment)









**Monthly Investor Report** 

Reporting Date: Apr 11, 2023 Payment Date: Apr 20, 2023

Period No.:

Monthly Period: Mar, 2023

Interest Period: Mar 20, 2023 to Apr 20, 2023

= 31 days

#### 15. Borrower Concentration

Current Portfolio

Borrower (Top 20)	Aggregate Outstanding Principal Balance (in EUR)	Aggregate Outstanding Principal Balance (in % of total)	Number of Contracts	Number of Contracts (in % of total)
1	488,069.28	0.05	9	0.02
2	485,048.59	0.05	32	0.07
3	466,976.80	0.05	16	0.03
4	464,241.53	0.05	6	0.01
5	451,011.72	0.05	15	0.03
6	427,247.21	0.04		0.01
7	396,342.33	0.04	17	0.04
8	393,710.92	0.04		0.02
9	334,223.59	0.04		
10	307,227.66	0.03	3	0.01
11	256,820.83	0.03		0.02
12	253,816.62	0.03		0.02
13	249,142.89	0.03	1	0.00
14	221,327.83	0.02	2	0.00
15	219,874.48	0.02		0.01
16	218,372.30	0.02		0.02
17	216,565.84	0.02		0.00
18	212,141.10	•		0.00
19	210,351.17	0.02		0.00
20	208,151.55	0.02	1	0.00
Total	6,480,664.24	0.68	164	0.35

Total Portfolio Balance	949.796.023.32









**Monthly Investor Report** 

Reporting Date: Apr 11, 2023 Payment Date: Apr 20, 2023

Period No.:

Monthly Period: Mar, 2023

Interest Period: Mar 20, 2023 to Apr 20, 2023

= 31 days

### 16. Geographical Distribution

**Initial Portfolio** 

Post code area	Aggregate Principal Balance (in EUR)	Aggregate Principal Balance (in % of total)	Number of Contracts	Number of contracts (in % of total)
post code area 0	48,094,087.35	4.93	2,372	5.11
post code area 1	57,890,982.37	5.94	2,533	
post code area 2	97,467,123.25	10.00	4,527	9.74
post code area 3	90,665,266.82	9.30	4,395	9.46
post code area 4	119,261,658.14	12.23	5,665	12.19
post code area 5	113,564,845.90	11.65	5,455	11.74
post code area 6	125,189,597.67	12.84	5,920	12.74
post code area 7	112,901,332.90	11.58	5,675	12.21
post code area 8	130,803,678.15	13.41	6,031	12.98
post code area 9	79,261,178.28	8.13	3,889	8.37
Total	975,099,750.83	100.00	46,462	100.00









**Monthly Investor Report** 

Reporting Date: Apr 11, 2023 Payment Date: Apr 20, 2023

Period No.:

Monthly Period: Mar, 2023

Interest Period: Mar 20, 2023 to Apr 20, 2023

= 31 days

### 16. Geographical Distribution

#### Current Portfolio

Post code area	Aggregate Outstanding Principal Balance (in EUR)	Aggregate Outstanding Principal Balance (in % of total)	Number of Contracts	Number of Contracts (in % of total)
post code area 0	47,058,036.25	4.95	2,368	5.11
post code area 1	56,636,598.03	5.96	2,533	5.47
post code area 2	94,863,773.88	9.99	4,520	9.75
post code area 3	88,200,428.54	9.29	4,386	9.46
post code area 4	116,040,029.17	12.22	5,644	12.18
post code area 5	110,536,035.47	11.64	5,443	11.75
post code area 6	122,280,343.14	12.87	5,908	12.75
post code area 7	109,749,217.02	11.56	5,650	12.19
post code area 8	127,162,791.16	13.39	6,016	12.98
post code area 9	77,268,770.66	8.14	3,872	8.36
Total	949,796,023.32	100.00	46,340	100.00





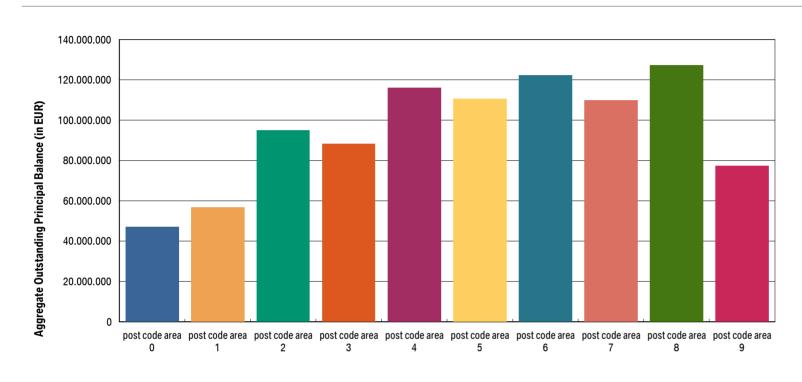




Reporting Date: Apr 11, 2023 Payment Date: Apr 20, 2023

Period No.:

Monthly Period: Mar, 2023 Interest Period: Mar 20, 2023 to Apr 20, 2023













Reporting Date: Apr 11, 2023 Payment Date: Apr 20, 2023

Period No.:

Monthly Period: Mar, 2023

Interest Period: Mar 20, 2023 to Apr 20, 2023

= 31 days

## 17. Car Type & Customer Group

#### Initial Portfolio

Car Type	Aggregate Principal Balance (in EUR)	Aggregate Principal Balance (in % of total)	Number of Contracts	Number of Contracts (in % of total)
New	390,039,862.21	40.00	12,782	27.51
Used	585,059,888.62	60.00	33,680	72.49
Total	975,099,750.83	100.00	46,462	100.00

Customer Group	Aggregate Principal Balance (in EUR)	Aggregate Principal Balance (in % of total)	Number of Contracts	Number of Contracts (in % of total)
Commercial	292,529,904.57	30.00	9,300	20.02
Private Individual	682,569,846.26	70.00	37,162	79.98
Total	975,099,750.83	100.00	46,462	100.00









Reporting Date: Apr 11, 2023 Payment Date: Apr 20, 2023

Period No.:

Monthly Period: Mar, 2023

Interest Period: Mar 20, 2023 to Apr 20, 2023

= 31 days

### 17. Car Type & Customer Group

#### Current Portfolio

Car Type	Aggregate Outstanding Principal Balance (in EUR)	Aggregate Outstanding Principal Balance (in % of total)	Number of Contracts	Number of Contracts (in % of total)
New	380,954,739.61	40.11	12,742	27.50
Used	568,841,283.71	59.89	33,598	72.50
Total	949,796,023.32	100.00	46,340	100.00

Customer Group	Aggregate Outstanding Principal Balance (in EUR)	Aggregate Outstanding Principal Balance (in % of total)	Number of Contracts	Number of Contracts (in % of total)
Commercial	284,112,849.03	29.91	9,280	20.03
Private Individual	665,683,174.29	70.09	37,060	79.97
Total	949,796,023.32	100.00	46,340	100.00









Reporting Date: Apr 11, 2023 Payment Date: Apr 20, 2023

Period No.:

Monthly Period: Mar, 2023

Interest Period: Mar 20, 2023 to Apr 20, 2023

= 31 days

#### 18. Delinquencies

#### Initial Portfolio

Days past due	Aggregate Principal Balance (in EUR)	Aggregate Principal Balance (in % of total)	Number of Contracts	Number of Contracts (in % of total)
1 - 30	0.00	0.00	0	0.00
31 - 60	0.00	0.00	0	0.00
61 - 90	0.00	0.00	0	0.00
91 - 120	0.00	0.00	0	0.00
> 120	0.00	0.00	0	0.00
Total	0.00	0.00	0	0.00

#### **Current Portfolio**

Days past due	Aggregate Outstanding Principal Balance (in EUR)	Aggregate Outstanding Principal Balance (in % of total)	Number of Contracts	Number of Contracts (in % of total)
1 - 30	4,336,636.69	0.46	174	0.38
31 - 60	0.00	0.00	0	0.00
61 - 90	0.00	0.00	0	0.00
91 - 120	0.00	0.00	0	0.00
> 120	0.00	0.00	0	0.00
Total	4,336,636.69	0.46	174	0.38









**Monthly Investor Report** 

Reporting Date: Apr 11, 2023 Payment Date: Apr 20, 2023

Period No.:

Monthly Period: Mar, 2023

Interest Period: Mar 20, 2023 to Apr 20, 2023

= 31 days

#### 18a. Delinquencies Analysis

Monthly Period	Performing (in EUR)	31-60 days past due (in EUR)	61-90 days past due (in EUR)	91-120 days past due (in EUR)	>120 days past due (in EUR)
Mar - 23	949,796,023.32	0.00	0.00	0.00	0.00









Reporting Date: Apr 11, 2023 Payment Date: Apr 20, 2023

Period No.:

Monthly Period: Mar, 2023

Interest Period: Mar 20, 2023 to Apr 20, 2023

= 31 days

#### 19. Seasoning

Initial Portfolio

Group (in months)	Aggregate Principal Balance (in EUR)	Aggregate Principal Balance (in % of total)	Number of Contracts	Number of Contracts (in % of total)
<= 6	327,236,611.03	33.56	12,363	26.61
> 6 - <= 12	267,785,538.58	27.46	11,671	25.12
> 12 - <= 24	220,610,073.41	22.62	12,531	26.97
> 24 - <= 36	146,371,512.90	15.01	9,048	19.47
> 36 - <= 42	8,377,757.20	0.86	523	1.13
> 42 - <= 48	4,541,469.31	0.47	319	0.69
> 48 - <= 53	176,788.40	0.02	7	0.02
> 53	0.00	0.00	0	0.00
Total	975,099,750.83	100.00	46,462	100.00

WA Seasoning (in months): 12.72
Min (in months): 2.00
Max (in months): 49.00









**Monthly Investor Report** 

Reporting Date: Apr 11, 2023 Payment Date: Apr 20, 2023

Period No.:

Monthly Period: Mar, 2023

Interest Period: Mar 20, 2023 to Apr 20, 2023

1

= 31 days

#### 19. Seasoning

Current Portfolio

Group (in months)	Aggregate Outstanding Principal Balance (in EUR)	Aggregate Outstanding Principal Balance (in % of total)	Number of Contracts	Number of Contracts (in % of total)
<= 6	266,088,579.27	28.02	10,005	21.59
> 6 - <= 12	293,721,413.74	30.92	12,849	27.73
> 12 - <= 24	226,393,188.64	23.84	13,035	28.13
> 24 - <= 36	149,548,840.04	15.75	9,513	20.53
> 36 - <= 42	8,616,802.52	0.91	561	1.21
> 42 - <= 48	4,899,925.69	0.52	344	0.74
> 48 - <= 53	527,273.42	0.06	33	0.07
> 53	0.00	0.00	0	0.00
Total	949,796,023.32	100.00	46,340	100.00

WA Seasoning (in months): 13.67 Min (in months): 3.00 Max (in months): 50.00









**Monthly Investor Report** 

Reporting Date: Apr 11, 2023 Payment Date: Apr 20, 2023

Period No.:

Monthly Period: Mar, 2023

Interest Period: Mar 20, 2023 to Apr 20, 2023

= 31 days

#### 20. Remaining Term

#### **Initial Portfolio**

Group (in months)	Aggregate Principal Balance (in EUR)	Aggregate Principal Balance (in % of total)	Number of Contracts	Number of Contracts (in % of total)
<= 6	22,572,461.26	2.31	2,167	4.66
> 6 - <= 12	40,950,552.59	4.20	3,197	6.88
> 12 - <= 24	145,844,895.71	14.96	9,908	21.32
> 24 - <= 36	311,372,277.62	31.93	14,640	31.51
> 36 - <= 42	106,334,178.58	10.90	4,519	9.73
> 42 - <= 48	112,695,862.35	11.56	4,194	9.03
> 48 - <= 53	106,031,501.62	10.87	3,633	7.82
> 53	129,298,021.10	13.26	4,204	9.05
Total	975,099,750.83	100.00	46,462	100.00

WA Remaining Term (in months): 35.63
Min (in months): 3.00
Max (in months): 59.00









**Monthly Investor Report** 

Reporting Date: Apr 11, 2023 Payment Date: Apr 20, 2023

Period No.:

Monthly Period: Mar, 2023

Interest Period: Mar 20, 2023 to Apr 20, 2023

1

= 31 days

### 20. Remaining Term

Current Portfolio

Group (in months)	Aggregate Outstanding Principal Balance (in EUR)	Aggregate Outstanding Principal Balance (in % of total)	Number of Contracts	Number of Contracts (in % of total)
<= 6	27,701,671.58	2.92	3,175	6.85
> 6 - <= 12	40,624,339.80	4.28	3,259	7.03
> 12 - <= 24	151,747,637.44	15.98	10,112	21.82
> 24 - <= 36	296,085,279.80	31.17	13,962	30.13
> 36 - <= 42	111,223,821.92	11.71	4,692	10.13
> 42 - <= 48	105,827,404.12	11.14	3,934	8.49
> 48 - <= 53	112,633,898.56	11.86	3,826	8.26
> 53	103,951,970.10	10.94	3,380	7.29
Total	949,796,023.32	100.00	46,340	100.00

WA Remaining Term (in months): 34.75
Min (in months): 0.00
Max (in months): 58.00







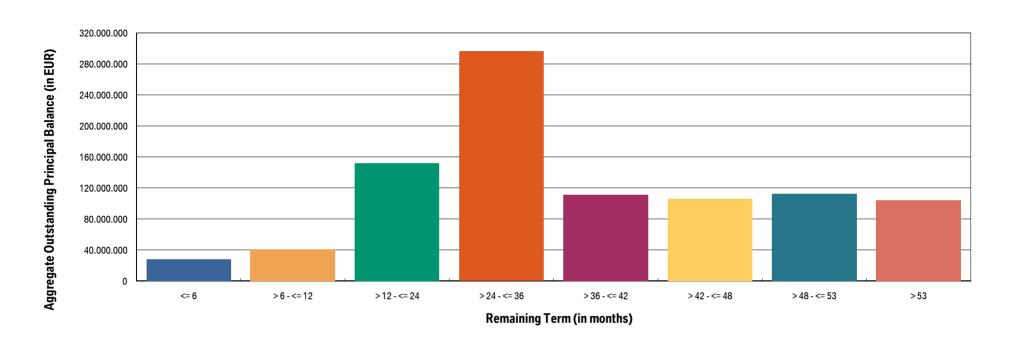


Reporting Date: Apr 11, 2023 Payment Date: Apr 20, 2023

Period No.:

Monthly Period: Mar, 2023

Interest Period: Mar 20, 2023 to Apr 20, 2023











### **Monthly Investor Report**

Reporting Date: Apr 11, 2023 Payment Date: Apr 20, 2023

Period No.:

Monthly Period: Mar, 2023

Interest Period: Mar 20, 2023 to Apr 20, 2023

1

= 31 days

### 21. Original Term

Initial Portfolio

Group (in months)	Aggregate Principal Balance (in EUR)	Aggregate Principal Balance (in % of total)	Number of Contracts	Number of Contracts (in % of total)
<= 6	0.00	0.00	0	0.00
> 6 - <= 12	197,631.56	0.02	76	0.16
> 12 - <= 24	30,228,738.48	3.10	3,048	6.56
> 24 - <= 36	319,144,423.81	32.73	17,068	36.74
> 36 - <= 42	7,361,853.82	0.75	491	1.06
> 42 - <= 48	198,113,105.25	20.32	9,186	19.77
> 48 - <= 53	3,640,946.34	0.37	224	0.48
> 53	416,413,051.57	42.70	16,369	35.23
Total	975,099,750.83	100.00	46,462	100.00

WA Original Term (in months): 48.35
Min (in months): 7.00
Max (in months): 102.00









**Monthly Investor Report** 

Reporting Date: Apr 11, 2023 Payment Date: Apr 20, 2023

Period No.:

Monthly Period: Mar, 2023

Interest Period: Mar 20, 2023 to Apr 20, 2023

1

= 31 days

### 21. Original Term

Current Portfolio

Group (in months)	Aggregate Outstanding Principal Balance (in EUR)	Aggregate Outstanding Principal Balance (in % of total)	Number of Contracts	Number of Contracts (in % of total)
<= 6	0.00	0.00	0	0.00
> 6 - <= 12	162,919.91	0.02	76	0.16
> 12 - <= 24	28,525,799.28	3.00	3,041	6.56
> 24 - <= 36	309,016,338.44	32.54	17,019	36.73
> 36 - <= 42	7,131,910.84	0.75	490	1.06
> 42 - <= 48	193,785,304.75	20.40	9,167	19.78
> 48 - <= 53	3,537,479.09	0.37	223	0.48
> 53	407,636,271.01	42.92	16,324	35.23
Total	949,796,023.32	100.00	46,340	100.00

WA Original Term (in months): 48.43
Min (in months): 7.00
Max (in months): 102.00









# Compartment German Auto Loans 12 Monthly Investor Report

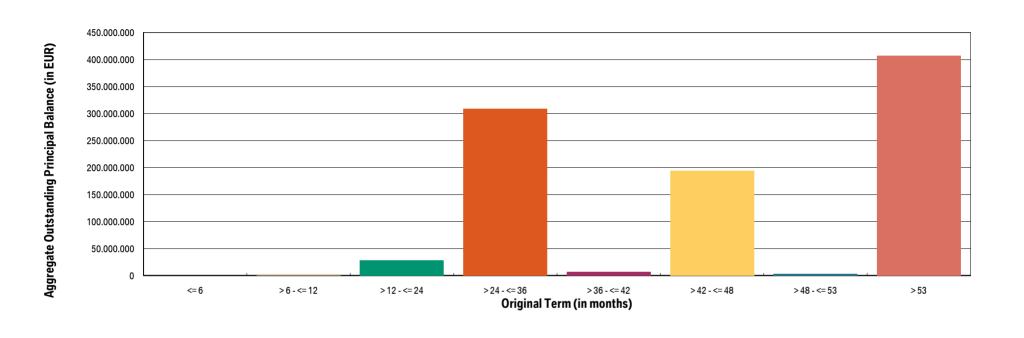
Reporting Date: Apr 11, 2023 Payment Date: Apr 20, 2023

Period No.:

Monthly Period: Mar, 2023

Interest Period: Mar 20, 2023 to Apr 20, 2023

= 31 days











**Monthly Investor Report** 

Reporting Date: Apr 11, 2023 Payment Date: Apr 20, 2023

Period No.:

Monthly Period: Mar, 2023

Interest Period: Mar 20, 2023 to Apr 20, 2023

= 31 days

## 22. Vehicle Class

Initial Portfolio

Group	Aggregate Principal Balance (in EUR)	Aggregate Principal Balance (in % of total)	Number of Contracts	Number of Contracts (in % of total)
BMW 1 Series	68,100,088.26	6.98	5,202	11.20
BMW 2 Series	80,131,283.87	8.22	4,147	8.93
BMW 3 Series	87,571,684.87	8.98	4,549	9.79
BMW 4 Series	61,001,528.73	6.26	2,142	4.61
BMW 5 Series	106,264,966.03	10.90	4,417	9.51
BMW 6 Series	7,861,291.27	0.81	287	0.62
BMW 7 Series	13,965,785.54	1.43	424	0.91
BMW 8 Series	12,692,023.29	1.30	174	0.37
BMW X1 Series	70,606,656.56	7.24	3,821	8.22
BMW X2 Series	21,808,922.51	2.24	951	2.05
BMW X3 Series	77,670,299.93	7.97	2,831	6.09
BMW X4 Series	27,731,815.34	2.84	901	1.94
BMW X5 Series	73,532,408.11	7.54	1,766	3.80
BMW X6 Series	26,148,002.73	2.68	571	1.23
BMW X7 Series	12,925,770.25	1.33	178	0.38
BMW Z Series	15,715,164.12	1.61	514	1.11
BMWi Series	7,834,612.91	0.80	320	0.69
MINI	122,586,846.39	12.57	7,672	16.51
Non BMW Group Models (incl. Motorcycles)	41,250,416.97	4.23	2,128	4.58
Other BMW Group (incl. Motorcycles)	39,700,183.15	4.07	3,467	7.46
Total	975,099,750.83	100.00	46,462	100.00









**Monthly Investor Report** 

Reporting Date: Apr 11, 2023 Payment Date: Apr 20, 2023

Period No.:

Monthly Period: Mar, 2023

Interest Period: Mar 20, 2023 to Apr 20, 2023

= 31 days

### 22. Vehicle Class

Group	Aggregate Outstanding Principal Balance (in EUR)	Aggregate Outstanding Principal Balance (in % of total)	Number of Contracts	Number of Contracts (in % of total)
BMW 1 Series	66,244,766.79	6.97	5,186	11.19
BMW 2 Series	77,810,264.38	8.19	4,136	8.93
BMW 3 Series	85,375,985.72	8.99	4,529	9.77
BMW 4 Series	59,369,632.96	6.25	2,137	4.61
BMW 5 Series	103,496,808.39	10.90	4,406	9.51
BMW 6 Series	7,690,997.20	0.81	287	0.62
BMW 7 Series	13,456,090.08	1.42	421	0.91
BMW 8 Series	12,551,898.15	1.32	174	0.38
BMW X1 Series	68,795,275.53	7.24	3,808	8.22
BMW X2 Series	21,227,094.92	2.23	945	2.04
BMW X3 Series	76,128,630.71	8.02	2,826	6.10
BMW X4 Series	26,915,357.70	2.83	895	1.93
BMW X5 Series	71,549,813.45	7.53	1,763	3.80
BMW X6 Series	25,243,616.67	2.66	570	1.23
BMW X7 Series	12,527,316.87	1.32	177	0.38
BMW Z Series	15,303,068.75	1.61	513	1.11
BMWi Series	7,514,589.39	0.79	318	0.69
MINI	120,159,129.06	12.65	7,662	16.53
Non BMW Group Models (incl. Motorcycles)	39,911,891.84	4.20	2,124	4.58
Other BMW Group (incl. Motorcycles)	38,523,794.76	4.06	3,463	7.47
Total	949,796,023.32	100.00	46,340	100.00









# Compartment German Auto Loans 12 Monthly Investor Report

Reporting Date: Apr 11, 2023 Payment Date: Apr 20, 2023

Period No.:

Monthly Period: Mar, 2023

Interest Period: Mar 20, 2023 to Apr 20, 2023

= 31 days

## 23. Payment Type

### Initial Portfolio:

Group	Aggregate Principal Balance (in EUR)	Aggregate Principal Balance (in % of total)	Number of Contracts	Number of Contracts (in % of total)
Direct debit	973,586,738.42	99.84	46,391	99.85
Self payment	1,513,012.41	0.16	71	0.15
Total	975,099,750.83	100.00	46,462	100.00

Group	Aggregate Outstanding Principal Balance (in EUR)	Aggregate Outstanding Principal Balance (in % of total)	Number of Contracts	Number of Contracts (in % of total)
Direct debit	947,981,533.78	99.81	46,259	99.83
Self payment	1,814,489.54	0.19	81	0.17
Total	949,796,023.32	100.00	46,340	100.00









**Monthly Investor Report** 

Reporting Date: Apr 11, 2023 Payment Date: Apr 20, 2023

Period No.:

Monthly Period: Mar, 2023

Interest Period: Mar 20, 2023 to Apr 20, 2023

= 31 days

## 24. Interest Rates

		Weighted Average Nominal Interest Rate (in %)
Aggregate Principal Balance (Initial)	975,099,750.83	3.82
Aggregate Outstanding Principal Balance	949,796,023.32	3.82









**Monthly Investor Report** 

Reporting Date: Apr 11, 2023 Payment Date: Apr 20, 2023

Period No.:

Monthly Period: Mar, 2023

Interest Period: Mar 20, 2023 to Apr 20, 2023

= 31 days

## 25. Credit Type

### Initial Portfolio

Credit Type	Aggregate Principal Balance (in EUR)	Aggregate Principal Balance (in % of total)	Number of Contracts	Number of Contracts (in % of total)
Balloon	961,814,765.57	98.64	44,739	96.29
Equal Instalment Loan	13,284,985.26	1.36	1,723	3.71
Total	975,099,750.83	100.00	46,462	100.00

Credit Type	Aggregate Outstanding Principal Balance (in EUR)	Aggregate Outstanding Principal Balance (in % of total)	Number of Contracts	Number of Contracts (in % of total)
Balloon	937,133,914.61	98.67	44,619	96.29
Equal Instalment Loan	12,662,108.71	1.33	1,721	3.71
Total	949,796,023.32	100.00	46,340	100.00









**Monthly Investor Report** 

Reporting Date: Apr 11, 2023 Payment Date: Apr 20, 2023

Period No.:

Monthly Period: Mar, 2023

Interest Period: Mar 20, 2023 to Apr 20, 2023

= 31 days

## 26. Contracts per Customer

### Initial Portfolio

Group	Aggregate Principal Balance (in EUR)	Aggregate Principal Balance (in % of total)	Number of Contracts	Number of Contracts (in % of total)
1	931,116,557.37	95.49	44,997	96.85
2 - 4	38,110,887.21	3.91	1,273	2.74
5 - 7	2,440,020.75	0.25	70	0.15
8 - 10	979,368.69	0.10	26	0.06
>10	2,452,916.81	0.25	96	0.21
Total	975,099,750.83	100.00	46,462	100.00

Group	Aggregate Principal Balance (in EUR)	Aggregate Principal Balance (in % of total)	Number of Contracts	Number of Contracts (in % of total)
1	907,580,595.50	95.56	44,879	96.85
2 - 4	36,730,030.79	3.87	1,269	2.74
5 - 7	2,388,531.59	0.25	70	0.15
8 - 10	963,262.41	0.10	26	0.06
> 10	2,133,603.03	0.22	96	0.21
Total	949,796,023.32	100.00	46,340	100.00









# Compartment German Auto Loans 12 Monthly Investor Report

Reporting Date: Apr 11, 2023 Payment Date: Apr 20, 2023

Period No.:

Monthly Period: Mar, 2023

Interest Period: Mar 20, 2023 to Apr 20, 2023

= 31 days

### 27. Amortisation

Initial Portfolio

Initial Portfolio	
Period	Principal Balance (in EUR)
	975,099,750.83
1	962,245,877.65
2	949,351,254.35
3	932,366,208.15
4	914,821,567.27
5	897,230,890.89
6	878,446,016.84
7	860,381,566.82
8	842,796,409.62
9	825,270,555.60
10	807,419,764.99
11	789,688,110.98
12	773,278,354.71
13	755,815,331.25
14	737,019,884.09
15	718,348,058.65
16	699,304,152.57
17	679,758,987.39
18	661,174,916.37
19	642,384,045.76
20	622,755,108.40
21	603,879,008.11
22	584,312,549.83
23	566,731,153.36
24	551,079,760.53
25	529,771,190.31
26	507,656,838.99
27	484,098,048.53
28	460,413,126.21
29	435,522,121.08
30	411,652,588.19

Period	Principal Balance in EUR	Reduction in EUR
	949,796,023.32	
1	936,843,233.57	12,952,789.75
2	920,192,317.02	16,650,916.55
3	902,952,952.03	17,239,364.99
4	885,704,738.52	17,248,213.51
5	867,379,038.12	18,325,700.40
6	849,689,064.99	17,689,973.13
7	832,374,630.48	17,314,434.51
8	815,065,621.55	17,309,008.93
9	797,563,894.09	17,501,727.46
10	780,103,881.59	17,460,012.50
11	763,924,707.45	16,179,174.14
12	746,685,448.12	17,239,259.33
13	728,109,423.45	18,576,024.67
14	709,662,951.45	18,446,472.00
15	691,043,747.43	18,619,204.02
16	671,803,189.73	19,240,557.70
17	653,423,092.17	18,380,097.56
18	634,905,343.63	18,517,748.54
19	615,468,639.87	19,436,703.76
20	596,870,481.65	18,598,158.22
21	577,527,039.15	19,343,442.50
22	560,313,244.68	17,213,794.47
23	544,889,363.73	15,423,880.95
24	523,972,645.92	20,916,717.81
25	502,214,504.87	21,758,141.05
26	479,023,203.69	23,191,301.18
27	455,527,524.68	23,495,679.01
28	430,890,095.31	24,637,429.37
29	407,394,621.29	23,495,474.02
30	383,858,989.99	23,535,631.30









# Compartment German Auto Loans 12 Monthly Investor Report

Reporting Date: Apr 11, 2023 Payment Date: Apr 20, 2023

Period No.:

Monthly Period: Mar, 2023

Interest Period: Mar 20, 2023 to Apr 20, 2023

= 31 days

### 27. Amortisation

Initial Portfolio

nitial Portfolio	
Period	Principal Balance (in EUR)
31	387,872,300.86
32	362,602,628.78
33	335,197,679.56
34	304,078,904.50
35	292,399,935.12
36	282,545,704.77
37	270,956,471.74
38	257,596,513.79
39	243,566,841.95
40	228,917,489.70
41	214,102,462.18
42	200,001,463.54
43	186,219,118.39
44	170,955,838.48
45	157,004,491.14
46	138,801,470.83
47	131,879,608.31
48	124,434,546.15
49	114,823,707.08
50	103,356,810.98
51	91,007,194.08
52	78,283,363.29
53	63,337,775.74
54	51,264,306.22
55	39,207,412.28
56	26,334,666.39
57	14,108,488.70
58	354.46
59	0.00

Period	Principal Balance in EUR	Reduction in EUR
31	359,116,471.81	24,742,518.18
32	331,991,415.08	27,125,056.73
33	301,183,619.77	30,807,795.31
34	289,663,319.00	11,520,300.77
35	279,898,894.08	9,764,424.92
36	268,382,988.81	11,515,905.27
37	255,200,729.17	13,182,259.64
38	241,382,642.50	13,818,086.67
39	226,896,360.43	14,486,282.07
40	212,210,869.82	14,685,490.61
41	198,229,855.32	13,981,014.50
42	184,546,727.20	13,683,128.12
43	169,402,345.38	15,144,381.82
44	155,568,093.45	13,834,251.93
45	137,517,166.36	18,050,927.09
46	130,629,097.99	6,888,068.37
47	123,298,186.93	7,330,911.06
48	113,761,084.25	9,537,102.68
49	102,439,995.88	11,321,088.37
50	90,160,368.57	12,279,627.31
51	77,523,685.10	12,636,683.47
52	62,642,273.84	14,881,411.26
53	50,653,891.73	11,988,382.11
54	38,681,611.75	11,972,279.98
55	26,043,983.34	12,637,628.41
56	13,870,731.89	12,173,251.45
57	354.46	13,870,377.43
58	0.00	354.46
59	0.00	0.00









## **Monthly Investor Report**

Reporting Date: Apr 11, 2023 Payment Date: Apr 20, 2023

Period No.:

Monthly Period: Mar, 2023

Interest Period: Mar 20, 2023 to Apr 20, 2023

= 31 days

### 28. Priority of Payments

#### All values in EUR

Available Distribution Amount	+	38,141,600.85
Taxes	-	0.00
Trustee Payment	-	0.00
Senior Expenses	-	55,111.01
Swap Net Payment	-	320,050.00
Class A Interest	-	2,300,220.00
Cash Reserve	-	9,751,000.00
Principal Class A	-	25,715,219.84
Class B Interest	-	0.00
Principal Class B	-	0.00
Swap Termination Event	-	0.00
Subordinated Loan Interest	-	0.00
Subordinated Loan Principal	-	0.00
Seller	-	0.00









**Monthly Investor Report** 

Reporting Date: Apr 11, 2023 Payment Date: Apr 20, 2023

Period No.:

Mar, 2023

Monthly Period: Interest Period: Mar 20, 2023 to Apr 20, 2023

= 31 days

### 29. Transaction Costs

Cost Category (in EUR)	Class A	Class B	Class B Subordinated Loan	
Senior Expenses				55,111.01
Interest accrued for the Period	2,300,220.00	194,005.83	38,272.13	2,532,497.96
Interest payments for the Period	2,300,220.00	0.00	0.00	2,300,220.00
Cumulative Interest Payments	2,300,220.00	0.00	0.00	2,300,220.00
Unpaid Interest for the Period	0.00	194,005.83	38,272.13	232,277.96
Cumulative Unpaid Interest	0.00	194,005.83	38,272.13	232,277.96









**Monthly Investor Report** 

Reporting Date: Apr 11, 2023 Payment Date: Apr 20, 2023

Period No.:

Monthly Period: Mar, 2023

Interest Period: Mar 20, 2023 to Apr 20, 2023

= 31 days

## 30. Ratings

	Fitch	S&P	Moodys	DBRS
Notes - current ratings				
Class A	AAA	N/A	N/A	AAA
Class B	N/A	N/A	N/A	N/A

		Fitch	S&P	Moodys	DBRS	Trigger Breached
annuant vations			<u> </u>		22.10	990. 2.000.00
<u>current ratings</u>						
BMW AG	long term	N/A	Α	A2	N/A	no
	short term	N/A	A-1	P-1	N/A	no
The Bank of New York Mellon	long term	AA	N/A	N/A	N/A	no
	short term	F1+	N/A	N/A	N/A	no
Skandinaviska Enskilda Banken AB	long term	AA-	N/A	N/A	Α	no
	short term	F1+	N/A	N/A	N/A	no
	The Bank of New York Mellon	BMW AG long term short term  The Bank of New York Mellon long term short term  Skandinaviska Enskilda Banken AB long term	BMW AG         long term short term         N/A N/A           The Bank of New York Mellon         long term AA short term         AA F1+           Skandinaviska Enskilda Banken AB         long term AA-         AA-	Current ratings           BMW AG         long term         N/A         A           short term         N/A         A-1           The Bank of New York Mellon         long term         AA         N/A           short term         F1+         N/A           Skandinaviska Enskilda Banken AB         long term         AA-         N/A	current ratings           BMW AG         long term         N/A         A         A2           short term         N/A         A-1         P-1           The Bank of New York Mellon         long term         AA         N/A         N/A           Short term         F1+         N/A         N/A           Skandinaviska Enskilda Banken AB         long term         AA-         N/A         N/A	current ratings           BMW AG         long term         N/A         A         A2         N/A           Short term         N/A         A-1         P-1         N/A           The Bank of New York Mellon         long term         AA         N/A         N/A         N/A           Short term         F1+         N/A         N/A         N/A         N/A           Skandinaviska Enskilda Banken AB         long term         AA-         N/A         N/A         A

			Fitch	S&P	Moodys	DBRS
<b>Transaction Parties -</b>	required ratings					
	BMW AG	long term	BBB	N/A	N/A	BBB low
		short term	F2	N/A	N/A	N/A
Issuer Account Bank:	The Bank of New York Mellon	long term	Α	N/A	N/A	Α
		short term	F1	N/A	N/A	N/A
Swap Provider:	Skandinaviska Enskilda Banken AB	long term	Α	N/A	N/A	Α
•		short term	F1	N/A	N/A	N/A









**Monthly Investor Report** 

## 31. Swap Counterparty Data

Swap Counterparty Data	
Swap counterparty provider	Skandinaviska Enskilda Banken AB (publ)
Swap termination event	No

Swap Data	
Swap type	Fixed floating interest rate swap
Notional amount (in EUR)	900,000,000.00
Fixed rate (in %)	3.0700
Floating rate (Euribor in %)	2.5580
Net swap payments (in EUR) (- from SPV / + to SPV)	-320,050.00

Reporting Date: Apr 11, 2023 Payment Date: Apr 20, 2023

Period No.:

Monthly Period: Mar, 2023

Interest Period: Mar 20, 2023 to Apr 20, 2023

= 31 days