









#### Reporting Date: June 09, 2023 Payment Date: June 20, 2023

Period No.: 13

Monthly Period: May, 2023

Interest Period: May 22, 2023 to June 20, 2023

= 29 days

# **Compartment German Auto Loans 11 Monthly Investor Report**

#### Index

- 1. Contact Information
- 2. Reporting Contact Details
- 3. Counterparty History & Noteworthy Transaction Events
- 4. Overview Dates
- 5. Portfolio Information
- 6. Reserves
- 7. Performance Data
- 8. Defaulted Amount & Recovery Amount
- 9. Defaulted Amount & Recovery Amount Loan Level Data
- 10. Outstanding Note Balance
- 11. Original Principal Balance
- 12. Aggregate Principal Balance
- 13. Aggregate Outstanding Principal Balance
- 14. Down Payments
- 15. Borrower Concentration
- 16. Geographical Distribution
- 17. Car Type & Customer Group
- 18. Delinquencies
- 19. Seasoning
- 20. Remaining Term
- 21. Original Term
- 22. Vehicle Class
- 23. Payment Type
- 24. Interest Rates
- 25. Credit Type
- 26. Contracts per Customer
- 27. Amortisation
- 28. Priority of Payments
- 29. Transaction Costs
- 30. Ratings
- 31. Swap Counterparty Data









**Monthly Investor Report** 

1. Contact Information

**Transaction Parties** 

Issuer:

Bavarian Sky S.A.

Compartment German Auto Loans 11

287-289 route d'Arlon

L-1150 Luxembourg

Luxembourg

Attn.: The Directors

LU-BavarianSky@intertrustgroup.com

+352 26 56 31 71

Corporate Administrator: Intertrust (Luxembourg) S.à r.l.

6, Rue Eugène Ruppert

L-2453 Luxembourg

Luxembourg

Attn.: BUO - Capital Markets

LU-BavarianSky@intertrustgroup.com

+352 26 44 91

Originator/Servicer: BMW Bank GmbH

Lilienthalallee 26 80939 Munich

Germany

Attn.: ABS Servicing Team abs.bmwgroup@bmw.de

Reporting Date: June 09, 2023 Payment Date: June 20, 2023

Period No.: 13

Monthly Period: May, 2023

Interest Period: May 22, 2023 to June 20, 2023









**Monthly Investor Report** 

Reporting Date: June 09, 2023 Payment Date: June 20, 2023

Period No.: 13

Monthly Period: May, 2023

Interest Period: May 22, 2023 to June 20, 2023

= 29 days

#### 1. Contact Information

**Transaction Parties** 

**Calculation Agent/Paying Agent** 

The Bank of New York Mellon

160 Queen Victoria Street

EC4V 4AL London United Kingdom

Attn.: BNYM Structured Finance Team 8

BNYM.Structured.Finance.Team.8@bnymellon.com

Trustee: BNY MELLON CORPORATE TRUSTEE SERVICES LIMITED

160 Queen Victoria Street

EC4V 4AL London United Kingdom

Attn.: BNYM Structured Finance Team 8

BNYM.Structured.Finance.Team.8@bnymellon.com

Issuer Account Bank: The Bank of New York Mellon

Friedrich-Ebert-Anlage 49, Messeturm

60327 Frankfurt am Main

Germany

Attn.: BNYM Structured Finance Team 8

BNYM.Structured.Finance.Team.8@bnymellon.com









**Monthly Investor Report** 

1. Contact Information

**Transaction Parties** 

**Data Trustee:** 

The Bank of New York Mellon

Friedrich-Ebert-Anlage 49, Messeturm

60327 Frankfurt am Main

Germany

Attn.: BNYM Structured Finance Team 8

BNYM.Structured.Finance.Team.8@bnymellon.com

**Swap Counterparty:** 

Skandinaviska Enskilda Banken AB

Kungsträdgardsgatan 8 SE-106 40 Stockholm

Sweden

TDLegal@seb.de

**Rating Agencies:** 

FITCH RATINGS LTD

30 North Colonnade, Canary Wharf

E14 5GN London

**United Kingdom** 

ABSsurveillance@fitchratings.com

MOODY'S INVESTORS SERVICE ESPAÑA SA

Principe de Vergara, 131 - 6 floor

28002 Madrid

Spain

monitor.abs@moodys.com

Reporting Date: June 09, 2023 Payment Date: June 20, 2023

Period No.: 13

Monthly Period: May, 2023

Interest Period: May 22, 2023 to June 20, 2023









**Monthly Investor Report** 

2. Reporting Contact Details

Contact for Servicer Report (Portfolio related information in Investor Report)

Contact for Investor Reporting: BMW Bank GmbH

Lilienthalallee 26 80939 Munich Germany

Attn.: ABS Servicing Team abs.bmwgroup@bmw.de

Calculation Agent: The Bank of New York Mellon

160 Queen Victoria Street

EC4V 4AL London United Kingdom

BNYM.Structured.Finance.Team.8@bnymellon.com

Reporting Date: June 09, 2023 Payment Date: June 20, 2023

Period No.: 13

Monthly Period: May, 2023

Interest Period: May 22, 2023 to June 20, 2023









Reporting Date: June 09, 2023 Payment Date: June 20, 2023

Period No.: 13

Monthly Period: May, 2023

Interest Period: May 22, 2023 to June 20, 2023

= 29 days

### 3. Counterparty History & Notheworthy Transaction Events

**Counterparty History (to be added if applicable)** 

None.

Noteworthy Transaction Events (to be added if applicable)

None.









20/07/2023

01/05/2023

### Compartment German Auto Loans 11

**Monthly Investor Report** 

Reporting Date: June 09, 2023 Payment Date: June 20, 2023

Period No.: 13

Monthly Period: May, 2023

Interest Period: May 22, 2023 to June 20, 2023

= 29 days

#### 4. Overview Dates

**Next Payment Date** 

**Monthly Period:** 

Initial Cut-Off Date: 30/04/2022 **Issue Date: Legal Maturity Date:** 19/05/2022 20/05/2030 **Reporting Date** 09/06/2023 **Investor Reporting Date** 16/06/2023 17/05/2023 **Interest Determination Date Reporting Frequency:** monthly Monthly Period No. (since Issue Date): (since Issue Date) 13 **Payment Date:** 20/06/2023

31/05/2023

until









**Monthly Investor Report** 

Reporting Date: June 09, 2023 Payment Date: June 20, 2023

Period No.: 13

Monthly Period: May, 2023

Interest Period: May 22, 2023 to June 20, 2023

= 29 days

#### 5. Portfolio Information

current period prior period

Outstanding receivables (in EUR)	Aggregate outstanding principal balance	Aggregate outstanding principal balance
Beginning of period	828,699,992.48	828,699,983.13
Scheduled principal payments	18,265,384.69	18,454,989.04
Prepayment* principal	8,221,211.46	7,800,335.60
Prepayments* number of contracts	499	457
Repurchases* principal	1,542,051.25	1,924,163.16
Repurchases* number of contracts	65	93
otal principal collections	28,028,647.40	28,179,487.80
otal interest collections	2,105,167.07	2,105,638.86
Defaulted Amounts	153,646.16	75,916.58
Recoveries	89,829.13	72,055.52
Late Recoveries	-8,253.03	11,749.10
End of Period	800,607,528.05	828,699,992.48

Current prepayment rate (annualised) in %	11.52	10.96
---	-------	-------

<sup>\*</sup> Prepayments are defined as all contracts that are early settled by the borrower and repurchases are defined as all contracts that are repurchased due to modification of contract.









**Monthly Investor Report** 

Reporting Date: June 09, 2023 Payment Date: June 20, 2023

Period No.: 13

Monthly Period: May, 2023

Interest Period: May 22, 2023 to June 20, 2023

= 29 days

#### 6. Reserves

Cash Reserve	in EUR
Outstanding cash reserve beginning of period	4,995,000.00
Interest on cash reserve - previous period	0.00
Required cash reserve	4,995,000.00
Outstanding cash reserve end of period	4,995,000.00
Reserves	in EUR
Outstanding Commingling Reserve end of period	0.00

Triggers*									
		Required Rating BMW AG							
Reserves		Fitch	S&P	Moody's	DBRS	Trigger Breach			
Commingling Reserve	Long Term Short Term	BBB F2	N/A N/A	Baa1 P-2	N/A N/A	no no			

Current Rating BMW AG								
Fitch S&P Moody's DBRS								
Long Term	N/A	А	A2	A high				
Short Term	N/A	A-1	P-1	N/A				

<sup>\*</sup> Breach of this trigger in conjunction with any other event as set out in the Servicing Agreement and/or the Receivables Purchase Agreement will oblige BMW Bank GmbH to post additional cash collateral or change the sweep frequency (from the collections account to the issuer account) from monthly to daily.

The Reserves will be adjusted on a monthly basis and shall be deposited in the Issuer Account and exclusively reserved to cover risks.









**Monthly Investor Report** 

Reporting Date: June 09, 2023 Payment Date: June 20, 2023

Period No.: 13

Monthly Period: May, 2023

Interest Period: May 22, 2023 to June 20, 2023

= 29 days

#### 7. Performance Data

#### Aggregate outstanding notes balance

 Beginning of period (in EUR)
 828,700,000.00

 End of period (in EUR)
 799,474,734.96

Ratios		
31- 60 days past due	(in EUR)	(in %
31- 60 days past due period before previous period	656,613.74	0.0
31- 60 days past due previous period	1,043,833.83	0.1
31 - 60 days past due current period	696,824.31	0.0
61- 90 days past due	(in EUR)	(in %
61-90 days past due period before previous period	215,976.70	0.0
61- 90 days past due previous period	307,839.77	0.0
51- 90 days past due current period	556,882.55	0.0

Cumulative Net Loss Ratio	Current ratio	
Cumulative Net Loss Ratio (in %)	0.03	

Performance data		
Number of contracts being 31 - 60 days delinquent	34	
Number of contracts being 61 - 90 days delinquent	24	
Balance of contracts being 31 - 60 days delinquent (in EUR)	696,824.31	
Balance of contracts being 61 - 90 days delinquent (in EUR)	556,882.55	
Defaulted amounts (in EUR)	153,646.16	
Cumulative defaulted amounts (in EUR)	1,205,261.42	
Recoveries (in EUR)	89,829.13	
Cumulative recoveries (in EUR)	830,356.90	









Reporting Date: June 09, 2023 Payment Date: June 20, 2023

Period No.: 13

Monthly Period: May, 2023

Interest Period: May 22, 2023 to June 20, 2023

= 29 days

### 8. Defaulted Amount & Recovery Amount

### (as at end of Monthly Period)

Collection Period	No. of Defaulted Agreements in Collection Period	Defaulted Amount in Collection Period (in EUR)	Cumulative Defaulted Amount since Initial Cut-Off Date (in EUR)	Cumulative Amount of Purchased Receivables (in EUR)	Cumulative Gross Loss Ratio (in %)	Recovery Amount in Collection Period (in EUR)	Cumulative Recoveries since Initial Cut-Off Date (in EUR)	Cumulative Net Losses (in EUR)	Cumulative Net Loss Ratio (in %)
Apr - 22	0	n/a	n/a	828,699,979.38	n/a	n/a	n/a	n/a	n/a
May - 22	5	28.50	28.50	849,053,622.48	0.00	0.00	0.00	28.50	0.00
June - 22	6	29.55	58.05	871,378,922.25	0.00	0.00	0.00	58.05	0.00
July - 22	8	66,659.94	66,717.99	894,546,754.65	0.01	66,615.62	66,615.62	102.37	0.00
Aug - 22	7	-58.93	66,659.06	918,307,899.65	0.01	-92.12	66,523.50	135.56	0.00
Sept - 22	8	41,700.25	108,359.31	941,433,862.68	0.01	26,584.42	93,107.92	15,251.39	0.00
Oct - 22	6	9,772.73	118,132.04	963,604,326.81	0.01	7,111.10	100,219.02	17,913.02	0.00
Nov - 22	12	102,755.79	220,887.83	989,019,259.45	0.02	85,595.91	185,814.93	35,072.90	0.00
Dec - 22	18	123,333.00	344,220.83	1,013,634,299.08	0.03	79,141.69	264,956.62	79,264.21	0.01
Jan - 23	13	163,085.18	507,306.01	1,038,387,440.22	0.05	86,576.26	351,532.88	155,773.13	0.02
Feb - 23	22	233,570.40	740,876.41	1,062,519,743.38	0.07	127,680.57	479,213.45	261,662.96	0.02
Mar - 23	14	234,822.27	975,698.68	1,094,526,757.18	0.09	189,258.80	668,472.25	307,226.43	0.03
Apr - 23	17	75,916.58	1,051,615.26	1,122,710,115.39	0.09	72,055.52	740,527.77	311,087.49	0.03
May - 23	15	153,646.16	1,205,261.42	1,122,710,115.39	0.11	89,829.13	830,356.90	374,904.52	0.03









Reporting Date: June 09, 2023 Payment Date: June 20, 2023

Period No.: 13

Monthly Period: May, 2023

Interest Period: May 22, 2023 to June 20, 2023

= 29 days

### 9. Defaulted Amount & Recovery Amount - Loan Level Data

Applicable only if loans have defaulted. Does not include defaulted amounts less than 10.00 EUR.

	Month / Year of Default	Month / Year of Loan Origination	Initial Principal Balance (in EUR)	Principal Balance of Loan at Default (in EUR)	Recovery Total (in EUR)	Principal Balance End of Period (in EUR)	Object Type (new / used)	Vehicle Series	Customer Type (private / commercial)	Out of Deal (Month / Year)
1	Julv - 22	Oct - 21	66.615.62	66.615.62	66.615.62		New	X6 Series	Commercial	
2	Sept - 22	Julv - 21	8.300.20	8.143.75	8.143.75		Used	4 Series	Private	
3	Sept - 22	Mar - 20	9.419.35	9.227.76	9.227.76		Used	MINI	Commercial	
4	Sept - 22	Julv - 20	11.697.21	11.172.94	11.172.94		Used	X5 Series	Commercial	
5	Sept - 22	Oct - 21	50.048.78	13.212.01	0.00		New	X3 Series	Commercial	
6	Oct - 22	Sept - 21	10.228.06	9.883.65	9.883.65	0.00	Used	X3 Series	Private	
7	Nov - 22	Julv - 21	51.907.94	51.265.61	35.750.02	15.515.59	New	Z Series	Commercial	
8	Nov - 22	Sept - 20	20.329.67	20.107.27	20.107.27	0.00	New	2 Series	Commercial	
9	Nov - 22	Oct - 21	9.219.12	8.616.74	8.616.74	0.00	Used	2 Series	Private	
10	Dec - 22	Dec - 20	29.614.05	8.752.15	42.90	8.709.25	Used	6 Series	Commercial	
11	Dec - 22	Apr - 21	14.636.66	13.324.34	13.324.34	0.00	Used	X5 Series	Private	
12	Dec - 22	Mar - 20	14.115.21 43.597.20	12.881.08 41.396.61	12.881.08	0.00 17.967.84	Used	X1 Series	Commercial	
13	Dec - 22 Dec - 22	Feb - 22 Dec - 21	43.597.20 30.583.84	29.997.88	23.428.77 20.870.14	9.261.29	New New	MINI 1 Series	Commercial Commercial	
14 15	Dec - 22 Dec - 22	Nov - 19	47.949.03	9.351.47		1	New	4 Series		
16	Jan - 23	Mav - 21	30.628.20	30.628.20	-167.10 0.00	30.628.20	Used	4 Series 5 Series	Commercial Commercial	
17	Jan - 23	Dec - 19	7.629.21	6.941.92	6.941.92	0.00	Used	5 Series 1 Series	Private	
18	Jan - 23	Oct - 20	25,251,46	23,453,18	18.144.35		New	3 Series	Commercial	
19	Feb - 23	Apr - 21	31.187.72	16.044.35	-103.71	16.148.06	New	3 Series	Commercial	
20	Feb - 23	Mar - 20	48.722.62	47.174.73	39.453.63	7.721.10	New	2 Series	Commercial	
21	Feb - 23	Mar - 21	20.145.31	19.558.93	13.753.59	5,805,34	Used	2 Series	Commercial	
22	Feb - 23	Oct - 21	16.717.00	15.143.34	6.414.32		Used	2 Series	Private	
23	Feb - 23	Jan - 22	20.586.03	19.915.52	18.193.24	1,722,28	Used	5 Series	Private	
24	Feb - 23	Oct - 20	77.802.01	28.664.56	-120.51	28.785.07	New	X5 Series	Commercial	
25	Feb - 23	July - 20	38,108,88	35,763,11	24,370,02	11,393.09	Used	7 Series	Commercial	
26	Mar - 23	Mav - 21	7.202.10	6.924.46	6.924.46		Used	3 Series	Private	
27	Mar - 23	Dec - 21	118.707.53	111.217.67	90.390.90	20.826.77	New	X6 Series	Commercial	
28	Mar - 23	June - 21	69.180.04	67.613.16	55.284.64	12.328.52	New	X5 Series	Commercial	
29	Mar - 23	Feb - 21	31.242.26	28.747.12	23.262.58	5.484.54	Used	5 Series	Commercial	
30	Apr - 23	Mav - 21	8.222.56	7.372.23	5.058.23	2.314.00	Used	5 Series	Private	
31	Apr - 23	Sept - 20	13.449.27	2.476.03	2.159.02	317.01	Used	2 Series	Private	
32	Apr - 23	Apr - 21	58.977.54	54.687.97	54.687.97	0.00	New	7 Series	Commercial	
33	Mav - 23	Feb - 22	36.272.97	33.372.11	19.078.96	14.293.15	Used	X4 Series	Commercial	
34	Mav - 23	Mar - 20	17.372.23	15.340.72	11.021.51	4.319.21	Used	MINI	Commercial	
35	Mav - 23	Nov - 20	31.996.75	29.488.60	29.488.60	0.00	Used	7 Series	Commercial	
36	Mav - 23	Apr - 20	29.011.76	25.890.10	22.184.87	3.705.23	Used	5 Series	Private	
37	Mav - 23	Sept - 20	28.858.27	25.828.42	16.593.76	9.234.66	Used	X6 Series	Commercial	









Reporting Date: June 09, 2023 Payment Date: June 20, 2023

Period No.: 13

Monthly Period: May, 2023

Interest Period: May 22, 2023 to June 20, 2023

= 29 days

### 9. Defaulted Amount & Recovery Amount - Loan Level Data

Applicable only if loans have defaulted. Does not include defaulted amounts less than 10.00 EUR.

	Month / Year of Default	Month / Year of Loan Origination	Initial Principal Balance (in EUR)	Principal Balance of Loan at Default (in EUR)	Recovery Total (in EUR)	Principal Balance End of Period (in EUR)	Object Type (new / used)	Vehicle Series	Customer Type (private / commercial)	Out of Deal (Month / Year)
38	Mav - 23	Nov - 21	33.461.49	32.022.20	0.00	32.022.20	Used	7 Series	Commercial	
39	Jan - 23	June - 21	2.273.27	340.63	123.12	217.51	Used	3 Series	Private	Jan - 23
40	Nov - 22	Mav - 20	23.263.11	22.848.41	21.725.48	1.122.93	Used	7 Series	Commercial	Feb - 23
41	Jan - 23	Apr - 20	19.194.02	18.353.96	15.972.69	2.381.27	Used	5 Series	Commercial	Mar - 23
42	Jan - 23	Jan - 22	61.989.55	58.787.11	39.493.34	19.293.77	New	1 Series	Private	Apr - 23
43	Jan - 23	Apr - 20	25.854.91	24.838.38	13.917.54	10.920.84	Used	3 Series	Commercial	Apr - 23
44	Feb - 23	Jan - 22	14.589.16	13.786.67	12.403.50	1.383.17	Used	1 Series	Commercial	May - 23
45	Feb - 23	Julv - 21	29.886.33	28.125.51	26.144.23	1.981.28	Used	5 Series	Commercial	May - 23
46	Mav - 23	Dec - 21	23.364.66	270.05	74.84	195.21	Used	3 Series	Private	May - 23









**Monthly Investor Report** 

Reporting Date: June 09, 2023 Payment Date: June 20, 2023

Period No.: 13

Monthly Period: May, 2023

Interest Period: May 22, 2023 to June 20, 2023

= 29 days

### 10. Outstanding Note Balance

1. Note Balance	ice All Notes		Class B	
Initial Note Information				
ISIN code		XS2464345656	XS2464377345	
Currency		EUR	EUR	
Legal final maturity		May 2030	May 2030	
Rating (Fitch   Moody's   S&P   DBRS)		AAA I Aaa I N/A I N/A	N/A I	
Initial notes aggregate principal outstanding balance in EUR	828,700,000.00	750,000,000.00	78,700,000.00	
Nominal amount per note in EUR		100,000.00	100,000.00	
Initial number of notes per class in EUR		7,500	787	
Current Note Information				
Notes aggregate principal outstanding balance in EUR - BoP	828,700,000.00	750,000,000.00	78,700,000.00	
Available distribution amount in EUR	36,550,694.89			
Redemption per class in EUR		29,225,265.04	0,00	
Redemption per note in EUR		, 3,89 <sup>6</sup> .70	0.00	
Notes aggregate principal outstanding balance in EUR - EoP	799,474,734.96	720,774,734.96	78,700,000.00	
Current pool factor		0.96	1.00	

2. Payments to Investor per Note	Class A	Class B	
Interest Type	Floating Rate	Fixed Rate	
Reference Rate	1M_EURIBOR	NONE	
Actual Interest Rate	3.152%	NONE	
Spread	0.60%	0.00%	
Coupon	3.752%	1.00%	
Day count fraction	Actual/360	Actual/360	
Interest days	29 days	29 days	
Principal outstanding per note in EUR - BoP	100,000.00	100,000.00	
Principal repayment per note in EUR	3,896.70	0.00	
Principal outstanding per note in EUR - EoP	96,103.30	100,000.00	
Interest payment per Note in EUR	302.24	80.56	









Reporting Date: June 09, 2023 Payment Date: June 20, 2023

Period No.: 13

Monthly Period: May, 2023

Interest Period: May 22, 2023 to June 20, 2023 = 29 days

#### 10. Outstanding Note Balance

3. Credit Enhancement	Initial Period (in EUR)	Initial CE (in %)	Current Period (in EUR)	Current CE (in %)
Class A	750,000,000.00	10.10	720,774,734.96	10.60
Class B	78,700,000.00	0.60	78,700,000.00	0.77
Cash Reserve (+ Overcollateralisation)	4,995,000.00	0.00	6,127,793.09	0.00

BMW Bank GmbH complies with the retention requirement of a material net economic interest in accordance with article 6 of the Securitisation Regulation. A minimum of 5.0% of the net economic interest will be retained on an ongoing basis in form of retention of the Class B Notes and Subordinated Loan.

#### 4. Clean-Up Call Option

If the aggregate outstanding principal balance has been reduced to less than 10% of the aggregate outstanding principal balance at the Issue Date, the seller will have the option under the receivables purchase Agreement to acquire all outstanding purchased receivables.

Aggregate outstanding principal balance at end of period (in EUR) 800,607,528.05

Clean-Up option exercisable No









Reporting Date: June 09, 2023 Payment Date: June 20, 2023

Period No.: 13

Monthly Period: May, 2023

Interest Period: May 22, 2023 to June 20, 2023

= 29 days

#### 11. Original Principal Balance

Initial Portfolio as of origination of contract

Group (in EUR) (by Original Principal Balance)	Original Principal Balance (in EUR)	Original Principal Balance (in % of total)	Number of Contracts	Number of Contracts (in % of total)
0.00 - 5,000.00	3,468,752.63	0.36	882	2.14
5.000,01 - 10.000,00	37,025,988.67	3.81	4,637	11.23
10.000,01 - 15.000,00	96,717,364.23	9.94	7,631	18.48
15.000,01 - 20.000,00	135,604,034.99	13.94	7,725	18.70
20.000,01 - 25.000,00	137,735,517.93	14.16	6,129	14.84
25.000,01 - 30.000,00	125,934,336.90	12.94	4,582	11.09
30.000,01 - 35.000,00	102,090,605.63	10.49	3,150	7.63
35.000,01 - 40.000,00	77,542,541.20	7.97	2,071	5.01
40.000,01 - 45.000,00	56,702,324.29	5.83	1,337	3.24
45.000,01 - 50.000,00	40,499,171.39	4.16	853	2.07
50.000,01 - 55.000,00	30,101,767.74	3.09	575	1.39
55.000,01 - 60.000,00	22,687,724.59	2.33	394	0.95
> 60.000,00	106,874,703.08	10.98	1,335	3.23
Total	972,984,833.27	100.00	41,301	100.00

 Average:
 23,558.39

 Min:
 692.47

 Max:
 319,962.44







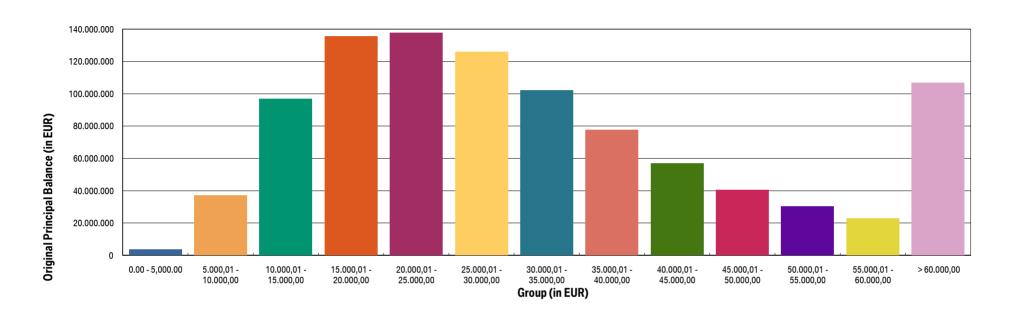


Reporting Date: June 09, 2023 Payment Date: June 20, 2023

Period No.: 13

Monthly Period: May, 2023

Interest Period: May 22, 2023 to June 20, 2023











**Monthly Investor Report** 

Reporting Date: June 09, 2023 Payment Date: June 20, 2023

Period No.: 13

Monthly Period: May, 2023

Interest Period: May 22, 2023 to June 20, 2023

= 29 days

### 12. Aggregate Principal Balance

Initial Portfolio

Group (in EUR)	Aggregate Principal Balance (in EUR)	Aggregate Principal Balance (in % of total)	Number of Contracts	Number of Contracts (in % of total)
0.00 - 5,000.00	8,786,964.09	1.06	2,589	6.27
5.000,01 - 10.000,00	53,150,401.46	6.41	6,933	16.79
10.000,01 - 15.000,00	102,333,494.29	12.35	8,209	19.88
15.000,01 - 20.000,00	126,331,831.22	15.24	7,262	17.58
20.000,01 - 25.000,00	121,290,486.44	14.64	5,421	13.13
25.000,01 - 30.000,00	103,861,541.80	12.53	3,800	9.20
30.000,01 - 35.000,00	78,250,962.58	9.44	2,420	5.86
35.000,01 - 40.000,00	55,576,066.77	6.71	1,492	3.61
40.000,01 - 45.000,00	39,891,872.72	4.81	943	2.28
45.000,01 - 50.000,00	28,225,512.49	3.41	597	1.45
50.000,01 - 55.000,00	22,552,878.74	2.72	430	1.04
55.000,01 - 60.000,00	16,685,301.04	2.01	291	0.70
> 60.000,00	71,762,665.74	8.66	914	2.21
Total	828,699,979.38	100.00	41,301	100.00

 Average:
 20,064.89

 Min:
 219.67

 Max:
 291,226.37







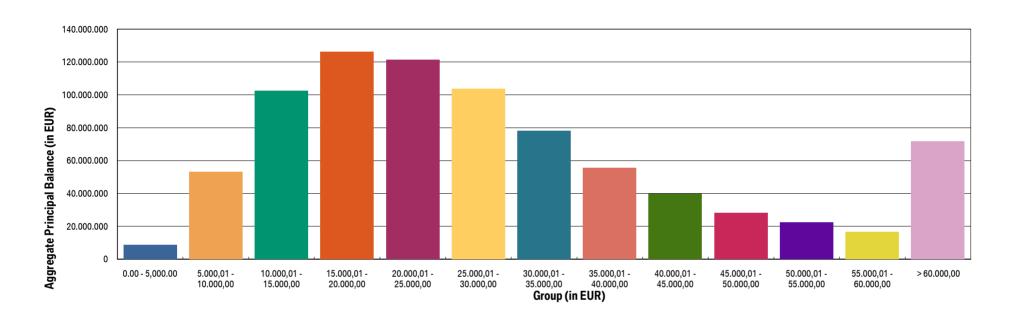


Reporting Date: June 09, 2023 Payment Date: June 20, 2023

Period No.: 13

Monthly Period: May, 2023

Interest Period: May 22, 2023 to June 20, 2023











Reporting Date: June 09, 2023 Payment Date: June 20, 2023

Period No.: 13

Monthly Period: May, 2023

Interest Period: May 22, 2023 to June 20, 2023 = 29 days

### 13. Aggregate Outstanding Principal Balance

Current Portfolio

Group (in EUR)	Aggregate Outstanding Principal Balance (in EUR)	Aggregate Outstanding Principal Balance (in % of total)	Number of Contracts	Number of Contracts (in % of total)
0.00 - 5,000.00	13,779,951.61	1.72	7,267	15.43
5.000,01 - 10.000,00	64,197,493.57	8.02	8,416	17.87
10.000,01 - 15.000,00	111,623,491.55	13.94	8,950	19.01
15.000,01 - 20.000,00	131,858,575.13	16.47	7,587	16.11
20.000,01 - 25.000,00	121,556,206.65	15.18	5,440	11.55
25.000,01 - 30.000,00	94,426,590.62	11.79	3,454	7.34
30.000,01 - 35.000,00	66,144,576.44	8.26	2,050	4.35
35.000,01 - 40.000,00	46,795,258.99	5.84	1,253	2.66
40.000,01 - 45.000,00	31,530,879.83	3.94	746	1.58
45.000,01 - 50.000,00	24,928,155.38	3.11	527	1.12
50.000,01 - 55.000,00	18,189,902.63	2.27	348	0.74
55.000,01 - 60.000,00	15,394,114.25	1.92	268	0.57
> 60.000,00	60,182,331.40	7.52	781	1.66
Total	800,607,528.05	100.00	47,087	100.00

WA: 17,002.73
Min: 0.00
Max: 291,235.65





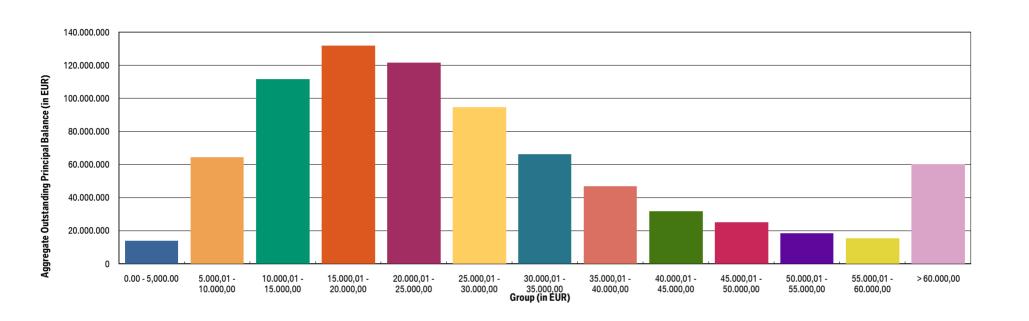




Reporting Date: June 09, 2023 Payment Date: June 20, 2023

Period No.: 13

Monthly Period: May, 2023 Interest Period: May 22, 2023 to June 20, 2023











Reporting Date: June 09, 2023 Payment Date: June 20, 2023

Period No.: 13

Monthly Period: May, 2023 Interest Period: May 22, 2023 to June 20, 2023

= 29 days

### 14. Down Payments

Current Portfolio

Group (in EUR)	Aggregate Principal Balance (in EUR)	Aggregate Principal Balance (in % of total)	Number of Contracts	Number of Contracts (in % of total)
No Down Payment	174,688,782.37	21.82	11,511	24.45
<=1000	9,791,922.68	1.22	795	1.69
1.000,01 - 2.000,00	29,177,155.27	3.64	2,180	4.63
2.000,01 - 3.000,00	42,540,304.29	5.31	3,138	6.66
3.000,01 - 4.000,00	38,690,436.44	4.83	2,792	5.93
4.000,01 - 5.000,00	78,658,025.26	9.82	4,825	10.25
5.000,01 - 6.000,00	39,075,233.81	4.88	2,479	5.26
6.000,01 - 7.000,00	33,720,069.00	4.21	2,024	4.30
7.000,01 - 8.000,00	37,511,021.06	4.69	2,235	4.75
8.000,01 - 9.000,00	21,194,784.26	2.65	1,188	2.52
9.000,01 - 10.000,00	74,058,774.12	9.25	3,929	8.34
10.000,01 - 11.000,00	12,639,046.44	1.58	682	1.45
11.000,01 - 12.000,00	20,637,338.93	2.58	1,050	2.23
12.000,01 - 13.000,00	15,171,433.66	1.89	777	1.65
13.000,01 - 14.000,00	12,258,277.09	1.53	571	1.21
14.000,01 - 15.000,00	38,539,353.48	4.81	1,852	3.93
> 15.000,00	122,255,569.89	15.27	5,059	10.74
Total	800,607,528.05	100.00	47,087	100.00

Minimum Down Payment: 15.43

Maximum Down Payment: 150,000.00

Average Down Payment: 6,979.33

Average Down Payment (customers 9,237.56

that made a Down Payment)









**Monthly Investor Report** 

Reporting Date: June 09, 2023 Payment Date: June 20, 2023

Period No.: 13

Monthly Period: May, 2023

Interest Period: May 22, 2023 to June 20, 2023

= 29 days

#### 15. Borrower Concentration

Current Portfolio

Borrower (Top 20)	Aggregate Outstanding Principal Balance (in EUR)	Aggregate Outstanding Principal Balance (in % of total)	Number of Contracts	Number of Contracts (in % of total)
1	443,696.62	0.06	42	0.09
2	406,822.52	0.05	9	0.02
3	352,756.41	0.04	6	0.01
4	330,358.09	0.04	2	0.00
5	319,203.17	0.04	12	0.03
6	287,828.26	0.04	1	0.00
7	280,717.94	0.04	2	0.00
8	277,184.53	0.03	2	0.00
9	274,681.21	0.03	1	0.00
10	253,391.90	0.03	5	0.01
11	246,063.44	0.03	5	0.01
12	236,168.29	0.03	7	0.01
13	211,606.42	0.03	2	0.00
14	208,787.94	0.03	1	0.00
15	200,349.41	0.03	5	0.01
16	189,633.46	0.02	6	0.01
17	178,292.79	0.02	3	0.01
18	178,285.30	0.02	2	0.00
19	169,651.34	0.02	3	0.01
20	164,448.39	0.02	10	0.02
Total	5,209,927.43	0.65	126	0.27

Total Portfolio Balance	800,607,528.05









Reporting Date: June 09, 2023 Payment Date: June 20, 2023

Period No.: 13

Monthly Period: May, 2023

Interest Period: May 22, 2023 to June 20, 2023 = 29 days

### 16. Geographical Distribution

#### **Initial Portfolio**

Post code area	Aggregate Principal Balance (in EUR)	Aggregate Principal Balance (in % of total)	Number of Contracts	Number of contracts (in % of total)
post code area 0	42,592,070.70	5.14	2,094	5.07
post code area 1	51,357,924.58	6.20	2,327	5.63
post code area 2	79,328,562.42	9.57	3,877	9.39
post code area 3	73,042,095.70	8.81	3,836	9.29
post code area 4	107,617,066.46	12.99	5,291	12.81
post code area 5	100,112,910.83	12.08	5,036	12.19
post code area 6	98,532,624.20	11.89	4,923	11.92
post code area 7	94,860,707.88	11.45	4,984	12.07
post code area 8	109,651,823.36	13.23	5,258	12.73
post code area 9	71,604,193.25	8.64	3,675	8.90
Total	828,699,979.38	100.00	41,301	100.00









Reporting Date: June 09, 2023 Payment Date: June 20, 2023

Period No.: 13

Monthly Period: May, 2023 Interest Period: May 22, 2023 to June 20, 2023

= 29 days

### 16. Geographical Distribution

#### Current Portfolio

Post code area	Aggregate Outstanding Principal Balance (in EUR)	Aggregate Outstanding Principal Balance (in % of total)	Number of Contracts	Number of Contracts (in % of total)
post code area 0	41,913,733.03	5.24	2,467	5.24
post code area 1	50,204,241.72	6.27	2,675	5.68
post code area 2	76,413,448.63	9.54	4,432	9.41
post code area 3	70,674,426.90	8.83	4,364	9.27
post code area 4	102,023,481.98	12.74	5,963	12.66
post code area 5	95,460,085.91	11.92	5,661	12.02
post code area 6	97,604,732.01	12.19	5,749	12.21
post code area 7	92,368,972.39	11.54	5,660	12.02
post code area 8	104,228,592.82	13.02	5,905	12.54
post code area 9	69,547,769.58	8.69	4,189	8.90
post code area Others	168,043.08	0.02	22	0.05
Total	800,607,528.05	100.00	47,087	100.00







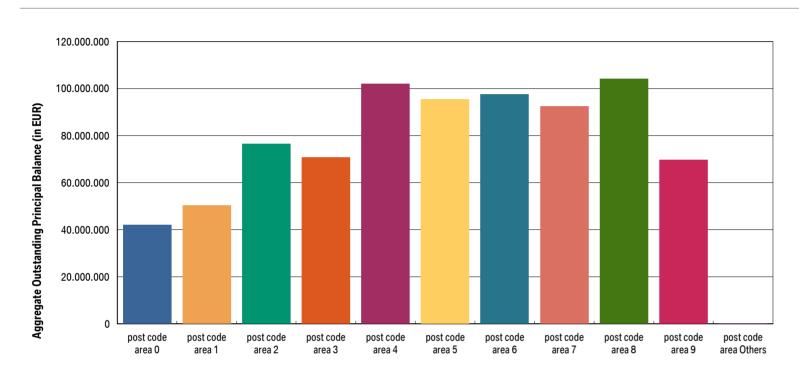


Reporting Date: June 09, 2023 Payment Date: June 20, 2023

Period No.: 13

Monthly Period: May, 2023

Interest Period: May 22, 2023 to June 20, 2023













Reporting Date: June 09, 2023 Payment Date: June 20, 2023

Period No.: 13

Monthly Period: May, 2023

Interest Period: May 22, 2023 to June 20, 2023

= 29 days

### 17. Car Type & Customer Group

#### Initial Portfolio

Car Type	Aggregate Principal Balance (in EUR)	Aggregate Principal Balance (in % of total)	Number of Contracts	Number of Contracts (in % of total)
New	353,243,188.04	42.63	12,949	31.35
Used	475,456,791.34	57.37	28,352	68.65
Total	828,699,979.38	100.00	41,301	100.00

Customer Group	Aggregate Principal Balance (in EUR)	Aggregate Principal Balance (in % of total)	Number of Contracts	Number of Contracts (in % of total)
Commercial	227,906,404.70	27.50	7,732	18.72
Private Individual	600,793,574.68	72.50	33,569	81.28
Total	828,699,979.38	100.00	41,301	100.00









Reporting Date: June 09, 2023 Payment Date: June 20, 2023

Period No.: 13

Monthly Period: May, 2023

Interest Period: May 22, 2023 to June 20, 2023

= 29 days

### 17. Car Type & Customer Group

#### Current Portfolio

Car Type	Aggregate Outstanding Principal Balance (in EUR)	Aggregate Outstanding Principal Balance (in % of total)	Number of Contracts	Number of Contracts (in % of total)
New	354,346,944.01	44.26	15,088	32.04
Used	446,260,584.04	55.74	31,999	67.96
Total	800,607,528.05	100.00	47,087	100.00

Customer Group	Aggregate Outstanding Principal Balance (in EUR)	Aggregate Outstanding Principal Balance (in % of total)	Number of Contracts	Number of Contracts (in % of total)
Commercial	223,999,011.67	27.98	8,957	19.02
Private Individual	576,608,516.38	72.02	38,130	80.98
Total	800,607,528.05	100.00	47,087	100.00









Reporting Date: June 09, 2023 Payment Date: June 20, 2023

Period No.: 13

Monthly Period: May, 2023 Interest Period: May 22, 2023 to June 20, 2023

= 29 days

### 18. Delinquencies

#### Initial Portfolio

Days past due	Aggregate Principal Balance (in EUR)	Aggregate Principal Balance (in % of total)	Number of Contracts	Number of Contracts (in % of total)
1 - 30	0.00	0.00	0	0.00
31 - 60	0.00	0.00	0	0.00
61 - 90	0.00	0.00	0	0.00
91 - 120	0.00	0.00	0	0.00
> 120	0.00	0.00	0	0.00
Total	0.00	0.00	0	0.00

#### **Current Portfolio**

Days past due	Aggregate Outstanding Principal Balance (in EUR)	Aggregate Outstanding Principal Balance (in % of total)	Number of Contracts	Number of Contracts (in % of total)
1 - 30	9,018,979.29	1.13	455	0.97
31 - 60	696,824.31	0.09	34	0.07
61 - 90	556,882.55	0.07	24	0.05
91 - 120	152,674.12	0.02	6	0.01
> 120	287,905.80	0.04	14	0.03
Total	10,713,266.07	1.34	533	1.13









Reporting Date: June 09, 2023 Payment Date: June 20, 2023

Period No.: 13

Monthly Period: May, 2023

Interest Period: May 22, 2023 to June 20, 2023

= 29 days

### 18a. Delinquencies Analysis

Monthly Period	Performing (in EUR)	31-60 days past due (in EUR)	61-90 days past due (in EUR)	91-120 days past due (in EUR)	>120 days past due (in EUR)
May - 22	808,346,340.08	0.00	0.00	0.00	0.00
June - 22	806,261,087.38	113,498.64	0.00	0.00	0.00
July - 22	805,298,253.18	120,327.09	113,498.64	0.00	0.00
Aug - 22	804,637,168.82	194,333.75	30,628.20	76,661.87	0.00
Sept - 22	805,016,629.08	347,969.67	115,188.06	30,628.20	63,449.86
Oct - 22	805,868,282.50	315,143.34	239,033.41	67,036.02	39,979.67
Nov - 22	802,522,008.63	498,898.44	97,108.76	118,259.40	48,731.82
Dec - 22	803,256,904.18	428,843.09	242,716.75	60,094.64	96,321.83
Jan - 23	803,066,989.88	416,018.93	241,529.63	174,902.54	47,360.36
Feb - 23	803,816,942.03	341,729.53	242,605.40	57,308.36	109,035.85
Mar - 23	795,559,183.69	656,613.74	215,976.70	172,570.84	88,624.36
Apr - 23	798,838,203.20	1,043,833.83	307,839.77	124,408.50	202,348.97
May - 23	798,913,241.27	696,824.31	556,882.55	152,674.12	287,905.80









Reporting Date: June 09, 2023 Payment Date: June 20, 2023

Period No.: 13

Monthly Period: May, 2023

Interest Period: May 22, 2023 to June 20, 2023 = 29 days

### 19. Seasoning

Initial Portfolio

Group (in months)	Aggregate Principal Balance (in EUR)	Aggregate Principal Balance (in % of total)	Number of Contracts	Number of Contracts (in % of total)
<= 6	234,141,092.14	28.25	9,757	23.62
> 6 - <= 12	242,922,880.74	29.31	11,832	28.65
> 12 - <= 24	310,058,611.35	37.42	17,189	41.62
> 24 - <= 36	40,519,309.75	4.89	2,446	5.92
> 36 - <= 42	1,058,085.40	0.13	77	0.19
> 42 - <= 48	0.00	0.00	0	0.00
> 48 - <= 53	0.00	0.00	0	0.00
> 53	0.00	0.00	0	0.00
Total	828,699,979.38	100.00	41,301	100.00

WA Seasoning (in months): 12.07
Min (in months): 2.00
Max (in months): 39.00









Reporting Date: June 09, 2023 Payment Date: June 20, 2023

Period No.: 13

Monthly Period: May, 2023

Interest Period: May 22, 2023 to June 20, 2023

= 29 days

### 19. Seasoning

Current Portfolio

Group (in months)	Aggregate Outstanding Principal Balance (in EUR)	Aggregate Outstanding Principal Balance (in % of total)	Number of Contracts	Number of Contracts (in % of total)
<= 6	18,705,419.20	2.34	686	1.46
> 6 - <= 12	61,059,703.28	7.63	2,489	5.29
> 12 - <= 24	425,622,055.59	53.16	23,070	48.99
> 24 - <= 36	263,645,647.48	32.93	17,786	37.77
> 36 - <= 42	26,668,629.00	3.33	2,626	5.58
> 42 - <= 48	3,870,143.45	0.48	320	0.68
> 48 - <= 53	1,035,930.05	0.13	110	0.23
> 53	0.00	0.00	0	0.00
Total	800,607,528.05	100.00	47,087	100.00

WA Seasoning (in months): 22.42
Min (in months): 3.00
Max (in months): 52.00









**Monthly Investor Report** 

Reporting Date: June 09, 2023 Payment Date: June 20, 2023

Period No.: 13

Monthly Period: May, 2023

Interest Period: May 22, 2023 to June 20, 2023 = 29 days

### 20. Remaining Term

#### **Initial Portfolio**

Group (in months)	Aggregate Principal Balance (in EUR)	Aggregate Principal Balance (in % of total)	Number of Contracts	Number of Contracts (in % of total)
<= 6	4,873,281.28	0.59	667	1.61
> 6 - <= 12	28,512,625.86	3.44	2,364	5.72
> 12 - <= 24	168,513,531.77	20.33	10,463	25.33
> 24 - <= 36	257,862,147.29	31.12	12,603	30.51
> 36 - <= 42	121,200,606.27	14.63	5,625	13.62
> 42 - <= 48	104,153,699.30	12.57	4,326	10.47
> 48 - <= 53	63,126,724.74	7.62	2,435	5.90
> 53	80,457,362.87	9.71	2,818	6.82
Total	828,699,979.38	100.00	41,301	100.00

WA Remaining Term (in months): 34.44
Min (in months): 3.00
Max (in months): 60.00









### **Monthly Investor Report**

Reporting Date: June 09, 2023 Payment Date: June 20, 2023

Period No.: 13

Monthly Period: May, 2023

Interest Period: May 22, 2023 to June 20, 2023

= 29 days

### 20. Remaining Term

Current Portfolio

Group (in months)	Aggregate Outstanding Principal Balance (in EUR)	Aggregate Outstanding Principal Balance (in % of total)	Number of Contracts	Number of Contracts (in % of total)
<= 6	67,568,953.74	8.44	8,617	18.30
> 6 - <= 12	80,597,129.83	10.07	5,665	12.03
> 12 - <= 24	238,675,375.86	29.81	14,024	29.78
> 24 - <= 36	235,548,334.91	29.42	11,779	25.02
> 36 - <= 42	87,944,960.95	10.98	3,676	7.81
> 42 - <= 48	66,013,823.02	8.25	2,522	5.36
> 48 - <= 53	17,832,424.42	2.23	593	1.26
> 53	6,426,525.32	0.80	211	0.45
Total	800,607,528.05	100.00	47,087	100.00

WA Remaining Term (in months): 25.15
Min (in months): 0.00
Max (in months): 57.00







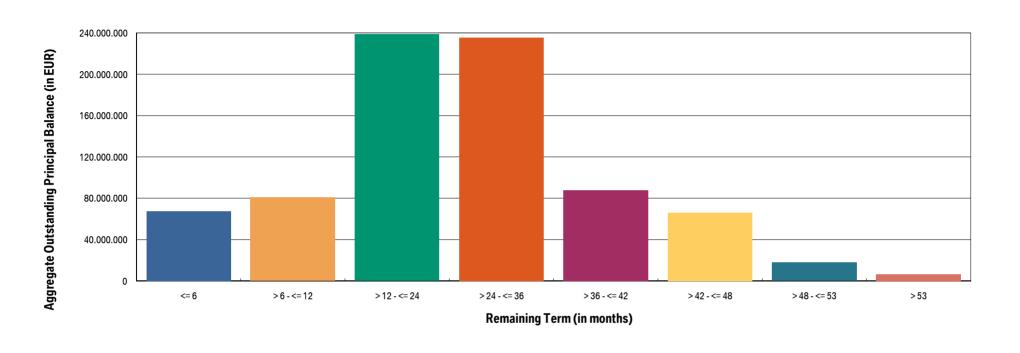


Reporting Date: June 09, 2023 Payment Date: June 20, 2023

Period No.: 13

Monthly Period: May, 2023

Interest Period: May 22, 2023 to June 20, 2023











### **Monthly Investor Report**

Reporting Date: June 09, 2023 Payment Date: June 20, 2023

Period No.: 13

Monthly Period: May, 2023

Interest Period: May 22, 2023 to June 20, 2023

= 29 days

### 21. Original Term

Initial Portfolio

Group (in months)	Aggregate Principal Balance (in EUR)	Aggregate Principal Balance (in % of total)	Number of Contracts	Number of Contracts (in % of total)
<= 6	0.00	0.00	0	0.00
> 6 - <= 12	186,659.27	0.02	70	0.17
> 12 - <= 24	27,587,012.48	3.33	2,814	6.81
> 24 - <= 36	334,249,255.64	40.33	17,665	42.77
> 36 - <= 42	5,910,515.07	0.71	377	0.91
> 42 - <= 48	156,867,316.52	18.93	7,791	18.86
> 48 - <= 53	12,656,144.98	1.53	634	1.54
> 53	291,243,075.42	35.14	11,950	28.93
Total	828,699,979.38	100.00	41,301	100.00

WA Original Term (in months): 46.50
Min (in months): 12.00
Max (in months): 96.00









**Monthly Investor Report** 

Reporting Date: June 09, 2023 Payment Date: June 20, 2023

Period No.: 13

Monthly Period: May, 2023

Interest Period: May 22, 2023 to June 20, 2023

= 29 days

### 21. Original Term

Current Portfolio

Group (in months)	Aggregate Outstanding Principal Balance (in EUR)	Aggregate Outstanding Principal Balance (in % of total)	Number of Contracts	Number of Contracts (in % of total)
<= 6	0.00	0.00	0	0.00
> 6 - <= 12	20,260.08	0.00	22	0.05
> 12 - <= 24	14,445,209.60	1.80	2,256	4.79
> 24 - <= 36	301,653,499.16	37.68	19,819	42.09
> 36 - <= 42	5,315,479.45	0.66	437	0.93
> 42 - <= 48	159,881,066.07	19.97	9,341	19.84
> 48 - <= 53	11,347,769.18	1.42	705	1.50
> 53	307,944,244.51	38.46	14,507	30.81
Total	800,607,528.05	100.00	47,087	100.00

WA Original Term (in months): 47.61
Min (in months): 12.00
Max (in months): 96.00









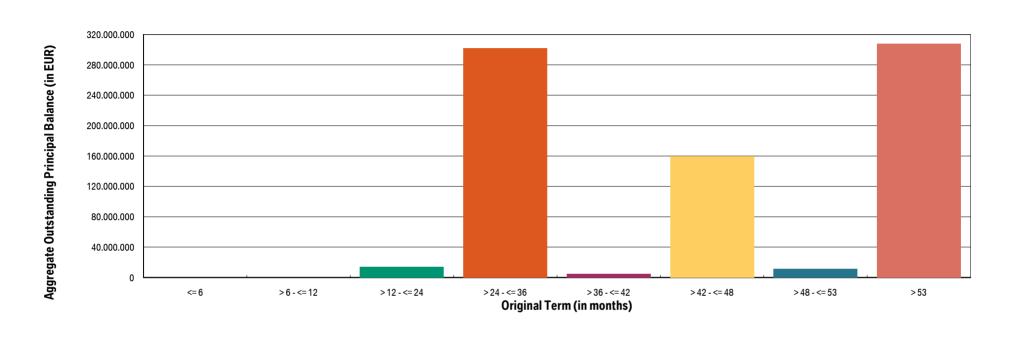
Reporting Date: June 09, 2023 Payment Date: June 20, 2023

Period No.: 13

Monthly Period: May, 2023

Interest Period: May 22, 2023 to June 20, 2023

= 29 days











**Monthly Investor Report** 

Reporting Date: June 09, 2023 Payment Date: June 20, 2023

Period No.: 13

Monthly Period: May, 2023

Interest Period: May 22, 2023 to June 20, 2023

= 29 days

### 22. Vehicle Class

Initial Portfolio

Group	Aggregate Principal Balance (in EUR)	Aggregate Principal Balance (in % of total)	Number of Contracts	Number of Contracts (in % of total)
BMW 1 Series	74,820,859.22	9.03	5,523	13.37
BMW 2 Series	65,783,236.39	7.94	3,622	8.77
BMW 3 Series	86,868,298.74	10.48	4,665	11.30
BMW 4 Series	44,600,162.47	5.38	1,706	4.13
BMW 5 Series	94,664,754.78	11.42	4,016	9.72
BMW 6 Series	6,374,275.25	0.77	217	0.53
BMW 7 Series	13,267,870.38	1.60	392	0.95
BMW 8 Series	7,417,895.61	0.90	98	0.24
BMW X1 Series	61,257,759.96	7.39	3,317	8.03
BMW X2 Series	13,963,155.25	1.68	595	1.44
BMW X3 Series	59,052,981.31	7.13	2,326	5.63
BMW X4 Series	21,675,300.78	2.62	746	1.81
BMW X5 Series	59,014,303.25	7.12	1,543	3.74
BMW X6 Series	19,053,698.79	2.30	447	1.08
BMW X7 Series	8,826,715.08	1.07	121	0.29
BMW Z Series	12,196,571.55	1.47	390	0.94
BMWi Series	7,968,610.31	0.96	314	0.76
MINI	105,403,569.95	12.72	6,734	16.30
Non BMW Group Models (incl. Motorcycles)	38,058,931.01	4.59	1,887	4.57
Other BMW Group (incl. Motorcycles)	28,431,029.30	3.43	2,642	6.40
Total	828,699,979.38	100.00	41,301	100.00









**Monthly Investor Report** 

Reporting Date: June 09, 2023 Payment Date: June 20, 2023

Period No.: 13

Monthly Period: May, 2023

Interest Period: May 22, 2023 to June 20, 2023

= 29 days

#### 22. Vehicle Class

Group	Aggregate Outstanding Principal Balance (in EUR)	Aggregate Outstanding Principal Balance (in % of total)	Number of Contracts	Number of Contracts (in % of total)
BMW 1 Series	68,496,732.26	8.56	6,105	12.97
BMW 2 Series	62,464,417.22	7.80	4,163	8.84
BMW 3 Series	84,103,711.63	10.50	5,259	11.17
BMW 4 Series	43,042,907.43	5.38	1,932	4.10
BMW 5 Series	89,282,841.38	11.15	4,546	9.65
BMW 6 Series	6,141,873.19	0.77	255	0.54
BMW 7 Series	12,457,461.53	1.56	418	0.89
BMW 8 Series	6,900,324.53	0.86	109	0.23
BMW X1 Series	60,513,906.96	7.56	3,876	8.23
BMW X2 Series	14,997,590.88	1.87	759	1.61
BMW X3 Series	59,799,145.68	7.47	2,713	5.76
BMW X4 Series	22,373,362.07	2.79	881	1.87
BMW X5 Series	58,360,317.99	7.29	1,753	3.72
BMW X6 Series	18,229,227.28	2.28	494	1.05
BMW X7 Series	8,236,794.83	1.03	139	0.30
BMW Z Series	12,036,094.25	1.50	453	0.96
BMWi Series	8,150,657.48	1.02	398	0.85
MINI	102,901,827.72	12.85	7,876	16.73
Non BMW Group Models (incl. Motorcycles)	36,070,974.30	4.51	2,084	4.43
Other BMW Group (incl. Motorcycles)	26,047,359.44	3.25	2,874	6.10
Total	800,607,528.05	100.00	47,087	100.00









Reporting Date: June 09, 2023 Payment Date: June 20, 2023

Period No.: 13

Monthly Period: May, 2023

Interest Period: May 22, 2023 to June 20, 2023

= 29 days

### 23. Payment Type

#### Initial Portfolio:

Group	Aggregate Principal Balance (in EUR)	Aggregate Principal Balance (in % of total)	Number of Contracts	Number of Contracts (in % of total)
Direct debit	827,460,604.21	99.85	41,245	99.86
Self payment	1,239,375.17	0.15	56	0.14
Total	828,699,979.38	100.00	41,301	100.00

Group	Aggregate Outstanding Principal Balance (in EUR)	Aggregate Outstanding Principal Balance (in % of total)	Number of Contracts	Number of Contracts (in % of total)
Direct debit	797,032,732.21	99.55	46,900	99.60
Self payment	3,574,795.84	0.45	187	0.40
Total	800,607,528.05	100.00	47,087	100.00









**Monthly Investor Report** 

Reporting Date: June 09, 2023 Payment Date: June 20, 2023

Period No.: 13

Monthly Period: May, 2023

Interest Period: May 22, 2023 to June 20, 2023

= 29 days

### 24. Interest Rates

		Weighted Average Nominal Interest Rate (in %)
Aggregate Principal Balance (Initial)	828,699,979.38	3.04
Aggregate Outstanding Principal Balance	800,607,528.05	3.08









**Monthly Investor Report** 

Reporting Date: June 09, 2023 Payment Date: June 20, 2023

Period No.: 13

Monthly Period: May, 2023

Interest Period: May 22, 2023 to June 20, 2023 = 29 days

### 25. Credit Type

#### Initial Portfolio

Credit Type	Aggregate Principal Balance (in EUR)	Aggregate Principal Balance (in % of total)	Number of Contracts	Number of Contracts (in % of total)
Balloon	822,713,113.07	99.28	40,322	97.63
Equal Instalment Loan	5,986,866.31	0.72	979	2.37
Total	828,699,979.38	100.00	41,301	100.00

Credit Type	Aggregate Outstanding Principal Balance (in EUR)	Aggregate Outstanding Principal Balance (in % of total)	Number of Contracts	Number of Contracts (in % of total)
Balloon	795,936,640.35	99.42	46,086	97.87
Equal Instalment Loan	4,670,887.70	0.58	1,001	2.13
Total	800,607,528.05	100.00	47,087	100.00









**Monthly Investor Report** 

Reporting Date: June 09, 2023 Payment Date: June 20, 2023

Period No.: 13

Monthly Period: May, 2023

Interest Period: May 22, 2023 to June 20, 2023

= 29 days

### 26. Contracts per Customer

#### Initial Portfolio

Group	Aggregate Principal Balance (in EUR)	Aggregate Principal Balance (in % of total)	Number of Contracts	Number of Contracts (in % of total)
1	800,321,789.47	96.58	40,236	97.42
2 - 4	24,699,630.97	2.98	927	2.24
5 - 7	1,792,848.78	0.22	52	0.13
8 - 10	160,681.85	0.02	9	0.02
>10	1,725,028.31	0.21	77	0.19
Total	828,699,979.38	100.00	41,301	100.00

Group	Aggregate Principal Balance (in EUR)	Aggregate Principal Balance (in % of total)	Number of Contracts	Number of Contracts (in % of total)
1	772,290,636.43	96.46	45,854	97.38
2 - 4	24,991,354.12	3.12	1,094	2.32
5 - 7	1,991,366.80	0.25	66	0.14
8 - 10	571,270.91	0.07	19	0.04
> 10	762,899.79	0.10	54	0.11
Total	800,607,528.05	100.00	47,087	100.00









Reporting Date: June 09, 2023 Payment Date: June 20, 2023

Period No.: 13

Monthly Period: May, 2023 Interest Period: May 22, 2023 to June 20, 2023

= 29 days

#### 27. Amortisation

Initial Portfolio

Period	Principal Balance (in EUR)
	828,699,979.38
1	817,669,491.44
2	806,609,774.67
3	794,847,846.85
4	782,960,636.67
5	771,109,973.99
6	758,369,082.47
7	745,493,936.73
8	732,629,307.02
9	719,679,230.97
10	707,169,858.34
11	689,071,929.28
12	671,466,255.44
13	654,061,171.79
14	635,703,948.96
15	617,714,922.17
16	598,081,709.11
17	577,964,001.46
18	557,069,185.42
19	536,868,053.88
20	516,576,829.66
21	496,841,257.58
22	480,950,125.98
23	464,446,075.72
24	446,077,545.88
25	425,694,773.98
26	404,531,342.40
27	383,412,463.97
28	362,394,351.49
29	342,420,811.27
30	322,426,352.95

Period	Principal Balance in EUR	Reduction in EUR
	800,607,528.05	
1	778,095,218.82	22,512,309.23
2	758,255,385.16	19,839,833.66
3	736,565,375.70	21,690,009.46
4	714,216,119.47	22,349,256.23
5	691,439,989.74	22,776,129.73
6	668,924,593.27	22,515,396.47
7	646,491,613.83	22,432,979.44
8	624,412,876.66	22,078,737.17
9	606,825,370.01	17,587,506.65
10	587,830,259.98	18,995,110.03
11	566,473,100.27	21,357,159.71
12	542,790,531.73	23,682,568.54
13	518,210,117.23	24,580,414.50
14	494,499,039.93	23,711,077.30
15	470,688,480.28	23,810,559.65
16	447,744,586.00	22,943,894.28
17	424,667,028.43	23,077,557.57
18	403,567,986.38	21,099,042.05
19	378,457,835.12	25,110,151.26
20	357,432,261.77	21,025,573.35
21	338,548,647.95	18,883,613.82
22	322,305,773.83	16,242,874.12
23	304,793,923.31	17,511,850.52
24	287,981,946.41	16,811,976.90
25	270,763,817.24	17,218,129.17
26	252,354,920.22	18,408,897.02
27	234,399,263.64	17,955,656.58
28	216,203,990.27	18,195,273.37
29	195,002,101.21	21,201,889.06
30	176,641,703.17	18,360,398.04









Reporting Date: June 09, 2023 Payment Date: June 20, 2023

Period No.: 13

Monthly Period: May, 2023

Interest Period: May 22, 2023 to June 20, 2023

= 29 days

#### 27. Amortisation

Initial Portfolio

Initial Portfolio	
Period	Principal Balance (in EUR)
31	303,429,210.99
32	281,374,705.28
33	262,532,483.10
34	245,487,287.63
35	234,105,986.33
36	222,191,306.41
37	210,446,227.24
38	197,627,303.43
39	183,799,325.45
40	169,951,736.64
41	155,716,376.60
42	137,835,082.77
43	122,155,646.03
44	107,583,765.39
45	96,445,685.48
46	86,972,062.76
47	81,186,222.62
48	73,849,799.97
49	66,628,967.68
50	59,418,477.50
51	52,114,360.04
52	45,167,145.08
53	38,362,553.32
54	31,048,331.49
55	23,513,424.13
56	14,161,755.28
57	7,332,958.70
58	3,111.11
59	1,559.18
60	0.00

Period	Principal Balance in EUR	Reduction in EUR
31	158,966,935.57	17,674,767.60
32	144,962,899.54	14,004,036.03
33	133,654,570.85	11,308,328.69
34	125,188,714.85	8,465,856.00
35	115,263,682.32	9,925,032.53
36	105,282,791.62	9,980,890.70
37	95,370,158.51	9,912,633.11
38	85,199,902.67	10,170,255.84
39	76,116,413.95	9,083,488.72
40	67,107,566.53	9,008,847.42
41	58,009,235.89	9,098,330.64
42	48,932,059.25	9,077,176.64
43	38,138,986.03	10,793,073.22
44	29,680,380.59	8,458,605.44
45	21,410,509.57	8,269,871.02
46	18,394,964.16	3,015,545.41
47	15,108,815.49	3,286,148.67
48	12,440,357.18	2,668,458.31
49	9,745,898.76	2,694,458.42
50	7,691,344.64	2,054,554.12
51	5,896,702.03	1,794,642.61
52	4,675,504.25	1,221,197.78
53	3,139,702.54	1,535,801.71
54	2,218,357.06	921,345.48
55	1,557,609.01	660,748.05
56	485,290.20	1,072,318.81
57	0.00	485,290.20
58	0.00	0.00
59	0.00	0.00
60	0.00	0.00









## 28. Priority of Payments

#### All values in EUR

Available Distribution Amount	+	36,550,694.89
Taxes	-	0.00
Trustee Payment	-	0.00
Senior Expenses	-	229.13
Swap Net Payment	-	0.00
Class A Interest	-	2,266,800.00
Class B Interest	-	63,400.72
Cash Reserve	-	4,995,000.00
Principal Class A	-	29,225,265.04
Principal Class B	-	0.00
Swap Termination Event	-	0.00
Subordinated Loan Interest	-	0.00
Subordinated Loan Principal	-	0.00
Seller	-	0.00

Reporting Date: June 09, 2023 Payment Date: June 20, 2023

Period No.: 13

Monthly Period: May, 2023

Interest Period: May 22, 2023 to June 20, 2023

= 29 days









Reporting Date: June 09, 2023 Payment Date: June 20, 2023

Period No.: 13

Monthly Period: May, 2023

Interest Period: May 22, 2023 to June 20, 2023

= 29 days

#### 29. Transaction Costs

Cost Category (in EUR)	Class A	Class B	Subordinated Loan	Total
Senior Expenses				229.13
Interest accrued for the Period	2,266,800.00	63,400.72	20,730.36	2,350,931.08
Interest payments for the Period	2,266,800.00	63,400.72	0.00	2,330,200.72
Cumulative Interest Payments	15,321,075.00	867,895.73	158,424.34	16,347,395.07
Unpaid Interest for the Period	0.00	0.00	20,730.36	20,730.36
Cumulative Unpaid Interest	0.00	0.00	20,730.36	20,730.36









Reporting Date: June 09, 2023 Payment Date: June 20, 2023

Period No.: 13

Monthly Period: May, 2023

Interest Period: May 22, 2023 to June 20, 2023

= 29 days

### 30. Ratings

	Fitch	S&P	Moodys	DBRS
Notes - current ratings				
Class A	AAA	N/A	Aaa	N/A
Class B	N/A	N/A	N/A	N/A

			Fitch	S&P	Moodys	DBRS	Trigger Breached
<b>Transaction Parties -</b>	current ratings						
	BMW AG	long term	N/A	Α	A2	A high	no
		short term	N/A	A-1	P-1	N/A	no
Issuer Account Bank:	The Bank of New York Mellon	long term	AA	N/A	Aa1	N/A	no
		short term	F1+	N/A	P-1	N/A	no
Swap Provider:	Skandinaviska Enskilda Banken AB	long term	AA	N/A	Aa3	N/A	no
		short term	F1+	N/A	P-1	N/A	no

			Fitch	S&P	Moodys	DBRS
Transaction Parties -	required ratings					
	BMW AG	long term	BBB	N/A	Baa1	N/A
		short term	F2	N/A	P-2	N/A
Issuer Account Bank:	The Bank of New York Mellon	long term	Α	N/A	A2	N/A
		short term	F1	N/A	P-1	N/A
Swap Provider:	Skandinaviska Enskilda Banken AB	long term	Α	N/A	Baa1	N/A
		short term	F1	N/A	N/A	N/A









**Monthly Investor Report** 

### 31. Swap Counterparty Data

Swap Counterparty Data	
Swap counterparty provider	Skandinaviska Enskilda Banken AB (publ)
Swap termination event	No

Swap Data	
Swap type	Fixed floating interest rate swap
Notional amount (in EUR)	750,000,000.00
Fixed rate (in %)	0.7810
Floating rate (Euribor in %)	3.1520
Net swap payments (in EUR) (- from SPV / + to SPV)	1,416,208.33

Reporting Date: June 09, 2023 Payment Date: June 20, 2023

Period No.: 13

Monthly Period: May, 2023

Interest Period: May 22, 2023 to June 20, 2023

= 29 days