









Monthly Investor Report

Reporting Date: Sept 09, 2022 Payment Date: Sept 20, 2022

Period No.: 4

Monthly Period: Aug, 2022

Interest Period: Aug 22, 2022 to Sept 20, 2022

= 29 days

<u>Index</u>

- 1. Contact Information
- 2. Reporting Contact Details
- 3. Counterparty History & Noteworthy Transaction Events
- 4. Overview Dates
- 5. Deal Level Tests & Triggers
- 6. Portfolio Information
- 7. Reserves
- 8. Performance Data
- 9. Defaulted Amount & Recovery Amount
- 10. Defaulted Amount & Recovery Amount Loan Level Data
- 11. Outstanding Note Balance
- 12. Original Principal Balance
- 13. Aggregate Principal Balance
- 14. Aggregate Outstanding Principal Balance
- 15. Down Payments
- 16. Borrower Concentration
- 17. Geographical Distribution
- 18. Car Type & Customer Group
- 19. Delinguencies
- 20. Seasoning
- 21. Remaining Term
- 22. Original Term
- 23. Vehicle Class
- 24. Payment Type
- 25. Interest Rates
- 26. Credit Type
- 27. Contracts per Customer
- 28. Replenishment Conditions
- 29. Amortisation
- 30. Priority of Payments
- 31. Transaction Costs
- 32. Ratings
- 33. Swap Counterparty Data









Monthly Investor Report

1. Contact Information

Transaction Parties

Issuer:

Bavarian Sky S.A.

Compartment German Auto Loans 11

287-289 route d'Arlon

L-1150 Luxembourg

Luxembourg

Attn.: The Directors

LU-BavarianSky@intertrustgroup.com

+352 26 56 31 71

Corporate Administrator: Intertrust (Luxembourg) S.à r.l.

6, Rue Eugène Ruppert

L-2453 Luxembourg

Luxembourg

Attn.: BUO - Capital Markets

LU-BavarianSky@intertrustgroup.com

+352 26 44 91

Originator/Servicer: BMW Bank GmbH

Lilienthalallee 26 80939 Munich

Germany

Attn.: ABS Servicing Team abs.bmwgroup@bmw.de

Reporting Date: Sept 09, 2022 Payment Date: Sept 20, 2022

Period No.: 4

Monthly Period: Aug, 2022

Interest Period: Aug 22, 2022 to Sept 20, 2022









Monthly Investor Report

Reporting Date: Sept 09, 2022 Payment Date: Sept 20, 2022 4

Period No.:

Monthly Period: Aug, 2022

Interest Period: Aug 22, 2022 to Sept 20, 2022

= 29 days

1. Contact Information

Transaction Parties

Calculation Agent/Paying Agent

The Bank of New York Mellon

One Canada Square E14 5AL London **United Kingdom**

Attn.: BNYM Structured Finance Team 8

BNYM.Structured.Finance.Team.8@bnymellon.com

Trustee: BNY MELLON CORPORATE TRUSTEE SERVICES LIMITED

> One Canada Square E14 5AL London **United Kingdom**

Attn.: BNYM Structured Finance Team 8

BNYM.Structured.Finance.Team.8@bnymellon.com

Issuer Account Bank: The Bank of New York Mellon

Friedrich-Ebert-Anlage 49, Messeturm

60327 Frankfurt am Main

Germany

Attn.: BNYM Structured Finance Team 8

BNYM.Structured.Finance.Team.8@bnymellon.com









Monthly Investor Report

1. Contact Information

Transaction Parties

Data Trustee:

The Bank of New York Mellon

Friedrich-Ebert-Anlage 46, Messeturm

60327 Frankfurt am Main

Germany

Attn.: BNYM Structured Finance Team 8

BNYM.Structured.Finance.Team.8@bnymellon.com

Skandinaviska Enskilda Banken AB **Swap Counterparty:**

> Kungsträdgardsgatan 8 SE-106 40 Stockholm

Sweden

TDLegal@seb.de

Rating Agencies: FITCH RATINGS LTD

30 North Colonnade, Canary Wharf

E14 5GN London

United Kingdom

ABSsurveillance@fitchratings.com

MOODY'S INVESTORS SERVICE ESPAÑA SA

Principe de Vergara, 131 - 6 floor

28002 Madrid

Spain

monitor.abs@moodys.com

Reporting Date: Sept 09, 2022 Payment Date: Sept 20, 2022

Period No.:

Monthly Period: Aug, 2022

Interest Period: Aug 22, 2022 to Sept 20, 2022

= 29 days

4









Monthly Investor Report

2. Reporting Contact Details

Contact for Servicer Report (Portfolio related information in Investor Report)

Contact for Investor Reporting: BMW Bank GmbH

Lilienthalallee 26 80939 Munich Germany

Attn.: ABS Servicing Team abs.bmwgroup@bmw.de

Calculation Agent: The Bank of New York Mellon

One Canada Square E14 5AL London United Kingdom

BNYM.Structured.Finance.Team.8@bnymellon.com

Reporting Date: Sept 09, 2022 Payment Date: Sept 20, 2022

Period No.: 4

Monthly Period: Aug, 2022

Interest Period: Aug 22, 2022 to Sept 20, 2022









Reporting Date: Sept 09, 2022 Payment Date: Sept 20, 2022 4

Period No.:

Monthly Period: Aug, 2022

Interest Period: Aug 22, 2022 to Sept 20, 2022

= 29 days

3. Counterparty History & Notheworthy Transaction Events

Counterparty History (to be added if applicable)

None.

Noteworthy Transaction Events (to be added if applicable)

None.









Monthly Investor Report

Reporting Date: Sept 09, 2022 Payment Date: Sept 20, 2022 4

Period No.:

Monthly Period: Aug, 2022

Interest Period: Aug 22, 2022 to Sept 20, 2022

= 29 days

4. Overview Dates

Initial Cut-Off Date:	30/04/2022	Revolving Period End Date (including): 22/05/2023
Issue Date:	19/05/2022	Legal Maturity Date: 20/05/2030
Reporting Date	09/09/2022	
Investor Reporting Date	16/09/2022	
Interest Determination Date	18/08/2022	
Reporting Frequency:	monthly	
Monthly Period No. (since Issue Date):	4	(since Issue Date)
Payment Date:	20/09/2022	
Next Payment Date	20/10/2022	
Monthly Period:	01/08/2022	until 31/08/2022









Reporting Date: Sept 09, 2022 Payment Date: Sept 20, 2022 4

Period No.:

Monthly Period: Aug, 2022

Interest Period: Aug 22, 2022 to Sept 20, 2022

= 29 days

5. Deal Level Tests & Triggers

"Early Am	ortization Event" means the occurrence of any of the following events during the Revolving Period:	Trigger Value	Actual Value	Trigger Breached
(i)	as at any Cut-Off Date, the Cumulative Gross Loss Ratio exceeds 2.00 per cent for any Payment Date;	2.00%	0.00%	no
(ii)	as at any Payment Date, the 3 Month Rolling Average Delinquency Percentage exceeds 1.00 per cent;	1.00%	0.00%	no
(iii)	if after application of the Available Distribution Amount in accordance with the Pre-Enforcement Priority of Payments, the Excess Collection Amount paid to the Replenishment Ledger under item eighth of the Pre-Enforcement Priority of Payments on any Payment Date (when aggregated with any Additional Purchase Price paid on such Payment Date) would be lower than the Replenishment Available Amount;	yes	no	no
(iv)	on two consecutive Cut-Off Dates, the amount standing to the credit of the Replenishment Ledger exceeds 10.00 per cent of the Principal Balance;	10.00%	0.00%	no
(v)	the occurrence of an Issuer Event of Default; or	yes	no	no
(vi)	the occurrence of a Servicer Termination Event; or	yes	no	no









Monthly Investor Report

Reporting Date: Sept 09, 2022 Payment Date: Sept 20, 2022

Period No.: 4

Monthly Period: Aug, 2022

Interest Period: Aug 22, 2022 to Sept 20, 2022

= 29 days

prior period

66,659.94

66,615.62

23,167,832.40

828,699,911.31

0.00

6. Portfolio Information

Defaulted Amounts

Recoveries

Late Recoveries

End of Period

Additional Receivables amount

Aggregate outstanding principal **Outstanding receivables (in EUR)** Aggregate outstanding principal balance balance **Beginning of period** 828,699,911.31 828,699,885.79 11,805,890.10 Scheduled principal payments 12,284,441.85 9,235,447.83 Prepayment* principal 8,810,362.04 Prepayments* number of contracts 483 456 Repurchases* principal 2,241,195.80 2,551,510.42 100 117 Repurchases* number of contracts **Total principal collections** 23,761,085.48 23,167,762.56 2,081,193.16 2,084,535.89 **Total interest collections**

current period

-58.93

-92.12

0.00

23,761,145.00

828,699,937.64

Current prepayment rate (annualised) in %	12.76	12.20
---	-------	-------

^{*} Prepayments are defined as all contracts that are early settled by the borrower and repurchases are defined as all contracts that are repurchased due to modification of contract.









Reporting Date: Sept 09, 2022 Payment Date: Sept 20, 2022 4

Period No.:

Monthly Period: Aug, 2022

Interest Period: Aug 22, 2022 to Sept 20, 2022

= 29 days

7. Reserves

Cash Reserve	in EUR
Outstanding cash reserve beginning of period	4,995,000.00
Interest on cash reserve - previous period	0.00
Required cash reserve	4,995,000.00
Outstanding cash reserve end of period	4,995,000.00

Replenishment Fund	in EUR
Outstanding replenishment fund beginning of period	88.69
Interest on replenishment fund - previous period	0.00
Additional Receivables Amount	23,761,145.00
Outstanding replenishment fund end of period	62.36
Commingling Reserve	in EUR
Outstanding Commingling Reserve end of period	0.00

Triggers*						
			Required Rating BMW AG			
Reserves		Fitch	S&P	Moody's	DBRS	Trigger Breach
Commingling Reserve	Long Term Short Term	BBB F2	N/A N/A	Baa1 P-2	N/A N/A	no no

	Current Rating BMW AG						
Fitch S&P Moody's DBRS							
Long Term	N/A	А	A2	A high			
Short Term	N/A	A-1	P-1	N/A			

^{*} Breach of this trigger in conjunction with any other event as set out in the Servicing Agreement and/or the Receivables Purchase Agreement will oblige BMW Bank GmbH to post additional cash collateral or change the sweep frequency (from the collections account to the issuer account) from monthly to daily.

The Reserves will be adjusted on a monthly basis and shall be deposited in the Issuer Account and exclusively reserved to cover risks.









Monthly Investor Report

Reporting Date: Sept 09, 2022 Payment Date: Sept 20, 2022

Period No.: 4

Monthly Period: Aug, 2022

Interest Period: Aug 22, 2022 to Sept 20, 2022

= 29 days

8. Performance Data

Aggregate outstanding notes balance

 Beginning of period (in EUR)
 828,700,000.00

 End of period (in EUR)
 828,700,000.00

Ratios		
31- 60 days past due	(in EUR)	(in %)
31- 60 days past due period before previous period	113,498.64	0.01
31- 60 days past due previous period	120,327.09	0.01
31- 60 days past due current period	194,333.75	0.02
61-90 days past due	(in EUR)	(in %)
61-90 days past due period before previous period	0.00	0.00
61- 90 days past due previous period	113,498.64	0.01
61- 90 days past due current period	30,628.20	0.00

Cumulative Gross Loss Ratio	Current ratio	Trigger	Trigger breach
Cumulative Gross Loss Ratio (in %)	0.00	2.00	No

Performance data		
Number of contracts being 31 - 60 days delinquent	15	
Number of contracts being 61 - 90 days delinquent	1	
Balance of contracts being 31 - 60 days delinquent (in EUR)	194,333.75	
Balance of contracts being 61 - 90 days delinquent (in EUR)	30,628.20	
Defaulted amounts (in EUR)	-58.93	
Cumulative defaulted amounts (in EUR)	66,659.06	
Recoveries (in EUR)	-92.12	
Cumulative recoveries (in EUR)	66,523.50	









Monthly Investor Report

Reporting Date: Sept 09, 2022 Payment Date: Sept 20, 2022

Period No.: 4

Monthly Period: Aug, 2022

Interest Period: Aug 22, 2022 to Sept 20, 2022

= 29 days

9. Defaulted Amount & Recovery Amount

(as at end of Monthly Period)

Collection Period	No. of Defaulted Agreements in Collection Period	Defaulted Amount in Collection Period (in EUR)	Cumulative Defaulted Amount since Initial Cut-Off Date (in EUR)	Cumulative Amount of Purchased Receivables (in EUR)	Cumulative Gross Loss Ratio (in %)	Recovery Amount in Collection Period (in EUR)	Cumulative Recoveries since Initial Cut-Off Date (in EUR)	Cumulative Net Losses (in EUR)	Cumulative Net Loss Ratio (in %)
Apr - 22	0	n/a	n/a	828,699,979.38	n/a	n/a	n/a	n/a	n/a
May - 22	5	28.50	28.50	849,053,622.48	0.00	0.00	0.00	28.50	0.00
June - 22	6	29.55	58.05	871,378,922.25	0.00	0.00	0.00	58.05	0.00
July - 22	8	66,659.94	66,717.99	894,546,754.65	0.01	66,615.62	66,615.62	102.37	0.00
Aug - 22	7	-58.93	66,659.06	918,307,899.65	0.01	-92.12	66,523.50	135.56	0.00

10. Defaulted Amount & Recovery Amount - Loan Level Data

Applicable only if loans have defaulted. Does not include defaulted amounts less than 10.00 EUR.

	Month / Year of Default	Month / Year of Loan Origination	Initial Principal Balance (in EUR)	Principal Balance of Loan at Default (in EUR)	Recovery Total (in EUR)	Principal Balance End of Period (in EUR)	Object Type (new / used)	Vehicle Series	Customer Type (private / commercial)	Out of Deal (Month / Year)
1	Julv - 22	Oct - 21	66.615.62	66.615.62	66.615.62	0.00	New	X6 Series	Commercial	









Monthly Investor Report

Reporting Date: Sept 09, 2022 Payment Date: Sept 20, 2022 4

Period No.:

Monthly Period: Aug, 2022

Interest Period: Aug 22, 2022 to Sept 20, 2022

= 29 days

11. Outstanding Note Balance

1. Note Balance	All Notes	Class A	Class B	
Initial Note Information				
ISIN code		XS2464345656	XS2464377345	
Currency		EUR	EUR	
Legal final maturity		May 2030	May 2030	
Rating (Fitch Moody's S&P DBRS)		AAA Aaa N/A N/A	N/A I	
Initial notes aggregate principal outstanding balance in EUR	828,700,000.00	750,000,000.00	78,700,000.00	
Nominal amount per note in EUR		100,000.00	100,000.00	
Initial number of notes per class in EUR		7,500	787	
Current Note Information				
Notes aggregate principal outstanding balance in EUR - BoP	828,700,000.00	750,000,000.00	78,700,000.00	
Available distribution amount in EUR	30,837,367.33			
Additional purchase price	23,761,145.00			
Redemption per class in EUR		0.00	00,0	
Redemption per note in EUR		0.00	0.00	
Notes aggregate principal outstanding balance in EUR - EoP	828,700,000.00	750,000,000.00	78,700,000.00	
Current pool factor		1.00	1.00	

2. Payments to Investor per Note	Class A	Class B	
Interest Type	Floating Rate	Fixed Rate	
Reference Rate	1M_EURIBOR	NONE	
Actual Interest Rate	0.003%	NONE	
Spread	0.600%	NONE	
Coupon	0.603%	1.000%	
Day count fraction	Actual/360	Actual/360	
Interest days	29 days	29 days	
Principal outstanding per note in EUR - BoP	100,000.00	100,000.00	
Principal repayment per note in EUR	0.00	0.00	
Principal outstanding per note in EUR - EoP	100,000.00	100,000.00	
Interest payment per Note in EUR	48.58	80.56	









Reporting Date: Sept 09, 2022 Payment Date: Sept 20, 2022

Period No.: 4

Monthly Period: Aug, 2022

Interest Period: Aug 22, 2022 to Sept 20, 2022

= 29 days

11. Outstanding Note Balance

3. Credit Enhancement	Initial Period (in EUR)	Initial CE (in %)	Current Period (in EUR)	Current CE (in %)
Class A	750,000,000.00	10.10	750,000,000.00	10.10
Class B	78,700,000.00	0.60	78,700,000.00	0.60
Cash Reserve (+ Overcollateralisation)	4,995,000.00	0.00	4,995,000.00	0.00

BMW Bank GmbH complies with the retention requirement of a material net economic interest in accordance with article 6 of the Securitisation Regulation. A minimum of 5.0% of the net economic interest will be retained on an ongoing basis in form of retention of the Class B Notes and Subordinated Loan.

4. Clean-Up Call Option

If the aggregate outstanding principal balance has been reduced to less than 10% of the aggregate outstanding principal balance at the Issue Date, the seller will have the option under the receivables purchase Agreement to acquire all outstanding purchased receivables.

Aggregate outstanding principal balance at end of period (in EUR) 828,699,937.64

Clean-Up option exercisable No









Reporting Date: Sept 09, 2022 Payment Date: Sept 20, 2022

Period No.: 4

Monthly Period: Aug, 2022

Interest Period: Aug 22, 2022 to Sept 20, 2022

= 29 days

12. Original Principal Balance

Initial Portfolio as of origination of contract

Group (in EUR) (by Original Principal Balance)	Original Principal Balance (in EUR)	Original Principal Balance (in % of total)	Number of Contracts	Number of Contracts (in % of total)
0.00 - 5,000.00	3,468,752.63	0.36	882	2.14
5.000,01 - 10.000,00	37,025,988.67	3.81	4,637	11.23
10.000,01 - 15.000,00	96,717,364.23	9.94	7,631	18.48
15.000,01 - 20.000,00	135,604,034.99	13.94	7,725	18.70
20.000,01 - 25.000,00	137,735,517.93	14.16	6,129	14.84
25.000,01 - 30.000,00	125,934,336.90	12.94	4,582	11.09
30.000,01 - 35.000,00	102,090,605.63	10.49	3,150	7.63
35.000,01 - 40.000,00	77,542,541.20	7.97	2,071	5.01
40.000,01 - 45.000,00	56,702,324.29	5.83	1,337	3.24
45.000,01 - 50.000,00	40,499,171.39	4.16	853	2.07
50.000,01 - 55.000,00	30,101,767.74	3.09	575	1.39
55.000,01 - 60.000,00	22,687,724.59	2.33	394	0.95
> 60.000,00	106,874,703.08	10.98	1,335	3.23
Total	972,984,833.27	100.00	41,301	100.00

 Average:
 23,558.39

 Min:
 692.47

 Max:
 319,962.44







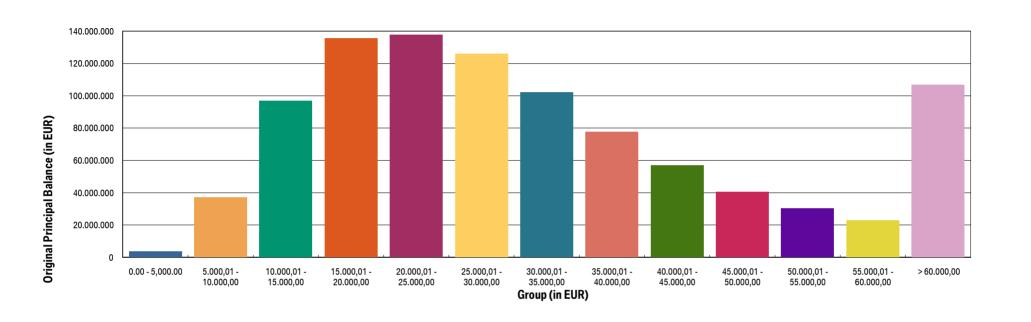


Reporting Date: Sept 09, 2022 Payment Date: Sept 20, 2022 4

Period No.:

Monthly Period: Aug, 2022

Interest Period: Aug 22, 2022 to Sept 20, 2022











Monthly Investor Report

Reporting Date: Sept 09, 2022 Payment Date: Sept 20, 2022

Period No.:

Monthly Period: Aug, 2022

Interest Period: Aug 22, 2022 to Sept 20, 2022

4

= 29 days

13. Aggregate Principal Balance

Initial Portfolio

Group (in EUR)	Aggregate Principal Balance (in EUR)	Aggregate Principal Balance (in % of total)	Number of Contracts	Number of Contracts (in % of total)
0.00 - 5,000.00	8,786,964.09	1.06	2,589	6.27
5.000,01 - 10.000,00	53,150,401.46	6.41	6,933	16.79
10.000,01 - 15.000,00	102,333,494.29	12.35	8,209	19.88
15.000,01 - 20.000,00	126,331,831.22	15.24	7,262	17.58
20.000,01 - 25.000,00	121,290,486.44	14.64	5,421	13.13
25.000,01 - 30.000,00	103,861,541.80	12.53	3,800	9.20
30.000,01 - 35.000,00	78,250,962.58	9.44	2,420	5.86
35.000,01 - 40.000,00	55,576,066.77	6.71	1,492	3.61
40.000,01 - 45.000,00	39,891,872.72	4.81	943	2.28
45.000,01 - 50.000,00	28,225,512.49	3.41	597	1.45
50.000,01 - 55.000,00	22,552,878.74	2.72	430	1.04
55.000,01 - 60.000,00	16,685,301.04	2.01	291	0.70
> 60.000,00	71,762,665.74	8.66	914	2.21
Total	828,699,979.38	100.00	41,301	100.00

 Average:
 20,064.89

 Min:
 219.67

 Max:
 291,226.37







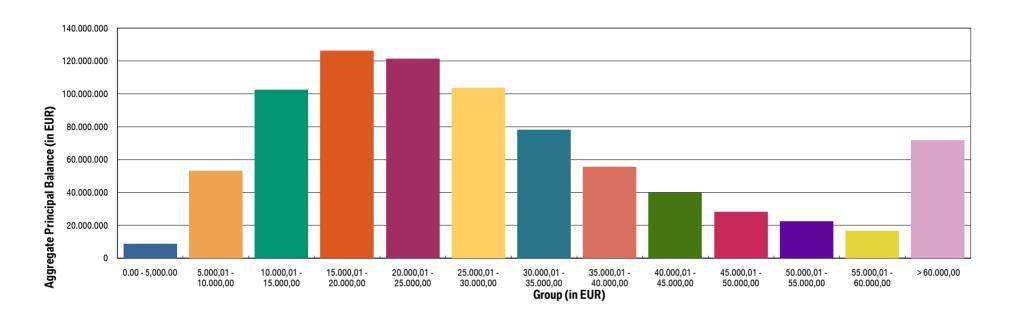


Reporting Date: Sept 09, 2022 Payment Date: Sept 20, 2022 4

Period No.:

Monthly Period: Aug, 2022

Interest Period: Aug 22, 2022 to Sept 20, 2022











Reporting Date: Sept 09, 2022 Payment Date: Sept 20, 2022

Period No.: 4

Monthly Period: Aug, 2022

Interest Period: Aug 22, 2022 to Sept 20, 2022

= 29 days

14. Aggregate Outstanding Principal Balance

Current Portfolio

Group (in EUR)	Aggregate Outstanding Principal Balance (in EUR)	Aggregate Outstanding Principal Balance (in % of total)	Number of Contracts	Number of Contracts (in % of total)
0.00 - 5,000.00	11,009,590.54	1.33	4,816	10.78
5.000,01 - 10.000,00	58,459,283.29	7.05	7,666	17.15
10.000,01 - 15.000,00	107,718,712.65	13.00	8,655	19.37
15.000,01 - 20.000,00	131,062,932.98	15.82	7,540	16.87
20.000,01 - 25.000,00	123,307,480.70	14.88	5,520	12.35
25.000,01 - 30.000,00	102,529,587.50	12.37	3,758	8.41
30.000,01 - 35.000,00	76,661,724.82	9.25	2,374	5.31
35.000,01 - 40.000,00	51,585,538.97	6.22	1,384	3.10
40.000,01 - 45.000,00	37,833,736.91	4.57	894	2.00
45.000,01 - 50.000,00	25,916,475.98	3.13	548	1.23
50.000,01 - 55.000,00	22,297,970.11	2.69	426	0.95
55.000,01 - 60.000,00	14,933,961.96	1.80	260	0.58
> 60.000,00	65,382,941.23	7.89	846	1.89
Total	828,699,937.64	100.00	44,687	100.00









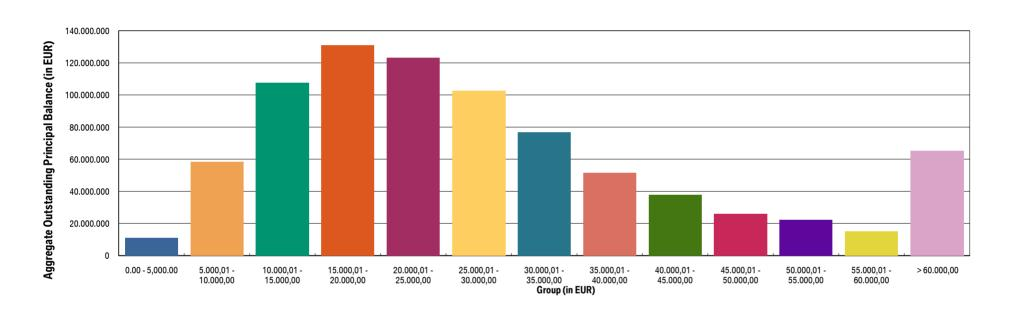
Average: 18,544.54 Min: 0.00 322,659.16 Max:

Reporting Date: Sept 09, 2022 Payment Date: Sept 20, 2022 4

Period No.:

Monthly Period: Aug, 2022

Interest Period: Aug 22, 2022 to Sept 20, 2022











Reporting Date: Sept 09, 2022 Payment Date: Sept 20, 2022

Period No.: 4

Monthly Period: Aug, 2022

Interest Period: Aug 22, 2022 to Sept 20, 2022

= 29 days

15. Down Payments

Current Portfolio

Group (in EUR)	Aggregate Outstanding	Aggregate Outstanding	Number	Number of Contracts	Down Paymont/
Group (III EOK)	Aggregate Outstanding Principal Balance (in EUR)	Aggregate Outstanding Principal Balance (in % of total)	of Contracts	(in % of total)	Down Payment/ Purchase Price (in %)
No Down Payment	189,494,152.00	· · · · · · · · · · · · · · · · · · ·	11,132	24.91	0.00
<= 1000.00	10,167,808.85		· ·	1.67	4.56
ł	· · ·	3.69			
1.000,01 - 2.000,00	30,598,932.47		· ·	4.62	8.70
2.000,01 - 3.000,00	44,475,122.13		2,989	6.69	12.66
3.000,01 - 4.000,00	40,992,543.64		· ·	5.93	15.82
4.000,01 - 5.000,00	79,629,552.60		4,502	10.07	17.50
5.000,01 - 6.000,00	39,954,904.20		· ·	5.18	20.33
6.000,01 - 7.000,00	34,596,112.56	4.17	1,920	4.30	22.00
7.000,01 - 8.000,00	39,628,249.45	4.78	2,161	4.84	23.88
8.000,01 - 9.000,00	21,747,776.66	2.62	1,131	2.53	24.82
9.000,01 - 10.000,00	75,092,663.69	9.06	3,688	8.25	26.28
10.000,01 - 11.000,00	13,923,386.05	1.68	678	1.52	26.92
11.000,01 - 12.000,00	19,642,656.95	2.37	961	2.15	28.99
12.000,01 - 13.000,00	15,432,686.54	1.86	700	1.57	28.96
13.000,01 - 14.000,00	12,190,064.08	1.47	545	1.22	29.48
14.000,01 - 15.000,00	38,490,057.73			3.81	31.90
> 15.000,00	122,643,268.04		· · · · · · · · · · · · · · · · · · ·	10.76	37.25
Total	828,699,937.64	100.00	44,687	100.00	18.70

Minimum Down Payment15.43Maximum Down Payment119,000.00Average Down Payment6,925.26Average Down Payment9,222.74

(customers that made a Down Payment)









Reporting Date: Sept 09, 2022 Payment Date: Sept 20, 2022

Period No.: 4

Monthly Period: Aug, 2022

Interest Period: Aug 22, 2022 to Sept 20, 2022

= 29 days

16. Borrower Concentration

Current Portfolio

Borrower (Top 20)	Aggregate Principal Balance (in EUR)	Aggregate Principal Balance (in % of total)	Number of Contracts	Number of Contracts (in % of total)
1	492,254.58	0.06	37	0.08
2	438,912.69	0.05	7	0.02
3	367,681.38	0.04	13	0.03
4	366,118.79	0.04	2	0.00
5	364,065.68	0.04	8	0.02
6	340,739.34	0.04	13	0.03
7	300,631.79			0.00
8	250,731.85			0.02
9	243,670.55			0.01
10	236,929.74			0.01
11	229,957.89			0.00
12	205,398.30			0.00
13	198,392.37			0.00
14	188,532.92			0.02
15	188,199.72	0.02		0.00
16	187,170.39			0.0
17	182,894.12			0.02
18	173,682.26			0.01
19	168,670.08			0.01
20	167,261.19	0.02	1	0.00
Total	5,291,895.63	0.64	141	0.31

Total Portfolio Balance 828,699,937.64









Monthly Investor Report

Reporting Date: Sept 09, 2022 Payment Date: Sept 20, 2022

Period No.: 4

Monthly Period: Aug, 2022

Interest Period: Aug 22, 2022 to Sept 20, 2022

= 29 days

17. Geographical Distribution

Initial Portfolio

Post code area	Aggregate Principal Balance (in EUR)	Aggregate Principal Balance (in % of total)	Number of Contracts	Number of contracts (in % of total)
post code area 0	42,592,070.70	5.14	2,094	5.07
post code area 1	51,357,924.58	6.20	2,327	5.63
post code area 2	79,328,562.42	9.57	3,877	9.39
post code area 3	73,042,095.70	8.81	3,836	9.29
post code area 4	107,617,066.46	12.99	5,291	12.81
post code area 5	100,112,910.83	12.08	5,036	12.19
post code area 6	98,532,624.20	11.89	4,923	11.92
post code area 7	94,860,707.88	11.45	4,984	12.07
post code area 8	109,651,823.36	13.23	5,258	12.73
post code area 9	71,604,193.25	8.64	3,675	8.90
Total	828,699,979.38	100.00	41,301	100.00









Reporting Date: Sept 09, 2022 Payment Date: Sept 20, 2022

Period No.: 4

Monthly Period: Aug, 2022

Interest Period: Aug 22, 2022 to Sept 20, 2022

= 29 days

17. Geographical Distribution

Current Portfolio

Post code area	Aggregate Principal Balance (in EUR)	Aggregate Principal Balance (in % of total)	Number of Contracts	Number of Contracts (in % of total)
post code area 0	43,273,383.50	5.22	2,297	5.14
post code area 1	51,562,462.17	6.22	2,515	5.63
post code area 2	79,078,368.29	9.54	4,218	9.44
post code area 3	72,653,064.78	8.77	4,130	9.24
post code area 4	107,057,778.29	12.92	5,686	12.72
post code area 5	98,591,002.58	11.90	5,383	12.05
post code area 6	99,747,522.19	12.04	5,365	12.01
post code area 7	95,605,293.38	11.54	5,401	12.09
post code area 8	109,265,857.19	13.19	5,687	12.73
post code area 9	71,795,501.25	8.66	3,997	8.94
post code area Others	69,704.02	0.01	8	0.02
Total	828,699,937.64	100.00	44.687	100.00







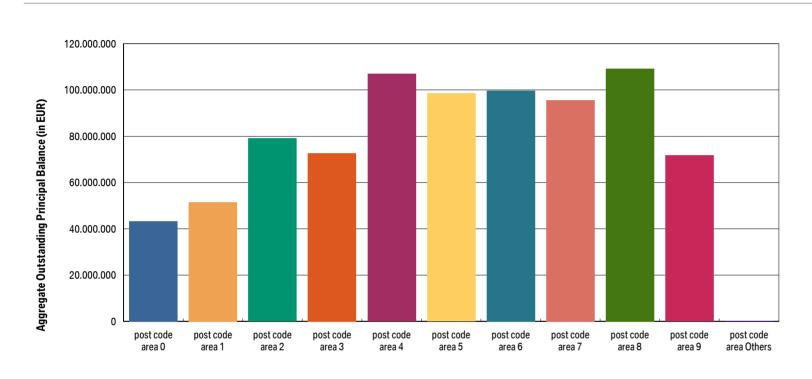


Reporting Date: Sept 09, 2022 Payment Date: Sept 20, 2022 4

Period No.:

Monthly Period: Aug, 2022

Interest Period: Aug 22, 2022 to Sept 20, 2022













Reporting Date: Sept 09, 2022 Payment Date: Sept 20, 2022 4

Period No.:

Aug, 2022 Monthly Period:

Interest Period: Aug 22, 2022 to Sept 20, 2022

= 29 days

18. Car Type & Customer Group

Initial Portfolio

Car Type	Aggregate Principal Balance (in EUR)	Aggregate Principal Balance (in % of total)	Number of Contracts	Number of Contracts (in % of total)
New	353,243,188.04	42.63	12,949	31.35
Used	475,456,791.34	57.37	28,352	68.65
Total	828,699,979.38	100.00	41,301	100.00

Customer Group	Aggregate Principal Balance (in EUR)	Aggregate Principal Balance (in % of total)	Number of Contracts	Number of Contracts (in % of total)
Commercial	227,906,404.70	27.50	7,732	18.72
Private Individual	600,793,574.68	72.50	33,569	81.28
Total	828,699,979.38	100.00	41,301	100.00









Reporting Date: Sept 09, 2022 Payment Date: Sept 20, 2022 4

Period No.:

Aug, 2022 Monthly Period:

Interest Period: Aug 22, 2022 to Sept 20, 2022

= 29 days

18.Car Type & Customer Group

Current Portfolio

Car Type	Aggregate Principal Balance (in EUR)	Aggregate Principal Balance (in % of total)	Number of Contracts	Number of Contracts (in % of total)
New	357,336,391.88	43.12	14,046	31.43
Used	471,363,545.76	56.88	30,641	68.57
Total	828,699,937.64	100.00	44,687	100.00

Current Portfolio

Customer Group	Aggregate Principal Balance (in EUR)	Aggregate Principal Balance (in % of total)	Number of Contracts	Number of Contracts (in % of total)
Commercial	227,765,258.63	27.48	8,423	18.85
Private Individual	600,934,679.01	72.52	36,264	81.15
Total	828,699,937.64	100.00	44,687	100.00









Reporting Date: Sept 09, 2022 Payment Date: Sept 20, 2022

Period No.: 4

Monthly Period: Aug, 2022

Interest Period: Aug 22, 2022 to Sept 20, 2022

= 29 days

19. Delinquencies

Initial Portfolio

Days past due	Aggregate Principal Balance (in EUR)	Aggregate Principal Balance (in % of total)	Number of Contracts	Number of Contracts (in % of total)
1 - 30	0.00	0.00	0	0.00
31 - 60	0.00	0.00	0	0.00
61 - 90	0.00	0.00	0	0.00
91 - 120	0.00	0.00	0	0.00
> 120	0.00	0.00	0	0.00
Total	0.00	0.00	0	0.00

Current Portfolio

Days past due	Aggregate Principal Balance (in EUR)	Aggregate Principal Balance (in % of total)	Number of Contracts	Number of Contracts (in % of total)
1 - 30	5,618,522.05	0.68	243	0.54
31 - 60	194,333.75	0.02	15	0.03
61 - 90	30,628.20	0.00	1	0.00
91 - 120	76,661.87	0.01	3	0.01
>120	0.00	0.00	0	0.00
Total	5.920.145,87	0.71	262	0.58









Monthly Investor Report

Reporting Date: Sept 09, 2022 Payment Date: Sept 20, 2022

Period No.: 4

Monthly Period: Aug, 2022

Interest Period: Aug 22, 2022 to Sept 20, 2022

= 29 days

19a. Delinquencies Analysis

Monthly Period	Performing (in EUR)	31-60 days past due (in EUR)	61-90 days past due (in EUR)	91-120 days past due (in EUR)	>120 days past due (in EUR)
May - 22	808,346,340.08	0.00	0.00	0.00	0.00
June - 22	806,261,087.38	113,498.64	0.00	0.00	0.00
July - 22	805,298,253.18	120,327.09	113,498.64	0.00	0.00
Aug - 22	804,637,168.82	194,333.75	30,628.20	76,661.87	0.00









Reporting Date: Sept 09, 2022 Payment Date: Sept 20, 2022

Period No.: 4

Monthly Period: Aug, 2022

Interest Period: Aug 22, 2022 to Sept 20, 2022

= 29 days

20. Seasoning

Initial Portfolio

Group (in months)	Aggregate Principal Balance (in EUR)	Aggregate Principal Balance (in % of total)	Number of Contracts	Number of Contracts (in % of total)
<= 6	234,141,092.14	28.25	9,757	23.62
> 6 - <= 12	242,922,880.74	29.31	11,832	28.65
> 12 - <= 24	310,058,611.35	37.42	17,189	41.62
> 24 - <= 36	40,519,309.75	4.89	2,446	5.92
> 36 - <= 42	1,058,085.40	0.13	77	0.19
> 42 - <= 48	0.00	0.00	0	0.00
> 48 - <= 53	0.00	0.00	0	0.00
> 53	0.00	0.00	0	0.00
Total	828,699,979.38	100.00	41,301	100.00

WA Seasoning (in months): 12.07
Min (in months): 2.00
Max (in months): 39.00









Monthly Investor Report

Reporting Date: Sept 09, 2022 Payment Date: Sept 20, 2022

Period No.: 4

Monthly Period: Aug, 2022

Interest Period: Aug 22, 2022 to Sept 20, 2022

= 29 days

20. Seasoning

Current Portfolio

Group (in months)	Aggregate Principal Balance (in EUR)	Aggregate Principal Balance (in % of total)	Number of Contracts	Number of Contracts (in % of total)
<= 6	60,544,695.45	7.31	2,583	5.78
> 6 - <= 12	276,610,142.50	33.38	12,979	29.04
> 12 - <= 24	372,514,371.62	44.95	20,969	46.92
> 24 - <= 36	116,108,341.91	14.01	7,904	17.69
> 36 - <= 42	2,771,883.25	0.33	243	0.54
> 42 - <= 48	150,502.91	0.02	9	0.02
> 48 - <= 53	0.00	0.00	0	0.00
> 53	0.00	0.00	0	0.00
Total	828,699,937.64	100.00	44,687	100.00

 WA Seasoning Term :
 15,73

 Min :
 2,00

 Max :
 43,00









Monthly Investor Report

Reporting Date: Sept 09, 2022 Payment Date: Sept 20, 2022

Period No.: 4

Monthly Period: Aug, 2022

Interest Period: Aug 22, 2022 to Sept 20, 2022

= 29 days

21. Remaining Term

Initial Portfolio

Group (in months)	Aggregate Principal Balance (in EUR)	Aggregate Principal Balance (in % of total)	Number of Contracts	Number of Contracts (in % of total)
<= 6	4,873,281.28	0.59	667	1.61
> 6 - <= 12	28,512,625.86	3.44	2,364	5.72
> 12 - <= 24	168,513,531.77	20.33	10,463	25.33
> 24 - <= 36	257,862,147.29	31.12	12,603	30.51
> 36 - <= 42	121,200,606.27	14.63	5,625	13.62
> 42 - <= 48	104,153,699.30	12.57	4,326	10.47
> 48 - <= 53	63,126,724.74	7.62	2,435	5.90
> 53	80,457,362.87	9.71	2,818	6.82
Total	828,699,979.38	100.00	41,301	100.00

WA Remaining Term (in months): 34.44
Min (in months): 3.00
Max (in months): 60.00









Monthly Investor Report

Reporting Date: Sept 09, 2022 Payment Date: Sept 20, 2022

Period No.: 4

Monthly Period: Aug, 2022

Interest Period: Aug 22, 2022 to Sept 20, 2022

= 29 days

21. Remaining Term

Current Portfolio

Group (in months)	Aggregate Principal Balance (in EUR)	Aggregate Principal Balance (in % of total)	Number of Contracts	Number of Contracts (in % of total)
<= 6	11,774,305.03	1.42	2,793	6.25
> 6 - <= 12	60,996,545.75	7.36	4,891	10.95
> 12 - <= 24	205,145,193.24	24.76	12,203	27.31
> 24 - <= 36	244,179,238.94	29.47	12,082	27.04
> 36 - <= 42	133,548,740.91	16.12	5,980	13.38
> 42 - <= 48	73,704,549.33	8.89	3,091	6.92
> 48 - <= 53	75,961,806.28	9.17	2,839	6.35
> 53	23,389,558.16	2.82	808	1.81
Total	828,699,937.64	100.00	44,687	100.00

 WA RemainingTerm:
 30.97

 Min:
 0.00

 Max:
 58.00







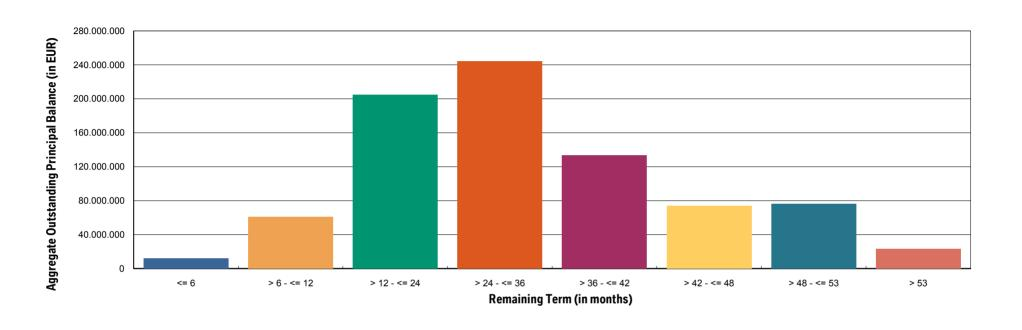


Reporting Date: Sept 09, 2022 Payment Date: Sept 20, 2022 4

Period No.:

Monthly Period: Aug, 2022

Interest Period: Aug 22, 2022 to Sept 20, 2022











Monthly Investor Report

Reporting Date: Sept 09, 2022 Payment Date: Sept 20, 2022

Period No.: 4

Monthly Period: Aug, 2022

Interest Period: Aug 22, 2022 to Sept 20, 2022

= 29 days

22. Original Term

Initial Portfolio

Group (in months)	Aggregate Principal Balance (in EUR)	Aggregate Principal Balance (in % of total)	Number of Contracts	Number of Contracts (in % of total)
<= 6	0.00	0.00	0	0.00
> 6 - <= 12	186,659.27	0.02	70	0.17
> 12 - <= 24	27,587,012.48	3.33	2,814	6.81
> 24 - <= 36	334,249,255.64	40.33	17,665	42.77
> 36 - <= 42	5,910,515.07	0.71	377	0.91
> 42 - <= 48	156,867,316.52	18.93	7,791	18.86
> 48 - <= 53	12,656,144.98	1.53	634	1.54
> 53	291,243,075.42	35.14	11,950	28.93
Total	828,699,979.38	100.00	41,301	100.00

WA Original Term (in months): 46.50
Min (in months): 12.00
Max (in months): 96.00









Monthly Investor Report

Reporting Date: Sept 09, 2022 Payment Date: Sept 20, 2022

Period No.: 4

Monthly Period: Aug, 2022

Interest Period: Aug 22, 2022 to Sept 20, 2022

= 29 days

22. Original Term

Current Portfolio

Group (in months)	Aggregate Principal Balance (in EUR)			
<= 6	0.00	0.00	0	0.00
> 6 - <= 12	85,847.73	0.01	77	0.17
> 12 - <= 24	23,755,658.25	2.87	3,011	6.74
> 24 - <= 36	332,251,773.12	40.09	19,079	42.69
> 36 - <= 42	5,552,851.50	0.67	400	0.90
> 42 - <= 48	159,001,587.73	19.19	8,476	18.97
> 48 - <= 53	12,314,244.28	1.49	669	1.50
> 53	295,737,975.03	35.69	12,975	29.04
Total	828,699,937.64	100.00	44,687	100.00

WA Original Term : 46.72 Min : 12.00 Max : 96.00







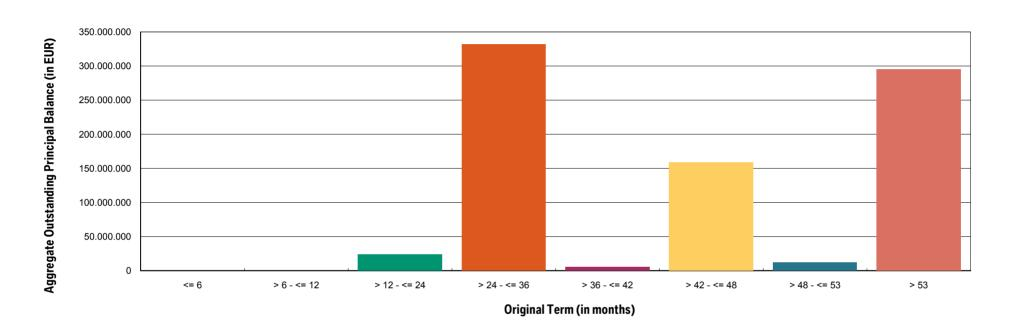


Reporting Date: Sept 09, 2022 Payment Date: Sept 20, 2022 4

Period No.:

Monthly Period: Aug, 2022

Interest Period: Aug 22, 2022 to Sept 20, 2022 = 29 days











Monthly Investor Report

Reporting Date: Sept 09, 2022 Payment Date: Sept 20, 2022

Period No.: 4

Monthly Period: Aug, 2022

Interest Period: Aug 22, 2022 to Sept 20, 2022

= 29 days

23. Vehicle Class

Initial Portfolio

Group	Aggregate Principal Balance (in EUR)	Aggregate Principal Balance (in % of total)	Number of Contracts	Number of Contracts (in % of total)
BMW 1 Series	74,820,859.22	9.03	5,523	13.37
BMW 2 Series	65,783,236.39	7.94		8.77
BMW 3 Series	86,868,298.74	10.48	4,665	11.30
BMW 4 Series	44,600,162.47	5.38	1,706	4.13
BMW 5 Series	94,664,754.78	11.42	4,016	9.72
BMW 6 Series	6,374,275.25	0.77	217	0.53
BMW 7 Series	13,267,870.38	1.60	392	0.95
BMW 8 Series	7,417,895.61	0.90	98	0.24
BMW X1 Series	61,257,759.96	7.39	3,317	8.03
BMW X2 Series	13,963,155.25	1.68	595	1.44
BMW X3 Series	59,052,981.31	7.13	2,326	5.63
BMW X4 Series	21,675,300.78	2.62	746	1.81
BMW X5 Series	59,014,303.25	7.12	1,543	3.74
BMW X6 Series	19,053,698.79	2.30	447	1.08
BMW X7 Series	8,826,715.08	1.07	121	0.29
BMW Z Series	12,196,571.55	1.47	390	0.94
BMWi Series	7,968,610.31	0.96	314	0.76
MINI	105,403,569.95	12.72	6,734	16.30
Non BMW Group Models (incl. Motorcycles)	38,058,931.01	4.59	1,887	4.57
Other BMW Group (incl. Motorcycles)	28,431,029.30	3.43	2,642	6.40
Total	828,699,979.38	100.00	41,301	100.00









Reporting Date: Sept 09, 2022 Payment Date: Sept 20, 2022

Period No.: 4

Monthly Period: Aug, 2022

Interest Period: Aug 22, 2022 to Sept 20, 2022

= 29 days

23. Vehicle Class

Group	Aggregate Principal Balance	Aggregate Principal Balance	Number	Number of Contracts
	(in EUR)	(in % of total)	of Contracts	(in % of total)
BMW 1 Series	73,982,146.53	8.93	5,960	13.34
BMW 2 Series	65,637,826.74	7.92	3,939	8.81
BMW 3 Series	86,057,067.36	10.38	4,995	11.18
BMW 4 Series	43,424,513.76	5.24	1,830	4.10
BMW 5 Series	94,013,636.39	11.34	4,368	9.77
BMW 6 Series	6,419,412.39	0.77	233	0.52
BMW 7 Series	12,711,274.95	1.53	406	0.91
BMW 8 Series	7,439,726.92	0.90	106	0.24
BMW X1 Series	62,745,741.61	7.57	3,605	8.07
BMW X2 Series	14,289,936.26	1.72	651	1.46
BMW X3 Series	59,954,448.00	7.23	2,509	5.61
BMW X4 Series	22,525,889.03	2.72	824	1.84
BMW X5 Series	59,243,849.57	7.15	1,673	3.74
BMW X6 Series	19,116,508.12	2.31	475	1.06
BMW X7 Series	8,515,651.61	1.03	130	0.29
BMW Z Series	12,673,766.92	1.53	427	0.96
BMWi Series	8,076,807.99	0.97	343	0.77
MINI	106,614,214.63	12.87	7,309	16.36
Non BMW Group Models (incl. Motorcycles)	37,457,443.88	4.52	2,038	4.56
Other BMW Group (incl. Motorcycles)	27,800,074.98	3.35	2,866	6.41
Total	828,699,937.64	100.00	44,687	100.00









Monthly Investor Report

Reporting Date: Sept 09, 2022 Payment Date: Sept 20, 2022

Period No.:

Monthly Period: Aug, 2022

Interest Period: Aug 22, 2022 to Sept 20, 2022

4

= 29 days

24. Payment Type

Initial Portfolio:

Group	Aggregate Principal Balance (in EUR)	Aggregate Principal Balance (in % of total)	Number of Contracts	Number of Contracts (in % of total)
Direct debit	827,460,604.21 99.85		41,245	99.86
Self payment	1,239,375.17	0.15	56	0.14
Total	828,699,979.38	100.00	41,301	100.00

Group	Aggregate Principal Balance (in EUR)	Aggregate Principal Balance (in % of total)	Number of Contracts	Number of Contracts (in % of total)
Direct debit	827,126,258.06	99.81	44,601	99.81
Self payment	1,573,679.58	0.19	86	0.19
Total	828,699,937.64	100.00	44,687	100.00









Monthly Investor Report

Reporting Date: Sept 09, 2022 Payment Date: Sept 20, 2022

Period No.: 4

Monthly Period: Aug, 2022

Interest Period: Aug 22, 2022 to Sept 20, 2022

= 29 days

25. Interest Rates

		Weighted Average Interest Rate (APR in %)
Aggregate Principal Balance (Initial)	828,699,979.38	3.09
Aggregate Outstanding Principal Balance	828,699,937.64	3.08

		Weighted Average Nominal Interest Rate (in %)
Aggregate Principal Balance (Initial)	828,699,979.38	3.04
Aggregate Outstanding Principal Balance	828,699,937.64	3.04









Monthly Investor Report

Reporting Date: Sept 09, 2022 Payment Date: Sept 20, 2022

Period No.: 4

Monthly Period: Aug, 2022

Interest Period: Aug 22, 2022 to Sept 20, 2022

= 29 days

26. Credit Type

Initial Portfolio

Credit Type	Aggregate Principal Balance (in EUR)	Aggregate Principal Balance (in % of total)	Number of Contracts	Number of Contracts (in % of total)
Balloon	822,713,113.07	99.28	40,322	97.63
Equal Instalment Loan	5,986,866.31	0.72	979	2.37
Total	828,699,979.38	100.00	41,301	100.00

Equal Instalment Loan Total	828,699,937.64	0.63	,	
	5,236,204,54		,	
Balloon	823,463,733.10	99,37	43.632	97.64
Credit Type	Aggregate Principal Balance (in EUR)	Aggregate Principal Balance (in % of total)		









Reporting Date: Sept 09, 2022 Payment Date: Sept 20, 2022

Period No.: 4

Monthly Period: Aug, 2022

Interest Period: Aug 22, 2022 to Sept 20, 2022

= 29 days

27. Contracts per Customer

Initial Portfolio

Group	Aggregate Principal Balance (in EUR)	Aggregate Principal Balance (in % of total)	Number of Contracts	Number of Contracts (in % of total)
1	800,321,789.47	96.58	40,236	97.42
2 - 4	24,699,630.97	2.98	927	2.24
5 - 7	1,792,848.78	0.22	52	0.13
8 - 10	160,681.85	0.02	9	0.02
> 10	1,725,028.31	0.21	77	0.19
Total	828,699,979.38	100.00	41,301	100.00

Group	Aggregate Principal Balance (in EUR)	Aggregate Principal Balance (in % of total)	Number of Contracts	Number of Contracts (in % of total)
1	798,740,925.80	96.38	43,468	97.27
2 - 4	26,296,259.46	3.17	1,066	2.39
5 - 7	1,475,852.51	0.18	55	0.12
8 - 10	986,224.57	0.12	35	0.08
>10	1,200,675.30	0.14	63	0.14
Total	828,699,937.64	100.00	44,687	100.00









Reporting Date: Sept 09, 2022 Payment Date: Sept 20, 2022

Period No.: 4

Monthly Period: Aug, 2022

Interest Period: Aug 22, 2022 to Sept 20, 2022

= 29 days

28. Replenishment Conditions

Replenishment Condition	Aggregate Principal Balance (in EUR)	Aggregate Principal Balance (in % of total)	Limit of Aggregate Principal Balance	Condition met?
Single Borrower Limit	492,254.58	0.06	<= 1,000,000.00	yes
Used Vehicle Limit	471,363,545.76	56.88	<= 60.00 %	yes
Commercial Customer Limit	227,765,258.63	27.48	<= 30.00 %	yes

Replenishment Condition	Current Value (in %)	Limit Value (in %)	Condition met?
Weighted Average APR	3.08	2.90	yes









Reporting Date: Sept 09, 2022 Payment Date: Sept 20, 2022

Period No.: 4

Monthly Period: Aug, 2022

Interest Period: Aug 22, 2022 to Sept 20, 2022

= 29 days

29. Amortisation

Initial Portfolio

Period	Principal Balance (in EUR)
	828,699,979.38
1	817,669,491.44
2	806,609,774.67
3	794,847,846.85
4	782,960,636.67
5	771,109,973.99
6	758,369,082.47
7	745,493,936.73
8	732,629,307.02
9	719,679,230.97
10	707,169,858.34
11	689,071,929.28
12	671,466,255.44
13	654,061,171.79
14	635,703,948.96
15	617,714,922.17
16	598,081,709.11
17	577,964,001.46
18	557,069,185.42
19	536,868,053.88
20	516,576,829.66
21	496,841,257.58
22	480,950,125.98
23	464,446,075.72
24	446,077,545.88
25	425,694,773.98
26	404,531,342.40
27	383,412,463.97
28	362,394,351.49
29	342,420,811.27
30	322,426,352.95

Period	Principal Balance in EUR	Reduction in EUR
	828,699,937.64	
1	815,800,377.83	12,899,559.81
2	802,478,574.07	13,321,803.76
3	789,058,616.23	13,419,957.84
4	775,691,673.30	13,366,942.93
5	762,072,571.37	13,619,101.93
6	748,945,872.84	13,126,698.53
7	730,027,284.38	18,918,588.46
8	711,627,459.31	18,399,825.07
9	693,788,889.02	17,838,570.29
10	674,869,365.29	18,919,523.73
11	655,913,033.26	18,956,332.03
12	635,144,682.51	20,768,350.75
13	614,220,129.28	20,924,553.23
14	592,378,807.13	21,841,322.15
15	571,398,054.17	20,980,752.96
16	550,336,915.58	21,061,138.59
17	529,530,728.26	20,806,187.32
18	513,055,338.48	16,475,389.78
19	495,559,101.72	17,496,236.76
20	476,028,570.09	19,530,531.63
21	454,486,054.65	21,542,515.44
22	431,803,081.23	22,682,973.42
23	410,131,076.45	21,672,004.78
24	388,283,301.92	21,847,774.53
25	366,886,304.99	21,396,996.93
26	345,754,803.95	21,131,501.04
27	326,229,085.56	19,525,718.39
28	303,317,816.36	22,911,269.20
29	283,551,790.55	19,766,025.81
30	265,851,071.78	17,700,718.77









Reporting Date: Sept 09, 2022 Payment Date: Sept 20, 2022 4

Period No.:

Aug, 2022 Monthly Period:

Interest Period: Aug 22, 2022 to Sept 20, 2022

= 29 days

29. Amortisation

Initial Dartfalia

Initial Portfolio	
Period	Principal Balance (in EUR)
31	303,429,210.99
32	281,374,705.28
33	262,532,483.10
34	245,487,287.63
35	234,105,986.33
36	222,191,306.41
37	210,446,227.24
38	197,627,303.43
39	183,799,325.45
40	169,951,736.64
41	155,716,376.60
42	137,835,082.77
43	122,155,646.03
44	107,583,765.39
45	96,445,685.48
46	86,972,062.76
47	81,186,222.62
48	73,849,799.97
49	66,628,967.68
50	59,418,477.50
51	52,114,360.04
52	45,167,145.08
53	38,362,553.32
54	31,048,331.49
55	23,513,424.13
56	14,161,755.28
57	7,332,958.70
58	3,111.11
59	1,559.18
60	0.00

Period	Principal Balance in EUR	Reduction in EUR
31	252,695,404.44	13,155,667.34
32	238,621,458.39	14,073,946.05
33	225,482,842.02	13,138,616.37
34	211,753,893.30	13,728,948.72
35	197,038,738.63	14,715,154.67
36	182,380,528.18	14,658,210.45
37	167,390,357.82	14,990,170.36
38	148,969,970.47	18,420,387.35
39	132,763,676.09	16,206,294.38
40	117,380,262.93	15,383,413.16
41	105,499,456.79	11,880,806.14
42	95,609,779.52	9,889,677.27
43	88,766,666.75	6,843,112.77
44	80,752,561.47	8,014,105.28
45	72,932,779.57	7,819,781.90
46	65,348,176.00	7,584,603.57
47	57,523,722.15	7,824,453.85
48	50,192,386.90	7,331,335.25
49	43,136,261.05	7,056,125.85
50	35,672,779.48	7,463,481.57
51	27,746,469.44	7,926,310.04
52	18,221,736.58	9,524,732.86
53	11,048,384.95	7,173,351.63
54	3,426,498.23	7,621,886.72
55	2,230,218.13	1,196,280.10
56	1,080,082.56	1,150,135.57
57	457,162.56	622,920.00
58	0.00	457,162.56
59	0.00	0.00
60	0.00	0.00









30. Priority of Payments

All values in EUR

Available Distribution Amount	+	30,837,367.33
Taxes	-	0.00
Trustee Payment	-	0.00
Senior Expenses	-	41,832.76
Swap Net Payment	-	486,312.50
Class A Interest	-	364,350.00
Class B Interest	-	63,400.72
Cash Reserve	-	4,995,000.00
Replenishment Amount	-	23,761,145.00
Principal Class A	-	0.00
Principal Class B	-	0.00
Swap Termination Event	-	0.00
Subordinated Loan Interest	-	8,059.57
Subordinated Loan Principal	-	0.00
Seller	-	1,117,266.78

Reporting Date: Sept 09, 2022 Payment Date: Sept 20, 2022

Period No.: 4

Monthly Period: Aug, 2022

Interest Period: Aug 22, 2022 to Sept 20, 2022

= 29 days









Monthly Investor Report

Reporting Date: Sept 09, 2022 Payment Date: Sept 20, 2022

Period No.:

Monthly Period: Aug, 2022

Interest Period: Aug 22, 2022 to Sept 20, 2022

4

= 29 days

31. Transaction Costs

Cost Category (in EUR)	Class A	Class B	Subordinated Loan	Total
Senior Expenses				41,832.76
Interest accrued for the Period	364,350.00	63,400.72	8,059.57	435,810.29
Interest payments for the Period	364,350.00	63,400.72	8,059.57	435,810.29
Cumulative Interest Payments	660,450.00	271,082.15	28,485.24	960,017.39
Unpaid Interest for the Period	0.00	0.00	0.00	0.00
Cumulative Unpaid Interest	0.00	0.00	0.00	0.00









Reporting Date: Sept 09, 2022 Payment Date: Sept 20, 2022 4

Period No.:

Monthly Period: Aug, 2022

Interest Period: Aug 22, 2022 to Sept 20, 2022

= 29 days

32. Ratings

	Fitch	S&P	Moodys	DBRS
Notes - current ratings				
Class A	AAA	N/A	Aaa	N/A
Class B	N/A	N/A	N/A	N/A

			Fitch	S&P	Moodys	DBRS	Trigger Breached
Transaction Parties -	current ratings	L			<u>-</u>		
	BMW AG	long term	N/A	Α	A2	A high	no
		short term	N/A	A-1	P-1	N/A	no
Issuer Account Bank:	The Bank of New York Mellon	long term	AA+	N/A	Aa1	N/A	no
		short term	F1+	N/A	P-1	N/A	no
Swap Provider:	Skandinaviska Enskilda Banken AB	long term	AA	N/A	Aa3	N/A	no
		short term	F1+	N/A	P-1	N/A	no

			Fitch	S&P	Moodys	DBRS
Transaction Parties -	required ratings					
	BMW AG	long term	BBB	N/A	Baa1	N/A
		short term	F2	N/A	P-2	N/A
Issuer Account Bank:	The Bank of New York Mellon	long term	Α	N/A	A2	N/A
		short term	F1	N/A	P-1	N/A
Swap Provider:	Skandinaviska Enskilda Banken AB	long term	Α	N/A	Baa1	N/A
		short term	F1	N/A	N/A	N/A









Reporting Date: Sept 09, 2022 Payment Date: Sept 20, 2022 4

Period No.:

Monthly Period: Aug, 2022

Interest Period: Aug 22, 2022 to Sept 20, 2022

= 29 days

33. Swap Counterparty Data

Swap Counterparty Data	
Swap counterparty provider	Skandinaviska Enskilda Banken AB (publ)
Swap termination event	No

Swap Data	
Swap type	Fixed floating interest rate swap
Notional amount (in EUR)	750,000,000.00
Fixed rate (in %)	0.7810
Floating rate (Euribor in %)	0.0030
Net swap payments (in EUR) (- from SPV / + to SPV)	-486,312.50