









#### **Monthly Investor Report**

Reporting Date: Aug 10, 2022 Payment Date: Aug 22, 2022 3

Period No.:

Monthly Period: July, 2022

Interest Period: July 20, 2022 to Aug 22, 2022

= 33 days

#### Index

- 1. Contact Information
- 2. Reporting Contact Details
- 3. Counterparty History & Noteworthy Transaction Events
- 4. Overview Dates
- 5. Deal Level Tests & Triggers
- 6. Portfolio Information
- 7. Reserves
- 8. Performance Data
- 9. Defaulted Amount & Recovery Amount
- 10. Defaulted Amount & Recovery Amount Loan Level Data
- 11. Outstanding Note Balance
- 12. Original Principal Balance
- 13. Aggregate Principal Balance
- 14. Aggregate Outstanding Principal Balance
- 15. Down Payments
- 16. Borrower Concentration
- 17. Geographical Distribution
- 18. Car Type & Customer Group
- 19. Delinguencies
- 20. Seasoning
- 21. Remaining Term
- 22. Original Term
- 23. Vehicle Class
- 24. Payment Type
- 25. Interest Rates
- 26. Credit Type
- 27. Contracts per Customer
- 28. Replenishment Conditions
- 29. Amortisation
- 30. Priority of Payments
- 31. Transaction Costs
- 32. Ratings
- 33. Swap Counterparty Data









**Monthly Investor Report** 

1. Contact Information

**Transaction Parties** 

Issuer:

Bavarian Sky S.A.

Compartment German Auto Loans 11

287-289 route d'Arlon

L-1150 Luxembourg

Luxembourg

Attn.: The Directors

LU-BavarianSky@intertrustgroup.com

+352 26 56 31 71

Corporate Administrator: Intertrust (Luxembourg) S.à r.l.

6, Rue Eugène Ruppert

L-2453 Luxembourg

Luxembourg

Attn.: BUO - Capital Markets

LU-BavarianSky@intertrustgroup.com

+352 26 44 91

Originator/Servicer: BMW Bank GmbH

Lilienthalallee 26 80939 Munich

Germany

Attn.: ABS Servicing Team abs.bmwgroup@bmw.de

Reporting Date: Aug 10, 2022 Payment Date: Aug 22, 2022

Period No.: 3

Monthly Period: July, 2022

Interest Period: July 20, 2022 to Aug 22, 2022









**Monthly Investor Report** 

Reporting Date: Aug 10, 2022 Payment Date: Aug 22, 2022 3

Period No.:

Monthly Period: July, 2022

Interest Period: July 20, 2022 to Aug 22, 2022

= 33 days

#### 1. Contact Information

**Transaction Parties** 

**Calculation Agent/Paying Agent** 

The Bank of New York Mellon

One Canada Square E14 5AL London **United Kingdom** 

Attn.: BNYM Structured Finance Team 8

BNYM.Structured.Finance.Team.8@bnymellon.com

Trustee: BNY MELLON CORPORATE TRUSTEE SERVICES LIMITED

> One Canada Square E14 5AL London **United Kingdom**

Attn.: BNYM Structured Finance Team 8

BNYM.Structured.Finance.Team.8@bnymellon.com

**Issuer Account Bank:** The Bank of New York Mellon

Friedrich-Ebert-Anlage 49, Messeturm

60327 Frankfurt am Main

Germany

Attn.: BNYM Structured Finance Team 8

BNYM.Structured.Finance.Team.8@bnymellon.com









**Monthly Investor Report** 

1. Contact Information

**Transaction Parties** 

**Data Trustee:** 

The Bank of New York Mellon

Friedrich-Ebert-Anlage 46, Messeturm

60327 Frankfurt am Main

Germany

Attn.: BNYM Structured Finance Team 8

BNYM.Structured.Finance.Team.8@bnymellon.com

**Swap Counterparty:** 

Skandinaviska Enskilda Banken AB

Kungsträdgardsgatan 8 SE-106 40 Stockholm

Sweden

TDLegal@seb.de

**Rating Agencies:** 

FITCH RATINGS LTD

30 North Colonnade, Canary Wharf

E14 5GN London

**United Kingdom** 

ABSsurveillance@fitchratings.com

MOODY'S INVESTORS SERVICE ESPAÑA SA

Principe de Vergara, 131 - 6 floor

28002 Madrid

Spain

monitor.abs@moodys.com

Reporting Date: Aug 10, 2022 Payment Date: Aug 22, 2022

Period No.: 3

Monthly Period: July, 2022

Interest Period: July 20, 2022 to Aug 22, 2022









**Monthly Investor Report** 

2. Reporting Contact Details

Contact for Servicer Report (Portfolio related information in Investor Report)

Contact for Investor Reporting: BMW Bank GmbH

Lilienthalallee 26 80939 Munich Germany

Attn.: ABS Servicing Team abs.bmwgroup@bmw.de

Calculation Agent: The Bank of New York Mellon

One Canada Square E14 5AL London United Kingdom

BNYM.Structured.Finance.Team.8@bnymellon.com

Reporting Date: Aug 10, 2022 Payment Date: Aug 22, 2022

Period No.: 3

Monthly Period: July, 2022

Interest Period: July 20, 2022 to Aug 22, 2022









Reporting Date: Aug 10, 2022 Payment Date: Aug 22, 2022 3

Period No.:

Monthly Period: July, 2022

Interest Period: July 20, 2022 to Aug 22, 2022

= 33 days

#### 3. Counterparty History & Notheworthy Transaction Events

**Counterparty History (to be added if applicable)** 

None.

Noteworthy Transaction Events (to be added if applicable)

None.









**Monthly Investor Report** 

Reporting Date: Aug 10, 2022 Payment Date: Aug 22, 2022

Period No.: 3

Monthly Period: July, 2022

Interest Period: July 20, 2022 to Aug 22, 2022

= 33 days

#### 4. Overview Dates

Initial Cut-Off Date:	30/04/2022	Revolving Period End Date (including): 22/05/2023	
Issue Date:	19/05/2022	Legal Maturity Date: 20/05/2030	
Reporting Date	10/08/2022		
Investor Reporting Date	18/08/2022		
Interest Determination Date	18/07/2022		
Reporting Frequency:	monthly		
Monthly Period No. (since Issue Date):	3	(since Issue Date)	
Payment Date:	22/08/2022		
Next Payment Date	20/09/2022		
Monthly Period:	01/07/2022	until 31/07/2022	









**Monthly Investor Report** 

Reporting Date: Aug 10, 2022 Payment Date: Aug 22, 2022 3

Period No.:

Monthly Period: July, 2022

Interest Period: July 20, 2022 to Aug 22, 2022

= 33 days

## 5. Deal Level Tests & Triggers

"Early Am	ortization Event" means the occurrence of any of the following events during the Revolving Period:	Trigger Value	Actual Value	Trigger Breached
(i)	as at any Cut-Off Date, the Cumulative Gross Loss Ratio exceeds 2.00 per cent for any Payment Date;	2.00%	0.00%	no
(ii)	as at any Payment Date, the 3 Month Rolling Average Delinquency Percentage exceeds 1.00 per cent;	1.00%	0.00%	no
(iii)	if after application of the Available Distribution Amount in accordance with the Pre-Enforcement Priority of Payments, the Excess Collection Amount paid to the Replenishment Ledger under item eighth of the Pre-Enforcement Priority of Payments on any Payment Date (when aggregated with any Additional Purchase Price paid on such Payment Date) would be lower than the Replenishment Available Amount;	yes	no	no
(iv)	on two consecutive Cut-Off Dates, the amount standing to the credit of the Replenishment Ledger exceeds 10.00 per cent of the Principal Balance;	10.00%	0.00%	no
(v)	the occurrence of an Issuer Event of Default; or	yes	no	no
(vi)	the occurrence of a Servicer Termination Event; or	yes	no	no



Recoveries

**Late Recoveries** 

**End of Period** 

**Additional Receivables amount** 







# **Compartment German Auto Loans 11**

**Monthly Investor Report** 

Reporting Date: Aug 10, 2022 Payment Date: Aug 22, 2022

Period No.: 3

Monthly Period: July, 2022

Interest Period: July 20, 2022 to Aug 22, 2022

= 33 days

prior period

0.00

0.00

22,325,299.77

828,699,885.79

#### 6. Portfolio Information

Outstanding receivables (in EUR)	Aggregate outstanding principal balance	Aggregate outstanding principal balance
Beginning of period	828,699,885.79	828,699,983.18
Scheduled principal payments	11,805,890.10	11,135,690.17
Prepayment* principal	8,810,362.04	8,938,178.29
Prepayments* number of contracts	456	455
Repurchases* principal	2,551,510.42	2,251,499.15
Repurchases* number of contracts	117	102
Total principal collections	23,167,762.56	22,325,367.61
Total interest collections	2,084,535.89	2,088,618.00
Defaulted Amounts	66,659.94	29.55

current period

66,615.62

23,167,832.40

828,699,911.31

0.00

Current prepayment rate (annualised) in %	12.20	12.36
---	-------	-------

<sup>\*</sup> Prepayments are defined as all contracts that are early settled by the borrower and repurchases are defined as all contracts that are repurchased due to modification of contract.









Reporting Date: Aug 10, 2022 Payment Date: Aug 22, 2022

Period No.: 3

Monthly Period: July, 2022

Interest Period: July 20, 2022 to Aug 22, 2022

= 33 days

#### 7. Reserves

Cash Reserve	in EUR
Outstanding cash reserve beginning of period	4,995,000.00
Interest on cash reserve - previous period	0.00
Required cash reserve	4,995,000.00
Outstanding cash reserve end of period	4,995,000.00

Replenishment Fund	in EUR
Outstanding replenishment fund beginning of period	114.21
Interest on replenishment fund - previous period	0.00
Additional Receivables Amount	23,167,832.40
Outstanding replenishment fund end of period	88.69
Commingling Reserve	in EUR
Outstanding Commingling Reserve end of period	0.00

Triggers*							
	Required Rating BMW AG						
Reserves		Fitch	S&P	Moody's	DBRS	Trigger Breach	
Commingling Reserve	Long Term Short Term	BBB F2	N/A N/A	Baa1 P-2	N/A N/A	no no	

Current Rating BMW AG						
Fitch S&P Moody's DBRS						
Long Term	N/A	А	A2	A high		
Short Term	N/A	A-1	P-1	N/A		

<sup>\*</sup> Breach of this trigger in conjunction with any other event as set out in the Servicing Agreement and/or the Receivables Purchase Agreement will oblige BMW Bank GmbH to post additional cash collateral or change the sweep frequency (from the collections account to the issuer account) from monthly to daily.

The Reserves will be adjusted on a monthly basis and shall be deposited in the Issuer Account and exclusively reserved to cover risks.









**Monthly Investor Report** 

Reporting Date: Aug 10, 2022 Payment Date: Aug 22, 2022

Period No.: 3

Monthly Period: July, 2022

Interest Period: July 20, 2022 to Aug 22, 2022

= 33 days

#### 8. Performance Data

#### Aggregate outstanding notes balance

 Beginning of period (in EUR)
 828,700,000.00

 End of period (in EUR)
 828,700,000.00

Ratios		
31- 60 days past due	(in EUR)	(in %)
31- 60 days past due period before previous period	0.00	0.00
31- 60 days past due previous period	113,498.64	0.01
31- 60 days past due current period	120,327.09	0.01
61- 90 days past due	(in EUR)	(in %)
61- 90 days past due period before previous period	0.00	0.00
61- 90 days past due previous period	0.00	0.00
61- 90 days past due current period	113,498.64	0.01

Cumulative Gross Loss Ratio	Current ratio	Trigger	Trigger breach
Cumulative Gross Loss Ratio (in %)	0.00	2.00	No

Performance data		
Number of contracts being 31 - 60 days delinquent	6	
Number of contracts being 61 - 90 days delinquent	3	
Balance of contracts being 31 - 60 days delinquent (in EUR)	120,327.09	
Balance of contracts being 61 - 90 days delinquent (in EUR)	113,498.64	
Defaulted amounts (in EUR)	66,659.94	
Cumulative defaulted amounts (in EUR)	66,717.99	
Recoveries (in EUR)	66,615.62	
Cumulative recoveries (in EUR)	66,615.62	









**Monthly Investor Report** 

Reporting Date: Aug 10, 2022 Payment Date: Aug 22, 2022

Period No.: 3

Monthly Period: July, 2022

Interest Period: July 20, 2022 to Aug 22, 2022

= 33 days

#### 9. Defaulted Amount & Recovery Amount

#### (as at end of Monthly Period)

Collection Period	No. of Defaulted Agreements in Collection Period	Defaulted Amount in Collection Period (in EUR)	Cumulative Defaulted Amount since Initial Cut-Off Date (in EUR)	Cumulative Amount of Purchased Receivables (in EUR)	Cumulative Gross Loss Ratio (in %)	Recovery Amount in Collection Period (in EUR)	Cumulative Recoveries since Initial Cut-Off Date (in EUR)	Cumulative Net Losses (in EUR)	Cumulative Net Loss Ratio (in %)
Apr - 22	0	n/a	n/a	828,699,979.38	n/a	n/a	n/a	n/a	n/a
May - 22	5	28.50	28.50	849,053,622.48	0.00	0.00	0.00	28.50	0.00
June - 22	6	29.55	58.05	871,378,922.25	0.00	0.00	0.00	58.05	0.00
July - 22	8	66,659.94	66,717.99	894,546,754.65	0.01	66,615.62	66,615.62	102.37	0.00

#### 10. Defaulted Amount & Recovery Amount - Loan Level Data

Applicable only if loans have defaulted. Does not include defaulted amounts less than 10.00 EUR.

	Month / Year of Default	Month / Year of Loan Origination	Initial Principal Balance (in EUR)	Principal Balance of Loan at Default (in EUR)	Recovery Total (in EUR)	Principal Balance End of Period (in EUR)	Object Type (new / used)	Vehicle Series	Customer Type (private / commercial)	Out of Deal (Month / Year)
1	Julv - 22	Oct - 21	66.615.62	66,615,62	66.615.62	0.00	New	X6 Series	Commercial	









**Monthly Investor Report** 

Reporting Date: Aug 10, 2022 Payment Date: Aug 22, 2022

Period No.: 3

Monthly Period: July, 2022

Interest Period: July 20, 2022 to Aug 22, 2022

= 33 days

## 11. Outstanding Note Balance

1. Note Balance	All Notes	Class A	Class B	
Initial Note Information				
ISIN code		XS2464345656	XS2464377345	
Currency		EUR	EUR	
Legal final maturity		May 2030	May 2030	
Rating (Fitch   Moody's   S&P   DBRS)		AAA I Aaa I N/A I N/A	N/A I	
Initial notes aggregate principal outstanding balance in EUR	828,700,000.00	750,000,000.00	78,700,000.00	
Nominal amount per note in EUR		100,000.00	100,000.00	
Initial number of notes per class in EUR		7,500	787	
Current Note Information				
Notes aggregate principal outstanding balance in EUR - BoP	828,700,000.00	750,000,000.00	78,700,000.00	
Available distribution amount in EUR	30,247,412.66			
Additional purchase price	23,167,832.40			
Redemption per class in EUR		0.00	0,00	
Redemption per note in EUR		0.00	0.00	
Notes aggregate principal outstanding balance in EUR - EoP	828,700,000.00	750,000,000.00	78,700,000.00	
Current pool factor		1.00	1.00	

2. Payments to Investor per Note	Class A	Class B	
Interest Type	Floating Rate	Fixed Rate	
Reference Rate	1M_EURIBOR	NONE	
Actual Interest Rate	-0.320%	NONE	
Spread	0.600%	NONE	
Coupon	0.280%	1.000%	
Day count fraction	Actual/360	Actual/360	
Interest days	33 days	33 days	
Principal outstanding per note in EUR - BoP	100,000.00	100,000.00	
Principal repayment per note in EUR	0.00	0.00	
Principal outstanding per note in EUR - EoP	100,000.00	100,000.00	
Interest payment per Note in EUR	25.67	91.67	









**Monthly Investor Report** 

Reporting Date: Aug 10, 2022 Payment Date: Aug 22, 2022

Period No.: 3

Monthly Period: July, 2022

Interest Period: July 20, 2022 to Aug 22, 2022

= 33 days

#### 11. Outstanding Note Balance

3. Credit Enhancement	Initial Period (in EUR)	Initial CE (in %)	Current Period (in EUR)	Current CE (in %)
Class A	750,000,000.00	10.10	750,000,000.00	10.10
Class B	78,700,000.00	0.60	78,700,000.00	0.60
Cash Reserve (+ Overcollateralisation)	4,995,000.00	0.00	4,995,000.00	0.00

BMW Bank GmbH complies with the retention requirement of a material net economic interest in accordance with article 6 of the Securitisation Regulation. A minimum of 5.0% of the net economic interest will be retained on an ongoing basis in form of retention of the Class B Notes and Subordinated Loan.

#### 4. Clean-Up Call Option

If the aggregate outstanding principal balance has been reduced to less than 10% of the aggregate outstanding principal balance at the Issue Date, the seller will have the option under the receivables purchase Agreement to acquire all outstanding purchased receivables.

Aggregate outstanding principal balance at end of period (in EUR) 828,699,911.31

Clean-Up option exercisable No









Reporting Date: Aug 10, 2022 Payment Date: Aug 22, 2022

Period No.: 3

Monthly Period: July, 2022

Interest Period: July 20, 2022 to Aug 22, 2022

= 33 days

# 12. Original Principal Balance

Initial Portfolio as of origination of contract

Group (in EUR) (by Original Principal Balance)	Original Principal Balance (in EUR)	Original Principal Balance (in % of total)	Number of Contracts	Number of Contracts (in % of total)
0.00 - 5,000.00	3,468,752.63	0.36	882	2.14
5.000,01 - 10.000,00	37,025,988.67	3.81	4,637	11.23
10.000,01 - 15.000,00	96,717,364.23	9.94	7,631	18.48
15.000,01 - 20.000,00	135,604,034.99	13.94	7,725	18.70
20.000,01 - 25.000,00	137,735,517.93	14.16	6,129	14.84
25.000,01 - 30.000,00	125,934,336.90	12.94	4,582	11.09
30.000,01 - 35.000,00	102,090,605.63	10.49	3,150	7.63
35.000,01 - 40.000,00	77,542,541.20	7.97	2,071	5.01
40.000,01 - 45.000,00	56,702,324.29	5.83	1,337	3.24
45.000,01 - 50.000,00	40,499,171.39	4.16	853	2.07
50.000,01 - 55.000,00	30,101,767.74	3.09	575	1.39
55.000,01 - 60.000,00	22,687,724.59	2.33	394	0.95
>60.000,00	106,874,703.08	10.98	1,335	3.23
Total	972,984,833.27	100.00	41,301	100.00

 Average:
 23,558.39

 Min:
 692.47

 Max:
 319,962.44







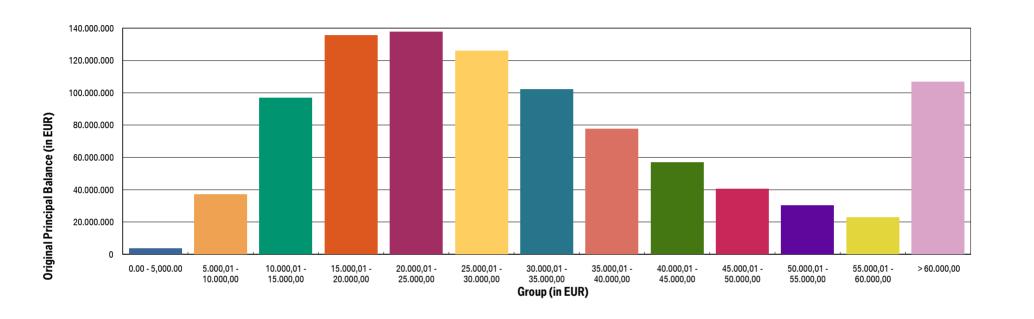


Reporting Date: Aug 10, 2022 Payment Date: Aug 22, 2022 3

Period No.:

Monthly Period: July, 2022

Interest Period: July 20, 2022 to Aug 22, 2022











Reporting Date: Aug 10, 2022 Payment Date: Aug 22, 2022

Period No.: 3

Monthly Period: July, 2022

Interest Period: July 20, 2022 to Aug 22, 2022

= 33 days

#### 13. Aggregate Principal Balance

Initial Portfolio

Group (in EUR)	Aggregate Principal Balance (in EUR)	Aggregate Principal Balance (in % of total)	Number of Contracts	Number of Contracts (in % of total)
0.00 - 5,000.00	8,786,964.09	1.06	2,589	6.27
5.000,01 - 10.000,00	53,150,401.46	6.41	6,933	16.79
10.000,01 - 15.000,00	102,333,494.29	12.35	8,209	19.88
15.000,01 - 20.000,00	126,331,831.22	15.24	7,262	17.58
20.000,01 - 25.000,00	121,290,486.44	14.64	5,421	13.13
25.000,01 - 30.000,00	103,861,541.80	12.53	3,800	9.20
30.000,01 - 35.000,00	78,250,962.58	9.44	2,420	5.86
35.000,01 - 40.000,00	55,576,066.77	6.71	1,492	3.61
40.000,01 - 45.000,00	39,891,872.72	4.81	943	2.28
45.000,01 - 50.000,00	28,225,512.49	3.41	597	1.45
50.000,01 - 55.000,00	22,552,878.74	2.72	430	1.04
55.000,01 - 60.000,00	16,685,301.04	2.01	291	0.70
> 60.000,00	71,762,665.74	8.66	914	2.21
Total	828,699,979.38	100.00	41,301	100.00

 Average:
 20,064.89

 Min:
 219.67

 Max:
 291,226.37







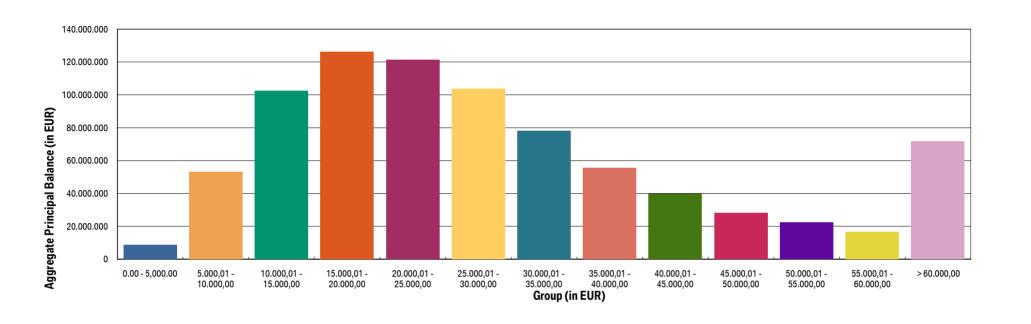


Reporting Date: Aug 10, 2022 Payment Date: Aug 22, 2022 3

Period No.:

Monthly Period: July, 2022

Interest Period: July 20, 2022 to Aug 22, 2022











Reporting Date: Aug 10, 2022 Payment Date: Aug 22, 2022

Period No.: 3

Monthly Period: July, 2022

Interest Period: July 20, 2022 to Aug 22, 2022

= 33 days

#### 14. Aggregate Outstanding Principal Balance

Current Portfolio

Group (in EUR)	Aggregate Outstanding Principal Balance (in EUR)	Aggregate Outstanding Principal Balance (in % of total)	Number of Contracts	Number of Contracts (in % of total)
0.00 - 5,000.00	10,558,412.21	1.27	4,461	10.12
5.000,01 - 10.000,00	57,290,902.25	6.91	7,495	17.01
10.000,01 - 15.000,00	106,156,699.19	12.81	8,531	19.36
15.000,01 - 20.000,00	129,743,689.44	15.66	7,472	16.96
20.000,01 - 25.000,00	124,142,566.62	14.98	5,556	12.61
25.000,01 - 30.000,00	102,281,291.72	12.34	3,746	8.50
30.000,01 - 35.000,00	76,756,618.90	9.26	2,377	5.39
35.000,01 - 40.000,00	52,943,599.80	6.39	1,421	3.22
40.000,01 - 45.000,00	37,330,224.95	4.50	882	2.00
45.000,01 - 50.000,00	26,783,943.91	3.23	567	1.29
50.000,01 - 55.000,00	22,486,767.56	2.71	429	0.97
55.000,01 - 60.000,00	15,100,497.86	1.82	263	0.60
> 60.000,00	67,124,696.90	8.10	866	1.97
Total	828,699,911.31	100.00	44,066	100.00









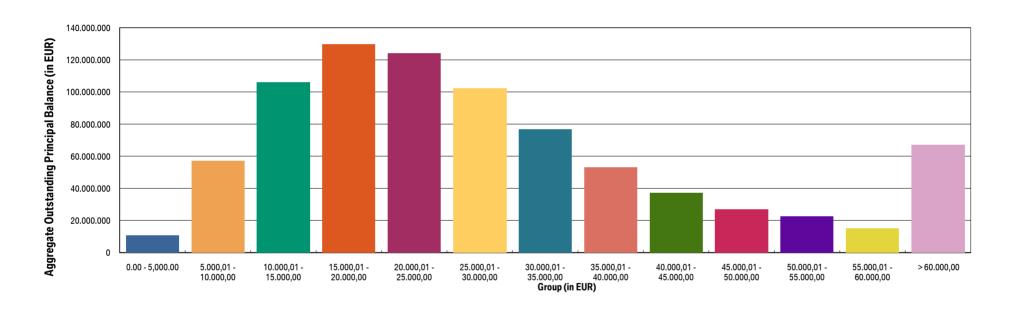
Average: 18,805.88 Min: 0.00 326,094.08 Max:

Reporting Date: Aug 10, 2022 Payment Date: Aug 22, 2022 3

Period No.:

Monthly Period: July, 2022

Interest Period: July 20, 2022 to Aug 22, 2022











**Monthly Investor Report** 

Reporting Date: Aug 10, 2022 Payment Date: Aug 22, 2022

Period No.: 3

July, 2022 Monthly Period:

Interest Period: July 20, 2022 to Aug 22, 2022

= 33 days

#### 15. Down Payments

Current Portfolio

Group (in EUR)	Aggregate Outstanding Principal Balance (in EUR)	Aggregate Outstanding Principal Balance (in % of total)	Number of Contracts	Number of Contracts (in % of total)	Down Payment/ Purchase Price (in %)
No Down Payment	190,402,042.63	22.98	11,004	24.97	0.00
<= 1000.00	10,297,924.61	1.24	743	1.69	4.55
1.000,01 - 2.000,00	30,806,614.23	3.72	2,054	4.66	8.71
2.000,01 - 3.000,00	44,406,625.21	5.36	2,948	6.69	12.70
3.000,01 - 4.000,00	40,664,555.15	4.91	2,598	5.90	15.86
4.000,01 - 5.000,00	79,155,077.40	9.55	4,422	10.03	17.58
5.000,01 - 6.000,00	40,073,249.94	4.84	2,285	5.19	20.32
6.000,01 - 7.000,00	34,542,443.33	4.17	1,895	4.30	22.04
7.000,01 - 8.000,00	39,384,750.13	4.75	2,121	4.81	23.95
8.000,01 - 9.000,00	21,552,761.74	2.60	1,104	2.51	24.83
9.000,01 - 10.000,00	75,344,849.96	9.09	3,645	8.27	26.33
10.000,01 - 11.000,00	13,954,766.96	1.68	668	1.52	26.80
11.000,01 - 12.000,00	19,505,704.69	2.35	946	2.15	29.10
12.000,01 - 13.000,00	15,425,833.79	1.86	692	1.57	29.00
13.000,01 - 14.000,00	12,107,849.66	1.46	531	1.21	29.48
14.000,01 - 15.000,00	38,585,640.51	4.66	1,677	3.81	31.91
> 15.000,00	122,489,221.37	14.78	4,733	10.74	37.33
Total	828,699,911.31	100.00	44,066	100.00	18.71

Minimum Down Payment 15.43 Maximum Down Payment 119,000.00 Average Down Payment 6,922.42 Average Down Payment 9,226.40

(customers that made a Down Payment)









Reporting Date: Aug 10, 2022 Payment Date: Aug 22, 2022

Period No.: 3

Monthly Period: July, 2022

Interest Period: July 20, 2022 to Aug 22, 2022

= 33 days

#### 16. Borrower Concentration

#### Current Portfolio

Borrower (Top 20)	Aggregate Principal Balance (in EUR)	Aggregate Principal Balance (in % of total)	Number of Contracts	Number of Contracts (in % of total)
1	476,698.22	0.06	36	0.08
2	475,516.81	0.06	1	
3	370,761.46	0.04	8	0.02
4	370,025.92	0.04	3	0.0
5	363,493.08	0.04	6	0.0
6	345,948.71	0.04	13	0.03
7	302,812.98	0.04	2	0.00
8	251,232.52	0.03	8	0.03
9	246,589.82	0.03	8	0.03
10	238,571.60		1	0.0
11	231,963.90		1	0.0
12	213,376.35		1	0.0
13	207,071.45		1	0.0
14	200,593.51		1	0.0
15	191,156.96		1	0.0
16	190,605.36		1	0.0
17	189,307.50		1	
18	185,094.26		1	0.0
19	181,310.51			0.0
20	169,999.20	0.02	6	0.0
Total	5,402,130.12	0.65	153	0.39

Total Portfolio Balance 828,699,911.31









Reporting Date: Aug 10, 2022 Payment Date: Aug 22, 2022

Period No.: 3

Monthly Period: July, 2022

Interest Period: July 20, 2022 to Aug 22, 2022

= 33 days

## 17. Geographical Distribution

#### Initial Portfolio

Post code area	Aggregate Principal Balance (in EUR)	Aggregate Principal Balance (in % of total)	Number of Contracts	Number of contracts (in % of total)
post code area 0	42,592,070.70	5.14	2,094	5.07
post code area 1	51,357,924.58	6.20	2,327	5.63
post code area 2	79,328,562.42	9.57	3,877	9.39
post code area 3	73,042,095.70	8.81	3,836	9.29
post code area 4	107,617,066.46	12.99	5,291	12.81
post code area 5	100,112,910.83	12.08	5,036	12.19
post code area 6	98,532,624.20	11.89	4,923	11.92
post code area 7	94,860,707.88	11.45	4,984	12.07
post code area 8	109,651,823.36	13.23	5,258	12.73
post code area 9	71,604,193.25	8.64	3,675	8.90
Total	828,699,979.38	100.00	41,301	100.00









Reporting Date: Aug 10, 2022 Payment Date: Aug 22, 2022

Period No.: 3

Monthly Period: July, 2022

Interest Period: July 20, 2022 to Aug 22, 2022

= 33 days

## 17. Geographical Distribution

#### Current Portfolio

Post code area	Aggregate Principal Balance (in EUR)	Aggregate Principal Balance (in % of total)	Number of Contracts	Number of Contracts (in % of total)
post code area 0	43,069,520.49	5.20	2,245	5.09
post code area 1	51,742,805.25	6.24	2,478	5.62
post code area 2	79,096,904.94	9.54	4,138	9.39
post code area 3	72,494,406.65	8.75	4,079	9.26
post code area 4	107,227,377.53	12.94	5,615	12.74
post code area 5	99,097,926.74	11.96	5,347	12.13
post code area 6	99,849,535.26	12.05	5,286	12.00
post code area 7	95,238,692.66	11.49	5,320	12.07
post code area 8	109,206,522.25	13.18	5,619	12.75
post code area 9	71,584,898.70	8.64	3,932	8.92
post code area Others	91,320.84	0.01	7	0.02
Total	828,699,911.31	100.00	44.066	100.00







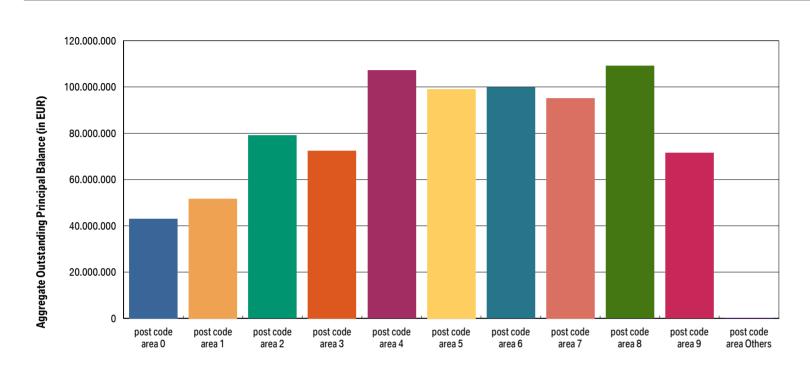


Reporting Date: Aug 10, 2022 Payment Date: Aug 22, 2022 3

Period No.:

July, 2022 Monthly Period:

Interest Period: July 20, 2022 to Aug 22, 2022













**Monthly Investor Report** 

Reporting Date: Aug 10, 2022 Payment Date: Aug 22, 2022

Period No.: 3

Monthly Period: July, 2022

Interest Period: July 20, 2022 to Aug 22, 2022

= 33 days

# 18. Car Type & Customer Group

#### Initial Portfolio

Car Type	Aggregate Principal Balance (in EUR)	Aggregate Principal Balance (in % of total)	Number of Contracts	Number of Contracts (in % of total)
New	353,243,188.04	42.63	12,949	31.35
Used	475,456,791.34	57.37	28,352	68.65
Total	828,699,979.38	100.00	41,301	100.00

Customer Group	Aggregate Principal Balance (in EUR)	Aggregate Principal Balance (in % of total)	Number of Contracts	Number of Contracts (in % of total)
Commercial	227,906,404.70	27.50	7,732	18.72
Private Individual	600,793,574.68	72.50	33,569	81.28
Total	828,699,979.38	100.00	41,301	100.00









Reporting Date: Aug 10, 2022 Payment Date: Aug 22, 2022 3

Period No.:

July, 2022 Monthly Period:

Interest Period: July 20, 2022 to Aug 22, 2022

= 33 days

## 18.Car Type & Customer Group

#### Current Portfolio

Car Type	Aggregate Principal Balance (in EUR)	Aggregate Principal Balance (in % of total)	Number of Contracts	Number of Contracts (in % of total)
New	356,049,672.10	42.96	13,820	31.36
Used	472,650,239.21	57.04	30,246	68.64
Total	828,699,911.31	100.00	44,066	100.00

#### **Current Portfolio**

Customer Group	Aggregate Principal Balance (in EUR)	Aggregate Principal Balance (in % of total)	Number of Contracts	Number of Contracts (in % of total)
Commercial	228,227,869.76	27.54	8,299	18.83
Private Individual	600,472,041.55	72.46	35,767	81.17
Total	828,699,911.31	100.00	44,066	100.00









Reporting Date: Aug 10, 2022 Payment Date: Aug 22, 2022

Period No.: 3

Monthly Period: July, 2022

Interest Period: July 20, 2022 to Aug 22, 2022

= 33 days

#### 19. Delinquencies

#### Initial Portfolio

Days past due	Aggregate Principal Balance (in EUR)	Aggregate Principal Balance (in % of total)	Number of Contracts	Number of Contracts (in % of total)
1 - 30	0.00	0.00	0	0.00
31 - 60	0.00	0.00	0	0.00
61 - 90	0.00	0.00	0	0.00
91 - 120	0.00	0.00	0	0.00
> 120	0.00	0.00	0	0.00
Total	0.00	0.00	0	0.00

#### **Current Portfolio**

Days past due	Aggregate Principal Balance (in EUR)	Aggregate Principal Balance (in % of total)	Number of Contracts	Number of Contracts (in % of total)
1 - 30	4,143,501.21	0.50	199	0.45
31 - 60	120,327.09	0.01	6	0.01
61 - 90	113,498.64	0.01	3	0.01
91 - 120	0.00	0.00	0	0.00
> 120	0.00	0.00	0	0.00
Total	4.377.326,94	0.53	208	0.47









**Monthly Investor Report** 

Reporting Date: Aug 10, 2022 Payment Date: Aug 22, 2022

Period No.: 3

Monthly Period: July, 2022

Interest Period: July 20, 2022 to Aug 22, 2022

= 33 days

#### 19a. Delinquencies Analysis

Monthly Period	Performing (in EUR)	31-60 days past due (in EUR)	61-90 days past due (in EUR)	91-120 days past due (in EUR)	>120 days past due (in EUR)
May - 22	808,346,340.08	0.00	0.00	0.00	0.00
June - 22	806,261,087.38	113,498.64	0.00	0.00	0.00
July - 22	805,298,253.18	120,327.09	113,498.64	0.00	0.00









**Monthly Investor Report** 

Reporting Date: Aug 10, 2022 Payment Date: Aug 22, 2022

Period No.: 3

Monthly Period: July, 2022

Interest Period: July 20, 2022 to Aug 22, 2022

= 33 days

## 20. Seasoning

Initial Portfolio

Group (in months)	Aggregate Principal Balance (in EUR)	Aggregate Principal Balance (in % of total)	Number of Contracts	Number of Contracts (in % of total)
<= 6	234,141,092.14	28.25	9,757	23.62
> 6 - <= 12	242,922,880.74	29.31	11,832	28.65
> 12 - <= 24	310,058,611.35	37.42	17,189	41.62
> 24 - <= 36	40,519,309.75	4.89	2,446	5.92
> 36 - <= 42	1,058,085.40	0.13	77	0.19
> 42 - <= 48	0.00	0.00	0	0.00
> 48 - <= 53	0.00	0.00	0	0.00
> 53	0.00	0.00	0	0.00
Total	828,699,979.38	100.00	41,301	100.00

WA Seasoning (in months): 12.07
Min (in months): 2.00
Max (in months): 39.00









### **Monthly Investor Report**

Reporting Date: Aug 10, 2022 Payment Date: Aug 22, 2022

Period No.: 3

Monthly Period: July, 2022

Interest Period: July 20, 2022 to Aug 22, 2022

= 33 days

#### 20. Seasoning

Current Portfolio

Group (in months)	Aggregate Principal Balance (in EUR)	Aggregate Principal Balance (in % of total)	Number of Contracts	Number of Contracts (in % of total)
<= 6	97,687,882.80	11.79	4,081	9.26
> 6 - <= 12	278,714,921.19	33.63	13,429	30.47
> 12 - <= 24	354,959,382.53	42.83	20,073	45.55
> 24 - <= 36	94,865,291.18	11.45	6,284	14.26
> 36 - <= 42	2,472,433.61	0.30	199	0.45
> 42 - <= 48	0.00	0.00	0	0.00
> 48 - <= 53	0.00	0.00	0	0.00
> 53	0.00	0.00	0	0.00
Total	828,699,911.31	100.00	44,066	100.00

 WA Seasoning Term :
 14,86

 Min :
 2,00

 Max :
 42,00









**Monthly Investor Report** 

Reporting Date: Aug 10, 2022 Payment Date: Aug 22, 2022 3

Period No.:

Monthly Period: July, 2022

Interest Period: July 20, 2022 to Aug 22, 2022

= 33 days

#### 21. Remaining Term

#### **Initial Portfolio**

Group (in months)	Aggregate Principal Balance (in EUR)	Aggregate Principal Balance (in % of total)	Number of Contracts	Number of Contracts (in % of total)
<= 6	4,873,281.28	0.59	667	1.61
> 6 - <= 12	28,512,625.86	3.44	2,364	5.72
> 12 - <= 24	168,513,531.77	20.33	10,463	25.33
> 24 - <= 36	257,862,147.29	31.12	12,603	30.51
> 36 - <= 42	121,200,606.27	14.63	5,625	13.62
> 42 - <= 48	104,153,699.30	12.57	4,326	10.47
> 48 - <= 53	63,126,724.74	7.62	2,435	5.90
> 53	80,457,362.87	9.71	2,818	6.82
Total	828,699,979.38	100.00	41,301	100.00

WA Remaining Term (in months): 34.44 Min (in months): 3.00 Max (in months): 60.00









**Monthly Investor Report** 

Reporting Date: Aug 10, 2022 Payment Date: Aug 22, 2022

Period No.: 3

Monthly Period: July, 2022

Interest Period: July 20, 2022 to Aug 22, 2022

= 33 days

#### 21. Remaining Term

Current Portfolio

Group (in months)	Aggregate Principal Balance (in EUR)	Aggregate Principal Balance (in % of total)	Number of Contracts	Number of Contracts (in % of total)
<= 6	10,866,706.23	1.31	2,499	5.67
> 6 - <= 12	50,547,826.41	6.10	4,146	9.41
> 12 - <= 24	197,637,083.63	23.85	11,847	26.88
> 24 - <= 36	245,964,301.14	29.68	12,158	27.59
> 36 - <= 42	138,431,644.34	16.70	6,251	14.19
> 42 - <= 48	75,109,297.71	9.06	3,140	7.13
> 48 - <= 53	74,283,964.28	8.96	2,791	6.33
> 53	35,859,087.57	4.33	1,234	2.80
Total	828,699,911.31	100.00	44,066	100.00

WA RemainingTerm : 31.78 0.00 Min: Max: 58.00







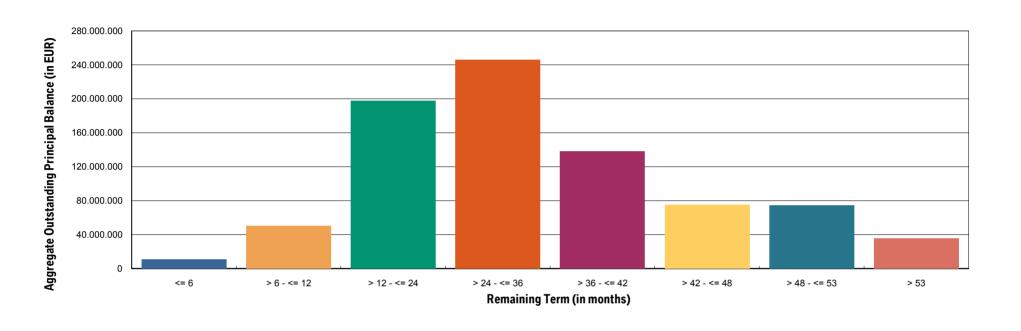


Reporting Date: Aug 10, 2022 Payment Date: Aug 22, 2022 3

Period No.:

Monthly Period: July, 2022

Interest Period: July 20, 2022 to Aug 22, 2022











**Monthly Investor Report** 

Reporting Date: Aug 10, 2022 Payment Date: Aug 22, 2022

Period No.: 3

Monthly Period: July, 2022

Interest Period: July 20, 2022 to Aug 22, 2022

= 33 days

## 22. Original Term

Initial Portfolio

Group (in months)	Aggregate Principal Balance (in EUR)	Aggregate Principal Balance (in % of total)	Number of Contracts	Number of Contracts (in % of total)
<= 6	0.00	0.00	0	0.00
> 6 - <= 12	186,659.27	0.02	70	0.17
> 12 - <= 24	27,587,012.48	3.33	2,814	6.81
> 24 - <= 36	334,249,255.64	40.33	17,665	42.77
> 36 - <= 42	5,910,515.07	0.71	377	0.91
> 42 - <= 48	156,867,316.52	18.93	7,791	18.86
> 48 - <= 53	12,656,144.98	1.53	634	1.54
> 53	291,243,075.42	35.14	11,950	28.93
Total	828,699,979.38	100.00	41,301	100.00

WA Original Term (in months): 46.50
Min (in months): 12.00
Max (in months): 96.00









**Monthly Investor Report** 

Reporting Date: Aug 10, 2022 Payment Date: Aug 22, 2022

Period No.: 3

Monthly Period: July, 2022

Interest Period: July 20, 2022 to Aug 22, 2022

= 33 days

## 22. Original Term

#### Current Portfolio

Group (in months)	Aggregate Principal Balance (in EUR)			
<= 6	0.00	0.00	0	0.00
> 6 - <= 12	114,014.18	0.01	76	0.17
> 12 - <= 24	25,145,543.02	3.03	3,002	6.81
> 24 - <= 36	332,985,999.89	40.18	18,833	42.74
> 36 - <= 42	5,621,133.12	0.68	398	0.90
> 42 - <= 48	157,999,749.26	19.07	8,334	18.91
> 48 - <= 53	12,469,027.45	1.50	667	1.51
> 53	294,364,444.39	35.52	12,756	28.95
Total	828,699,911.31	100.00	44,066	100.00

WA Original Term : 46.64
Min : 12.00
Max : 96.00









**Monthly Investor Report** 

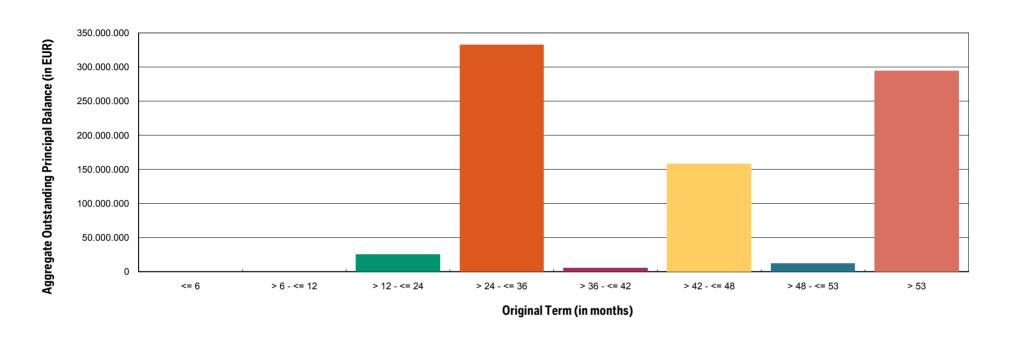
Reporting Date: Aug 10, 2022 Payment Date: Aug 22, 2022 3

Period No.:

Monthly Period: July, 2022

July 20, 2022 to Aug 22, 2022 Interest Period:

= 33 days











**Monthly Investor Report** 

Reporting Date: Aug 10, 2022 Payment Date: Aug 22, 2022

Period No.: 3

Monthly Period: July, 2022

Interest Period: July 20, 2022 to Aug 22, 2022

= 33 days

## 23. Vehicle Class

Initial Portfolio

Group	Aggregate Principal Balance (in EUR)		Number of Contracts	Number of Contracts (in % of total)	
BMW 1 Series	74,820,859.22	9.03	5,523	13.37	
BMW 2 Series	65,783,236.39	7.94		8.77	
BMW 3 Series	86,868,298.74	10.48	4,665	11.30	
BMW 4 Series	44,600,162.47	5.38	1,706	4.13	
BMW 5 Series	94,664,754.78	11.42	4,016	9.72	
BMW 6 Series	6,374,275.25	0.77	217	0.53	
BMW 7 Series	13,267,870.38	1.60	392	0.95	
BMW 8 Series	7,417,895.61	0.90	98	0.24	
BMW X1 Series	61,257,759.96	7.39	3,317	8.03	
BMW X2 Series	13,963,155.25	1.68	595	1.44	
BMW X3 Series	59,052,981.31	7.13	2,326	5.63	
BMW X4 Series	21,675,300.78	2.62	746	1.81	
BMW X5 Series	59,014,303.25	7.12	1,543	3.74	
BMW X6 Series	19,053,698.79	2.30	447	1.08	
BMW X7 Series	8,826,715.08	1.07	121	0.29	
BMW Z Series	12,196,571.55	1.47	390	0.94	
BMWi Series	7,968,610.31	0.96	314	0.76	
MINI	105,403,569.95	12.72	6,734	16.30	
Non BMW Group Models (incl. Motorcycles)	38,058,931.01	4.59	1,887	4.57	
Other BMW Group (incl. Motorcycles)	28,431,029.30	3.43	2,642	6.40	
Total	828,699,979.38	100.00	41,301	100.00	









Reporting Date: Aug 10, 2022 Payment Date: Aug 22, 2022

Period No.: 3

Monthly Period: July, 2022

Interest Period: July 20, 2022 to Aug 22, 2022

= 33 days

#### 23. Vehicle Class

Group	Aggregate Principal Balance (in EUR)	Aggregate Principal Balance (in % of total)	Number of Contracts	Number of Contracts (in % of total)
BMW 1 Series	74,207,597.72	8.95	5,872	13.33
BMW 2 Series	66,013,978.93	7.97	3,885	8.82
BMW 3 Series	86,578,742.70	10.45	4,960	11.26
BMW 4 Series	43,871,515.08	5.29	1,810	4.11
BMW 5 Series	93,999,646.03	11.34	4,284	9.72
BMW 6 Series	6,375,660.32	0.77	230	0.52
BMW 7 Series	12,561,625.81	1.52	404	0.92
BMW 8 Series	7,829,998.16	0.94	108	0.25
BMW X1 Series	62,022,506.46	7.48	3,538	8.03
BMW X2 Series	14,021,166.76	1.69	634	1.44
BMW X3 Series	59,681,525.61	7.20	2,475	5.62
BMW X4 Series	22,391,432.62	2.70	810	1.84
BMW X5 Series	59,159,132.50	7.14	1,645	3.73
BMW X6 Series	19,004,804.34	2.29	468	1.06
BMW X7 Series	8,703,559.70	1.05	131	0.30
BMW Z Series	12,526,998.87	1.51	425	0.96
BMWi Series	7,977,677.86	0.96	336	0.76
MINI	106,494,537.57	12.85	7,210	16.36
Non BMW Group Models (incl. Motorcycles)	37,326,181.78	4.50	2,008	4.56
Other BMW Group (incl. Motorcycles)	27,951,622.49	3.37	2,833	6.43
Total	828,699,911.31	100.00	44,066	100.00









**Monthly Investor Report** 

Reporting Date: Aug 10, 2022 Payment Date: Aug 22, 2022

Period No.: 3

Monthly Period: July, 2022

Interest Period: July 20, 2022 to Aug 22, 2022

= 33 days

## 24. Payment Type

#### Initial Portfolio:

Group	Aggregate Principal Balance (in EUR)	Aggregate Principal Balance (in % of total)	Number of Contracts	Number of Contracts (in % of total)
Direct debit	827,460,604.21 99.85		41,245	99.86
Self payment	1,239,375.17	0.15	56	0.14
Total	828,699,979.38	100.00	41,301	100.00

Group	Aggregate Principal Balance (in EUR)	Aggregate Principal Balance Number (in % of total) of Contracts		Number of Contracts (in % of total)
Direct debit	827,350,490.69	99.84	43,995	99.84
Self payment	1,349,420.62	0.16	71	0.16
Total	828,699,911.31	100.00	44,066	100.00









Reporting Date: Aug 10, 2022 Payment Date: Aug 22, 2022

Period No.: 3

Monthly Period: July, 2022

Interest Period: July 20, 2022 to Aug 22, 2022

= 33 days

## 25. Interest Rates

		Weighted Average Interest Rate (APR in %)
Aggregate Principal Balance (Initial)	828,699,979.38	3.09
Aggregate Outstanding Principal Balance	828,699,911.31	3.08

		Weighted Average Nominal Interest Rate (in %)
Aggregate Principal Balance (Initial)	828,699,979.38	3.04
Aggregate Outstanding Principal Balance	828,699,911.31	3.03









**Monthly Investor Report** 

Reporting Date: Aug 10, 2022 Payment Date: Aug 22, 2022

Period No.: 3

Monthly Period: July, 2022

Interest Period: July 20, 2022 to Aug 22, 2022

= 33 days

## 26. Credit Type

#### Initial Portfolio

Credit Type	Aggregate Principal Balance (in EUR)	Aggregate Principal Balance (in % of total)	Number of Contracts	Number of Contracts (in % of total)
Balloon	822,713,113.07	99.28	40,322	97.63
Equal Instalment Loan	5,986,866.31	0.72	979	2.37
Total	828,699,979.38	100.00	41,301	100.00

Total	828,699,911.31	100.00	44,066	100.00
Equal Instalment Loan	5,445,330.68	0.66	1,048	2.38
Balloon	823,254,580.63	99.34	43,018	97.62
Credit Type	Aggregate Principal Balance (in EUR)			









**Monthly Investor Report** 

Reporting Date: Aug 10, 2022 Payment Date: Aug 22, 2022

Period No.: 3

Monthly Period: July, 2022

Interest Period: July 20, 2022 to Aug 22, 2022

= 33 days

## 27. Contracts per Customer

#### Initial Portfolio

Group	Aggregate Principal Balance (in EUR)	Aggregate Principal Balance (in % of total)	Number of Contracts	Number of Contracts (in % of total)
1	800,321,789.47	96.58	40,236	97.42
2 - 4	24,699,630.97	2.98	927	2.24
5 - 7	1,792,848.78	0.22	52	0.13
8 - 10	160,681.85	0.02	9	0.02
> 10	1,725,028.31	0.21	77	0.19
Total	828,699,979.38	100.00	41,301	100.00

Group	Aggregate Principal Balance (in EUR)	Aggregate Principal Balance (in % of total)	Number of Contracts	Number of Contracts (in % of total)
1	798,936,078.18	96.41	42,868	97.28
2 - 4	26,182,932.85	3.16	1,042	2.36
5 - 7	1,037,901.52	0.13	43	0.10
8 - 10	1,059,740.76	0.13	34	0.08
>10	1,483,258.00	0.18	79	0.18
Total	828,699,911.31	100.00	44,066	100.00









Reporting Date: Aug 10, 2022 Payment Date: Aug 22, 2022

Period No.: 3

Monthly Period: July, 2022

Interest Period: July 20, 2022 to Aug 22, 2022

= 33 days

## 28. Replenishment Conditions

Replenishment Condition	Aggregate Principal Balance (in EUR)	Aggregate Principal Balance (in % of total)	Limit of Aggregate Principal Balance	Condition met?
Single Borrower Limit	476,698.22	0.06	<= 1,000,000.00	yes
Used Vehicle Limit	472,650,239.21	57.04	<= 60.00 %	yes
Commercial Customer Limit	228,227,869.76	27.54	<= 30.00 %	yes

Replenishment Condition	Current Value (in %)	Limit Value (in %)	Condition met?
Weighted Average APR	3.08	2.90	yes









Reporting Date: Aug 10, 2022 Payment Date: Aug 22, 2022 3

Period No.:

Monthly Period: July, 2022

Interest Period: July 20, 2022 to Aug 22, 2022

= 33 days

#### 29. Amortisation

Initial Portfolio

Period	Principal Balance (in EUR)
	828,699,979.38
1	817,669,491.44
2	806,609,774.67
3	794,847,846.85
4	782,960,636.67
5	771,109,973.99
6	758,369,082.47
7	745,493,936.73
8	732,629,307.02
9	719,679,230.97
10	707,169,858.34
11	689,071,929.28
12	671,466,255.44
13	654,061,171.79
14	635,703,948.96
15	617,714,922.17
16	598,081,709.11
17	577,964,001.46
18	557,069,185.42
19	536,868,053.88
20	516,576,829.66
21	496,841,257.58
22	480,950,125.98
23	464,446,075.72
24	446,077,545.88
25	425,694,773.98
26	404,531,342.40
27	383,412,463.97
28	362,394,351.49
29	342,420,811.27
30	322,426,352.95

Period	Principal Balance in EUR	Reduction in EUR
	828,699,911.31	
1	816,039,587.04	12,660,324.27
2	803,787,861.31	12,251,725.73
3	790,579,588.46	13,208,272.85
4	777,330,663.86	13,248,924.60
5	764,073,430.13	13,257,233.73
6	750,521,841.68	13,551,588.45
7	737,587,490.73	12,934,350.95
8	718,789,339.82	18,798,150.91
9	700,556,179.48	18,233,160.34
10	682,871,320.75	17,684,858.73
11	664,019,472.90	18,851,847.85
12	645,396,903.63	18,622,569.27
13	625,084,253.62	20,312,650.01
14	604,297,668.74	20,786,584.88
15	582,613,265.12	21,684,403.62
16	561,840,435.25	20,772,829.87
17	540,982,501.94	20,857,933.31
18	520,370,298.37	20,612,203.57
19	503,936,604.88	16,433,693.49
20	486,635,603.57	17,301,001.31
21	467,281,161.88	19,354,441.69
22	446,137,053.21	21,144,108.67
23	423,838,170.72	22,298,882.49
24	402,160,932.27	21,677,238.45
25	380,526,504.16	21,634,428.11
26	359,524,004.25	21,002,499.91
27	338,607,906.48	20,916,097.77
28	319,167,972.07	19,439,934.41
29	296,583,849.83	22,584,122.24
30	276,883,419.20	19,700,430.63









## 29. Amortisation

Initial Portfolio

Period	Principal Balance (in EUR)
31	303,429,210.99
32	281,374,705.28
33	262,532,483.10
34	245,487,287.63
35	234,105,986.33
36	222,191,306.41
37	210,446,227.24
38	197,627,303.43
39	183,799,325.45
40	169,951,736.64
41	155,716,376.60
42	137,835,082.77
43	122,155,646.03
44	107,583,765.39
45	96,445,685.48
46	86,972,062.76
47	81,186,222.62
48	73,849,799.97
49	66,628,967.68
50	59,418,477.50
51	52,114,360.04
52	45,167,145.08
53	38,362,553.32
54	31,048,331.49
55	23,513,424.13
56	14,161,755.28
57	7,332,958.70
58	3,111.11
59	1,559.18
60	0.00

#### Current Portfolio

Period	Principal Balance in EUR	Reduction in EUR
31	259,237,636.88	17,645,782.32
32	246,734,919.85	12,502,717.03
33	233,264,687.28	13,470,232.57
34	220,886,440.66	12,378,246.62
35	207,579,383.31	13,307,057.35
36	193,056,743.85	14,522,639.46
37	178,564,271.87	14,492,471.98
38	163,770,081.01	14,794,190.86
39	145,655,004.76	18,115,076.25
40	129,423,428.51	16,231,576.25
	, ,	
41	114,229,840.78	15,193,587.73
42	102,648,025.98	11,581,814.80
43	92,958,363.75	9,689,662.23
44	86,372,830.27	6,585,533.48
45	78,408,752.93	7,964,077.34
46	70,900,285.10	7,508,467.83
47	63,562,222.01	7,338,063.09
48	55,876,164.43	7,686,057.58
49	48,577,543.30	7,298,621.13
50	41,489,102.39	7,088,440.91
51	34,172,823.91	7,316,278.48
52	26,409,493.78	7,763,330.13
53	16,803,196.02	9,606,297.76
54	9,747,332.19	7,055,863.83
55	2,075,990.31	7,671,341.88
56	1,090,817.03	985,173.28
57	329,020.15	761,796.88
58	0.00	329,020.15
59	0.00	0.00
60	0.00	0.00

Reporting Date:

Payment Date:

Monthly Period: Interest Period:

Period No.:

Aug 10, 2022

Aug 22, 2022

= 33 days

July 20, 2022 to Aug 22, 2022

3 July, 2022









## 30. Priority of Payments

#### All values in EUR

Available Distribution Amount	+	30,247,412.66
Taxes	-	0.00
Trustee Payment	-	0.00
Senior Expenses	-	12,583.04
Swap Net Payment	-	708,125.00
Class A Interest	-	192,525.00
Class B Interest	-	72,144.29
Cash Reserve	-	4,995,000.00
Replenishment Amount	-	23,167,832.40
Principal Class A	-	0.00
Principal Class B	-	0.00
Swap Termination Event	-	0.00
Subordinated Loan Interest	-	7,692.30
Subordinated Loan Principal	-	0.00
Seller	-	1,091,510.63

Reporting Date: Aug 10, 2022 Payment Date: Aug 22, 2022

Period No.: 3

Monthly Period: July, 2022

Interest Period: July 20, 2022 to Aug 22, 2022

= 33 days









Reporting Date: Aug 10, 2022 Payment Date: Aug 22, 2022

Period No.:

Monthly Period: July, 2022

Interest Period: July 20, 2022 to Aug 22, 2022

3

= 33 days

## 31. Transaction Costs

Cost Category (in EUR)	Class A	Class B	Subordinated Loan	Total
Senior Expenses				0.00
Interest accrued for the Period	192,525.00	72,144.29	7,692.30	272,361.59
Interest payments for the Period	192,525.00	72,144.29	7,692.30	272,361.59
Cumulative Interest Payments	296,100.00	207,681.43	20,425.67	524,207.10
Unpaid Interest for the Period	0.00	0.00	0.00	0.00
Cumulative Unpaid Interest	0.00	0.00	0.00	0.00









Reporting Date: Aug 10, 2022 Payment Date: Aug 22, 2022 3

Period No.:

Monthly Period: July, 2022

Interest Period: July 20, 2022 to Aug 22, 2022

= 33 days

## 32. Ratings

	Fitch	S&P	Moodys	DBRS
Notes - current ratings				
Class A	AAA	N/A	Aaa	N/A
Class B	N/A	N/A	N/A	N/A

			Fitch	S&P	Moodys	DBRS	Trigger Breached
Transaction Parties -	current ratings	•					
	BMW AG	long term	N/A	Α	A2	A high	no
		short term	N/A	A-1	P-1	N/A	no
Issuer Account Bank:	The Bank of New York Mellon	long term	AA+	N/A	Aa1	N/A	no
		short term	F1+	N/A	P-1	N/A	no
Swap Provider:	Skandinaviska Enskilda Banken AB	long term	AA	N/A	Aa3	N/A	no
-		short term	F1+	N/A	P-1	N/A	no

			Fitch	S&P	Moodys	DBRS
Transaction Parties -	required ratings	•				
	BMW AG	long term	BBB	N/A	Baa1	N/A
		short term	F2	N/A	P-2	N/A
Issuer Account Bank:	The Bank of New York Mellon	long term	Α	N/A	A2	N/A
		short term	F1	N/A	P-1	N/A
Swap Provider:	Skandinaviska Enskilda Banken AB	long term	Α	N/A	Baa1	N/A
		short term	F1	N/A	N/A	N/A









Reporting Date: Aug 10, 2022 Payment Date: Aug 22, 2022 3

Period No.:

Monthly Period: July, 2022

Interest Period: July 20, 2022 to Aug 22, 2022

= 33 days

## 33. Swap Counterparty Data

Swap Counterparty Data	
Swap counterparty provider	Skandinaviska Enskilda Banken AB (publ)
Swap termination event	No

Swap Data	
Swap type	Fixed floating interest rate swap
Notional amount (in EUR)	750,000,000.00
Fixed rate (in %)	0.7810
Floating rate (Euribor in %)	-0.3200
Net swap payments (in EUR) (- from SPV / + to SPV)	-708,125.00