









Monthly Investor Report

Reporting Date: Nov 10, 2022 Payment Date: Nov 21, 2022

Period No.: 30 Monthly Period: Oct, 2022

Interest Period: Oct 20, 2022 to Nov 21, 2022

= 32 days

Index

- 1. Contact Information
- 2. Reporting Contact Details
- 3. Counterparty History & Noteworthy Transaction Events
- 4. Overview Dates
- 5. Portfolio Information
- 6. Reserves
- 7. Performance Data
- 8. Defaulted Amount & Recovery Amount
- 9. Defaulted Amount & Recovery Amount Loan Level Data
- 10. Outstanding Note Balance
- 11. Original Principal Balance
- 12. Aggregate Principal Balance
- 13. Aggregate Outstanding Principal Balance
- 14. Down Payments
- 15. Borrower Concentration
- 16. Geographical Distribution
- 17. Car Type & Customer Group
- 18. Delinquencies
- 19. Seasoning
- 20. Remaining Term
- 21. Original Term
- 22. Vehicle Class
- 23. Payment Type
- 24. Interest Rates
- 25. Credit Type
- 26. Contracts per Customer
- 27. Amortisation
- 28. Priority of Payments
- 29. Transaction Costs
- 30. Ratings
- 31. Swap Counterparty Data









Monthly Investor Report

Reporting Date: Nov 10, 2022 Payment Date: Nov 21, 2022

Period No.: 30 Monthly Period: Oct, 2022

Interest Period: Oct 20, 2022 to Nov 21, 2022

= 32 days

1. Contact Information

Transaction Parties

Issuer:

Bavarian Sky S.A.

Acting in respect of its Compartment German Auto Loans 10

287-289 route d'Arlon L-1150 Luxembourg

Luxembourg

Attn.: The Directors

LU-BavarianSky@intertrustgroup.com

+352 26 56 31 71

Corporate Administrator: Intertrust (Luxembourg) S.à r.l.

6, Rue Eugène Ruppert L-2453 Luxembourg

Luxembourg

Attn.: BUO - Capital Markets

LU-BavarianSky@intertrustgroup.com

+352 26 44 91

Originator/Servicer: BMW Bank GmbH

Lilienthalallee 26 80939 Munich Germany

Attn.: ABS Servicing Team abs.bmwgroup@bmw.de









Monthly Investor Report

Reporting Date: Nov 10, 2022 Payment Date: Nov 21, 2022

Period No.: 30 Monthly Period: Oct, 2022

Interest Period: Oct 20, 2022 to Nov 21, 2022

= 32 days

1. Contact Information

Transaction Parties

Calculation Agent/Paying Agent

The Bank of New York Mellon

160 Queen Victoria Street

EC4V 4AL London United Kingdom

Attn.: BNYM Structured Finance Team 8

BNYM.Structured.Finance.Team.8@bnymellon.com

Trustee: BNY MELLON CORPORATE TRUSTEE SERVICES LIMITED

160 Queen Victoria Street

EC4V 4AL London United Kingdom

Attn.: BNYM Structured Finance Team 8

BNYM.Structured.Finance.Team.8@bnymellon.com

Issuer Account Bank: The Bank of New York Mellon

Friedrich-Ebert-Anlage 49, Messeturm

60327 Frankfurt am Main

Germany

Attn.: BNYM Structured Finance Team 8

BNYM.Structured.Finance.Team.8@bnymellon.com









Monthly Investor Report

1. Contact Information

Transaction Parties

Data Trustee: The Bank of New York Mellon

Friedrich-Ebert-Anlage 49, Messeturm

60327 Frankfurt am Main

Germany

Attn.: BNYM Structured Finance Team 8

BNYM.Structured.Finance.Team.8@bnymellon.com

Swap Counterparty: Skandinaviska Enskilda Banken AB

Kungsträdgardsgatan 8 SE-106 40 Stockholm

Sweden

TDLegal@seb.de

Rating Agencies: FITCH RATINGS LTD

30 North Colonnade, Canary Wharf

E14 5GN London United Kingdom

ABSsurveillance@fitchratings.com

MOODY'S INVESTORS SERVICE ESPAÑA SA

Principe de Vergara, 131 - 6 floor

28002 Madrid

Spain

monitor.abs@moodys.com

Reporting Date: Nov 10, 2022 Payment Date: Nov 21, 2022

Period No.: 30 Monthly Period: Oct, 2022

Interest Period: Oct 20, 2022 to Nov 21, 2022

= 32 days









Monthly Investor Report

2. Reporting Contact Details

Contact for Servicer Report (Portfolio related information in Investor Report)

Contact for Investor Reporting: BMW Bank GmbH

Lilienthalallee 26 80939 Munich Germany

Attn.: ABS Servicing Team abs.bmwgroup@bmw.de

Calculation Agent: The Bank of New York Mellon

160 Queen Victoria Street

EC4V 4AL London United Kingdom

BNYM.Structured.Finance.Team.8@bnymellon.com

Reporting Date: Nov 10, 2022 Payment Date: Nov 21, 2022

Period No.: 30 Monthly Period: Oct, 2022

Interest Period: Oct 20, 2022 to Nov 21, 2022

= 32 days









Monthly Investor Report

Reporting Date: Nov 10, 2022 Payment Date: Nov 21, 2022

Period No.: 30 Monthly Period: Oct, 2022

Interest Period: Oct 20, 2022 to Nov 21, 2022

= 32 days

3. Counterparty History & Notheworthy Transaction Events

Counterparty History (to be added if applicable)

None.

Noteworthy Transaction Events (to be added if applicable)

None.







Reporting Date: Nov 10, 2022 Payment Date: Nov 21, 2022

Period No.: 30 Monthly Period: Oct, 2022

Interest Period: Oct 20, 2022 to Nov 21, 2022

= 32 days

Compartment German Auto Loans 10 Monthly Investor Report

4. Overview Dates

Initial Cut-Off Date: 30/04/2020 **Issue Date: Legal Maturity Date:** 01/05/2020 20/05/2027 **Reporting Date** 10/11/2022 **Investor Reporting Date** 17/11/2022 18/10/2022 **Interest Determination Date Reporting Frequency:** monthly Monthly Period No. (since Issue Date): (since Issue Date) 30 **Payment Date:** 21/11/2022 **Next Payment Date** 20/12/2022 **Monthly Period:** 01/10/2022 31/10/2022 until









Monthly Investor Report

Reporting Date: Nov 10, 2022 Payment Date: Nov 21, 2022

Period No.: 30 Monthly Period: Oct, 2022

Interest Period: Oct 20, 2022 to Nov 21, 2022

= 32 days

5. Portfolio Information

current period prior pariod

| | current period | prior period | |
|---|---|---|--|
| Outstanding receivables (in EUR) | Aggregate outstanding principal balance | Aggregate outstanding principal balance | |
| Beginning of period | 276,855,598.97 | 290,920,047.56 | |
| Scheduled principal payments | 19,895,911.67 | 8,135,106.81 | |
| Prepayment* principal | 4,531,644.89 | 5,240,271.93 | |
| Prepayments* number of contracts | 274 | 334 | |
| Repurchases* principal | 630,558.33 | 656,391.56 | |
| Repurchases* number of contracts | 33 | 34 | |
| Total principal collections | 25,058,114.89 | 14,031,770.30 | |
| Total interest collections | 745,776.38 | 792,067.41 | |
| Defaulted Amounts | 25,517.47 | 79,168.61 | |
| Recoveries | 16,054.68 | 46,490.32 | |
| Late Recoveries | 293.98 | 4,577.51 | |
| End of Period | 251,788,021.29 | 276,855,598.97 | |
| Current prepayment rate (appualised) in % | 19 23 | 20.11 | |

| Current prepayment rate (annualised) in % | 19.23 | 20.11 |
|---|-------|-------|
|---|-------|-------|

^{*} Prepayments are defined as all contracts that are early settled by the borrower and repurchases are defined as all contracts that are repurchased due to modification of contract.









Reporting Date: Nov 10, 2022 Payment Date: Nov 21, 2022

Period No.: 30 Monthly Period: Oct, 2022

Interest Period: Oct 20, 2022 to Nov 21, 2022

= 32 days

6. Reserves

| Cash Reserve | in EUR |
|---|--------------|
| Outstanding cash reserve beginning of period | 3,790,000.00 |
| Interest on cash reserve - previous period | 0.00 |
| Required cash reserve | 3,790,000.00 |
| Outstanding cash reserve end of period | 3,790,000.00 |
| Commingling Reserve | in EUR |
| Outstanding Commingling Reserve end of period | 0.00 |

| Triggers* | | | | | | | | | | |
|---------------------|-------------------------|------------------------|------------|-------------|------------|----------------|--|--|--|--|
| | | Required Rating BMW AG | | | | | | | | |
| Reserves | | Fitch | S&P | Moody's | DBRS | Trigger Breach | | | | |
| Commingling Reserve | Long Term Short Term | BBB F2 | N/A N/A | Baa1 P-2 | N/A N/A | no no | | | | |

| Current Rating BMW AG | | | | | | | |
|------------------------|-----|-----|-----|--------|--|--|--|
| Fitch S&P Moody's DBRS | | | | | | | |
| Long Term | N/A | А | A2 | A high | | | |
| Short Term | N/A | A-1 | P-1 | N/A | | | |

^{*} Breach of this trigger in conjunction with any other event as set out in the Servicing Agreement and/or the Receivables Purchase Agreement will oblige BMW Bank GmbH to post additional cash collateral or change the sweep frequency (from the collections account to the issuer account) from monthly to daily.

The Reserves will be adjusted on a monthly basis and shall be deposited in the Issuer Account and exclusively reserved to cover risks.









Monthly Investor Report

Reporting Date: Nov 10, 2022 Payment Date: Nov 21, 2022

Period No.: 30

0.08

Monthly Period: Oct, 2022 Interest Period: Oct 20, 2022 to Nov 21, 2022

= 32 days

7. Performance Data

Aggregate outstanding notes balance

61-90 days past due current period

 Beginning of period (in EUR)
 240,665,321.30

 End of period (in EUR)
 214,951,099.64

| Ratios | | |
|--|------------|--------|
| 31-60 days past due | (in EUR) | (in %) |
| 31- 60 days past due period before previous period | 493,762.50 | 0.17 |
| 31- 60 days past due previous period | 562,207.26 | 0.20 |
| 31- 60 days past due current period | 387,241.39 | 0.15 |
| 61- 90 days past due | (in EUR) | (in %) |
| 61-90 days past due period before previous period | 339,853.46 | 0.12 |
| 61- 90 days past due previous period | 163,795.87 | 0.06 |

| ſ | Cumulative Net Loss Ratio | Current ratio | Trigger | Trigger breach |
|---|----------------------------------|---------------|---------|----------------|
| | Cumulative Net Loss Ratio (in %) | 0.18 | 1.00 | No |

207,344.40

| Performance data | | |
|---|--------------|--|
| Number of contracts being 31 - 60 days delinquent | 18 | |
| Number of contracts being 61 - 90 days delinquent | 11 | |
| Balance of contracts being 31 - 60 days delinquent (in EUR) | 387,241.39 | |
| Balance of contracts being 61 - 90 days delinquent (in EUR) | 207,344.40 | |
| Defaulted amounts (in EUR) | 25,517.47 | |
| Cumulative defaulted amounts (in EUR) | 3,006,833.26 | |
| Recoveries (in EUR) | 16,054.68 | |
| Cumulative recoveries (in EUR) | 1,682,437.63 | |









Reporting Date: Nov 10, 2022 Payment Date: Nov 21, 2022

Period No.: 30 Monthly Period: Oct, 2022

Interest Period: Oct 20, 2022 to Nov 21, 2022

= 32 days

8. Defaulted Amount & Recovery Amount

(as at end of Monthly Period)

| Collection Period | No. of Defaulted Agreements in Collection Period | Defaulted Amount in Collection Period (in EUR) | Cumulative Defaulted Amount since Initial Cut-Off Date (in EUR) | Cumulative Amount of Purchased Receivables (in EUR) | Cumulative Gross Loss Ratio (in %) | Recovery Amount in Collection Period (in EUR) | Cumulative Recoveries since Initial Cut-Off Date (in EUR) | Cumulative Net Losses (in EUR) | Cumulative Net Loss Ratio (in %) |
|----------------------|--|--|--|--|--|---|--|--------------------------------------|---|
| Apr - 20 | 0 | n/a | n/a | 756,749,990.28 | n/a | n/a | n/a | n/a | n/a |
| May - 20 | 5 | 25.82 | 25.82 | 756,749,990.28 | 0.00 | 0.00 | 0.00 | 25.82 | 0.00 |
| June - 20 | 12 | 61.27 | 87.09 | 756,749,990.28 | 0.00 | 0.00 | 0.00 | 87.09 | 0.00 |
| July - 20 | 11 | 32,697.91 | 32,785.00 | 756,749,990.28 | 0.00 | 28,084.92 | 28,084.92 | 4,700.08 | 0.00 |
| Aug - 20 | 4 | 16.57 | 32,801.57 | 756,749,990.28 | 0.00 | -5.15 | 28,079.77 | 4,721.80 | 0.00 |
| Sept - 20 | 6 | 9.87 | 32,811.44 | 756,749,990.28 | 0.00 | -5.15 | 28,074.62 | 4,736.82 | 0.00 |
| Oct - 20 | 11 | 51,758.83 | 84,570.27 | 756,749,990.28 | 0.01 | 40,740.50 | 68,815.12 | 15,755.15 | 0.00 |
| Nov - 20 | 5 | 32,993.26 | 117,563.53 | 756,749,990.28 | 0.02 | 31,433.33 | 100,248.45 | 17,315.08 | 0.00 |
| Dec - 20 | 4 | -35.27 | 117,528.26 | 756,749,990.28 | 0.02 | -59.05 | 100,189.40 | 17,338.86 | 0.00 |
| Jan - 21 | 12 | 127,585.81 | 245,114.07 | 756,749,990.28 | 0.03 | 71,896.03 | 172,085.43 | 73,028.64 | 0.01 |
| Feb - 21 | 7 | 171,454.19 | 416,568.26 | 756,749,990.28 | 0.06 | 95,984.27 | 268,069.70 | 148,498.56 | 0.02 |
| Mar - 21 | 11 | 129,300.59 | 545,868.85 | 756,749,990.28 | 0.07 | 9,586.57 | 277,656.27 | 268,212.58 | 0.04 |
| Apr - 21 | 17 | 187,655.60 | 733,524.45 | 756,749,990.28 | 0.10 | 56,235.55 | 333,891.82 | 399,632.63 | 0.05 |
| May - 21 | 13 | 151,945.16 | 885,469.61 | 756,749,990.28 | 0.12 | 56,650.45 | 390,542.27 | 494,927.34 | 0.07 |
| June - 21 | 18 | 147,990.62 | 1,033,460.23 | 756,749,990.28 | 0.14 | 82,936.44 | 473,478.71 | 559,981.52 | 0.07 |
| July - 21 | 8 | 177,590.63 | 1,211,050.86 | 756,749,990.28 | 0.16 | 89,884.06 | 563,362.77 | 647,688.09 | 0.09 |
| Aug - 21 | 9 | 32,825.58 | 1,243,876.44 | 756,749,990.28 | 0.16 | 10,234.29 | 573,597.06 | 670,279.38 | 0.09 |
| Sept - 21 | 8 | 95,648.04 | 1,339,524.48 | 756,749,990.28 | 0.18 | 31,061.79 | 604,658.85 | 734,865.63 | 0.10 |
| Oct - 21 | 15 | 159,267.83 | 1,498,792.31 | 756,749,990.28 | 0.20 | 112,360.19 | 717,019.04 | 781,773.27 | 0.10 |
| Nov - 21 | 11 | 99,430.35 | 1,598,222.66 | 756,749,990.28 | 0.21 | 83,560.71 | 800,579.75 | 797,642.91 | 0.11 |
| Dec - 21 | 11 | 49,459.02 | 1,647,681.68 | 756,749,990.28 | 0.22 | 46,253.21 | 846,832.96 | 800,848.72 | 0.11 |
| Jan - 22 | 11 | 37,404.96 | 1,685,086.64 | 756,749,990.28 | 0.22 | 25,676.28 | 872,509.24 | 812,577.40 | 0.11 |
| Feb - 22 | 17 | 167,127.59 | 1,852,214.23 | 756,749,990.28 | 0.24 | 59,125.68 | 931,634.92 | 920,579.31 | 0.12 |
| Mar - 22 | 21 | 142,747.16 | 1,994,961.39 | 756,749,990.28 | 0.26 | 73,968.21 | 1,005,603.13 | 989,358.26 | 0.13 |
| Apr - 22 | 11 | 182,831.29 | 2,177,792.68 | 756,749,990.28 | 0.29 | 133,559.37 | 1,139,162.50 | 1,038,630.18 | 0.14 |
| May - 22 | 14 | 270,778.94 | 2,448,571.62 | 756,749,990.28 | 0.32 | 155,349.23 | 1,294,511.73 | 1,154,059.89 | |
| June - 22 | 14 | 167,962.12 | 2,616,533.74 | 756,749,990.28 | 0.35 | 138,686.67 | 1,433,198.40 | 1,183,335.34 | 0.16 |
| July - 22 | 17 | 176,555.16 | 2,793,088.90 | 756,749,990.28 | 0.37 | 118,665.39 | 1,551,863.79 | 1,241,225.11 | 0.16 |
| Aug - 22 | 20 | 109,058.28 | 2,902,147.18 | 756,749,990.28 | | 68,028.84 | 1,619,892.63 | 1,282,254.55 | |
| Sept - 22 | 13 | 79,168.61 | 2,981,315.79 | 756,749,990.28 | | 46,490.32 | 1,666,382.95 | 1,314,932.84 | 0.17 |
| Oct - 22 | 18 | 25,517.47 | 3,006,833.26 | 756,749,990.28 | | 16,054.68 | 1,682,437.63 | 1,324,395.63 | |









Reporting Date: Nov 10, 2022 Payment Date: Nov 21, 2022

Period No.: 30 Monthly Period: Oct, 2022

Interest Period: Oct 20, 2022 to Nov 21, 2022

= 32 days

9. Defaulted Amount & Recovery Amount - Loan Level Data

| | Month / Year of Default | Month / Year of Loan Origination | Initial Principal Balance (in EUR) | Principal Balance of Loan at Default (in EUR) | Recovery Total (in EUR) | Principal Balance End of Period (in EUR) | Object Type (new / used) | Vehicle Series | Customer Type (private / commercial) | Out of Deal (Month / Year) |
|----|----------------------------|--|--|---|----------------------------|---|-----------------------------------|-----------------------------------|---|----------------------------------|
| 1 | Julv - 20 | Jan - 20 | 23.341.05 | 23.169.28 | 17.274.74 | 5.894.54 | New | 1 Series | Private | |
| 2 | Oct - 20 | Oct - 19 | 17.004.33 | 16.438.30 | 12.285.00 | 4.153.30 | Used | 4 Series | Private | |
| 3 | Oct - 20 | Nov - 19 | 35.273.11 | 35.273.11 | 28.455.50 | | Used | 2 Series | Private | |
| 4 | Nov - 20 | Nov - 19 | 14.138.13 | 13.862.18 | 13.862.18 | _ | Used | 3 Series | Private | |
| 5 | Nov - 20 | Jan - 20 | 20.981.25 | 20.451.09 | 20.451.09 | | Used | Non BMW Group (incl. Motorcycles) | Commercial | |
| 6 | Jan - 21 | Jan - 20 | 21.076.09 | 19.976.40 | 8.733.96 | 11.242.44 | Used | 5 Series | Commercial | |
| 7 | Jan - 21 | Julv - 19 | 50.163.37 | 46.920.86 | 39.520.96 | | New | X6 Series | Commercial | |
| 8 | Jan - 21 | Apr - 19 | 19.280.57 | 19.280.57 | 0.00 | | New | Non BMW Group (incl. Motorcycles) | Commercial | |
| 9 | Jan - 21 | Mav - 19 | 7.892.67 | 6.772.90 | 6.772.90 | | Used | 3 Series | Private | |
| 10 | Feb - 21 | Feb - 20 | 20.405.55 | 9.152.96 | -8.20 | | Used | 1 Series | Commercial | |
| 11 | Feb - 21 | Jan - 20 | 77.160.70 | 73.763.75 | 40.420.46 | | New | 6 Series | Commercial | |
| 12 | Feb - 21 | Julv - 19 | 51.151.49 | 47.721.20 | 27.852.36 | 19.868.84 | New | 5 Series | Commercial | |
| 13 | Feb - 21 | Jan - 20 | 30.270.81 | 30.270.81 | 21.818.61 | 8.452.20 | New | 1 Series | Commercial | |
| 14 | Mar - 21 | Feb - 20 | 42.434.40 | 42.111.59 | 0.00 | 42.111.59 | New | 3 Series | Commercial | |
| 15 | Mar - 21 | Feb - 20 | 33.576.63 | 32.608.57 | 0.00 | 32.633.49 | New | 2 Series | Private | |
| 16 | Mar - 21 | Feb - 20 | 40.415.34 | 10.723.30 | 10.723.30 | | New | 3 Series | Private | |
| 17 | Mar - 21 | Feb - 20 | 42.764.23 | 42.073.61 | 0.00 | | New | X3 Series | Commercial | |
| 18 | Apr - 21 | Oct - 19 | 20.000.03 | 19.492.57 | 8.399.95 | | New | Non BMW Group (incl. Motorcycles) | Commercial | |
| 19 | Apr - 21 | Sept - 19 | 19.831.69 | 19.321.77 | 8.939.41 | 10.382.36 | New | Non BMW Group (incl. Motorcycles) | Commercial | |
| 20 | Apr - 21 | Oct - 19 | 9.582.42 | 9.375.62 | 4.013.20 | 5.362.42 | Used | 2 Series | Commercial | |
| 21 | Apr - 21 | Oct - 19 | 9.399.44 | 9.145.48 | 7.770.93 | 1.374.55 | Used | 1 Series | Commercial | |
| 22 | Apr - 21 | Oct - 19 | 16.603.42 | 15.564.27 | 11.171.63 | 4.487.51 | New | 1 Series | Commercial | |
| 23 | Apr - 21 | Mar - 19 | 10.135.33 | 7.567.62 | 7.567.62 | 0.00 | Used | 2 Series | Private | |
| 24 | Apr - 21 | Feb - 20 | 21.510.22 | 19.945.20 | 17.123.69 | 2.821.51 | New | Other BMW Group | Private | |
| 25 | Apr - 21 | Oct - 19 | 27.895.63 | 27.326.17 | 27.326.17 | 0.00 | Used | 3 Series | Private | |
| 26 | Mav - 21 | Sept - 19 | 19.831.73 | 19.149.35 | 7.013.36 | | New | Non BMW Group (incl. Motorcycles) | Commercial | |
| 27 | Mav - 21 | Jan - 19 | 23.073.14 | 22.840.77 | 20.927.03 | 1.913.74 | Used | 4 Series | Private | |
| 28 | Mav - 21 | Oct - 19 | 14.397.39 | 14.194.65 | 14.194.65 | 0.00 | Used | 3 Series | Private | |
| 29 | Mav - 21 | Oct - 19 | 15.599.50 30.981.85 | 14.950.50 29.197.76 | 0.00 | 1 | New New | MINI MINI | Commercial | |
| 30 | Mav - 21 | Nov - 19 | 10.431.28 | 7.449.02 | 20.829.29 1.387.26 | | | MINI X1 Series | Commercial | |
| 31 | June - 21 | Nov - 19 | | | | | Used Used | | Commercial | |
| 32 | June - 21 June - 21 | Nov - 19 Nov - 19 | 5.372.82 46.155.83 | 4.944.84 39.553.10 | 4.384.67 27.943.91 | 560.17 11.609.19 | Usea New | 1 Series 2 Series | Private Private | |
| 34 | June - 21 June - 21 | Feb - 20 | 14.697.77 | 14.143.79 | | 0.00 | Used | | Private Private | |
| 35 | June - 21 June - 21 | Oct - 19 | 33.159.86 | 29.011.36 | 14.143.79 16.848.93 | 12.162.43 | New New | 3 Series 1 Series | Private Private | |
| 36 | June - 21 June - 21 | Nov - 19 | 11.041.35 | 10.575.53 | 967.97 | 9.607.56 | Used | Non BMW Group (incl. Motorcycles) | Commercial | |
| 37 | June - 21 | Oct - 19 | 15.956.93 | 14.923.13 | 0.00 | 14.923.13 | Used | 5 Series | Private | |









Reporting Date: Nov 10, 2022 Payment Date: Nov 21, 2022

Period No.: 30

Monthly Period: Oct, 2022 Interest Period: Oct 20, 2022 to Nov 21, 2022

= 32 days

9. Defaulted Amount & Recovery Amount - Loan Level Data

| | Month / Year of Default | Month / Year of Loan Origination | Initial Principal Balance (in EUR) | Principal Balance of Loan at Default (in EUR) | , , , , | Principal Balance End of Period (in EUR) | Object Type (new / used) | Vehicle Series | Customer Type (private / commercial) | Out of Deal (Month / Year) |
|----------|----------------------------|--|--|---|-----------------------|---|-----------------------------------|-----------------------------------|---|----------------------------------|
| 38 | Julv - 21 | Dec - 19 | 18.921.49 | 17.806.99 | 9.420.09 | 8.386.90 | Used | Non BMW Group (incl. Motorcycles) | Commercial | |
| 39 | Julv - 21 | Feb - 20 | 39.136.67 | 38.550.95 | 0.00 | 38.550.95 | New | 3 Series | Commercial | |
| 40 | Julv - 21 | Dec - 19 | 18.882.78 | 17.681.56 | 9.330.80 | | New | Non BMW Group (incl. Motorcycles) | Commercial | |
| 41 | Julv - 21 | Feb - 20 | 62.970.33 | 59.321.82 | 50.154.40 | _ | New | X5 Series | Commercial | |
| 42 | Julv - 21 | Dec - 19 | 25.186.25 | 24.065.33 | 24.065.33 | 0.00 | Used | X5 Series | Commercial | |
| 43 | Aua - 21 | Oct - 19 | 23.257.73 | 20.606.35 | 13.680.88 | 6.925.47 | Used | 5 Series | Commercial | |
| 44 | Aua - 21 | Dec - 19 | 18.882.78 | 7.770.37 | -85.92 | 7.856.29 | New | Non BMW Group (incl. Motorcycles) | Commercial | |
| 45 | Aua - 21 | Feb - 20 | 7.452.68 | 6.943.40 | 0.00 | | Used | Non BMW Group (incl. Motorcycles) | Commercial | |
| 46 | Sept - 21 | Julv - 19 | 9.664.12 | 7.326.27 | 4.642.43 | 2.696.72 | Used | 3 Series | Commercial | |
| 47 | Sept - 21 | Feb - 20 | 45.993.04 | 40.724.16 | 22.163.56 | 18.560.60 | New | 5 Series | Commercial | |
| 48 | Sept - 21 | Feb - 20 | 15.695.33 | 14.592.97 | 9.001.22 | | Used | 3 Series | Private | |
| 49 | Oct - 21 Oct - 21 | Dec - 19 | 12.553.26 7.405.50 | 10.371.75 5.996.32 | 5.298.00 | 5.073.75 2.074.50 | Used | 5 Series | Private | |
| 50 | Oct - 21 | Sept - 19 Julv - 19 | 7.405.50 65.644.79 | 58.250.73 | 3.921.82 48.986.80 | 9.267.91 | Used New | 3 Series 7 Series | Private | |
| 51 52 | Oct - 21 | Feb - 19 | 97.630.39 | 15.661.76 | 3.873.51 | 11.788.25 | New | | Commercial | |
| 53 | Nov - 21 | Apr - 19 | 6.704.68 | 3.480.98 | 2.467.08 | 1.013.90 | Used | 5 Series MINI | Commercial Private | |
| 54 | Nov - 21 | Abr - 19 | 21,716,71 | 10.775.78 | 10.775.78 | | Used | X3 Series | Private | |
| 55 | Nov - 21 | Jan - 20 | 20.976.46 | 18.664.37 | 17.093.08 | - | Used | 5 Series | Commercial | |
| 56 | Nov - 21 | July - 19 | 42.362.80 | 556.24 | 0.00 | | Used | X5 Series | Commercial | |
| 57 | Dec - 21 | Nov - 19 | 12.756.24 | 10.382.62 | 6.314.70 | 4.139.87 | Used | 5 Series | Commercial | |
| 58 | Jan - 22 | Sept - 19 | 14.957.39 | 10.050.83 | 7.855.08 | 2.264.52 | Used | MINI | Commercial | |
| 59 | Feb - 22 | Jan - 20 | 17.979.95 | 13.590.63 | 13.590.63 | 0.00 | Used | X5 Series | Commercial | |
| 60 | Feb - 22 | Dec - 19 | 114.189.63 | 97,116,16 | 0.00 | 97.116.16 | New | 7 Series | Commercial | |
| 61 | Feb - 22 | Feb - 20 | 28.054.22 | 23.430.64 | 23,430,64 | 0.00 | Used | 3 Series | Private | |
| 62 | Feb - 22 | Nov - 19 | 10.469.25 | 7,220,09 | 4.349.94 | 2.878.84 | Used | 5 Series | Private | |
| 63 | Feb - 22 | Oct - 19 | 13.569.56 | 10.829.65 | 0.00 | | Used | Other BMW Group | Private | |
| 64 | Mar - 22 | Dec - 19 | 9.448.74 | 7.332.57 | 442.50 | 6.890.07 | New | X1 Series | Private | |
| 65 | Mar - 22 | Mav - 19 | 18.984.88 | 12.063.07 | 7.992.60 | 4.070.47 | New | Non BMW Group (incl. Motorcycles) | Commercial | |
| 66 | Mar - 22 | Jan - 20 | 34.239.56 | 23.594.10 | 23.190.66 | 459.56 | Used | X5 Series | Commercial | |
| 67 | Mar - 22 | Nov - 19 | 22.088.02 | 17.672.52 | 8.769.51 | 8.903.01 | Used | Non BMW Group (incl. Motorcycles) | Commercial | |
| 68 | Mar - 22 | Mav - 19 | 25.951.66 | 22.727.57 | 22.727.57 | 0.00 | Used | X5 Series | Private | |
| 69 | Apr - 22 | Dec - 19 | 18.164.92 | 10.385.28 | 10.385.28 | 0.00 | Used | 5 Series | Commercial | |
| 70 | Apr - 22 | Sept - 19 | 2.830.89 | 767.66 | 767.66 | 0.00 | Used | Non BMW Group (incl. Motorcycles) | Private | |
| 71 | Apr - 22 | Feb - 20 | 48.432.44 | 39.520.80 | 25.226.46 | 14.294.34 | Used | X5 Series | Commercial | |
| 72 | Mav - 22 | Oct - 19 | 27.031.69 | 21.217.59 | 15.167.91 | 6.049.68 | Used | MINI | Commercial | |
| 73 | Mav - 22 | Nov - 19 | 44.037.68 | 38.228.65 | 0.00 | 38.228.65 | Used | 4 Series | Commercial | |
| 74 | Mav - 22 | Dec - 19 | 24.490.05 | 21.698.55 | 19.346.11 | 2.502.53 | New | X1 Series | Commercial | |









Reporting Date: Nov 10, 2022 Payment Date: Nov 21, 2022

Period No.: 30 Monthly Period: Oct, 2022

Interest Period: Oct 20, 2022 to Nov 21, 2022

= 32 days

9. Defaulted Amount & Recovery Amount - Loan Level Data

| | Month / Year of Default | Month / Year of Loan Origination | Initial Principal Balance (in EUR) | Principal Balance of Loan at Default (in EUR) | Recovery Total (in EUR) | Principal Balance End of Period (in EUR) | Object Type (new / used) | Vehicle Series | Customer Type (private / commercial) | Out of Deal (Month / Year) |
|-----|----------------------------|--|--|---|----------------------------|---|-----------------------------------|-----------------------------------|---|----------------------------------|
| 75 | May - 22 | Feb - 19 | 27.943.15 | 23,932,58 | 23,932,58 | 0.00 | New | 7 Series | Private | |
| 76 | Mav - 22 | Mar - 19 | 30.512.52 | 21.219.57 | 21.219.57 | 0.00 | Used | X5 Series | Commercial | |
| 77 | Mav - 22 | Nov - 19 | 36.137.61 | 31.069.83 | 21.974.94 | 9.094.89 | New | 4 Series | Commercial | |
| 78 | Mav - 22 | Feb - 20 | 11.434.34 | 6.870.85 | 6.870.85 | 0.00 | Used | 5 Series | Private | |
| 79 | Mav - 22 | Feb - 20 | 21.463.30 | 17.458.93 | 17.458.93 | 0.00 | Used | 1 Series | Private | |
| 80 | June - 22 | Nov - 19 | 9.441.44 | 2.954.70 | 2.954.70 | 0.00 | Used | 1 Series | Private | |
| 81 | June - 22 | Feb - 20 | 17.485.55 | 8.152.47 | 8.152.47 | 0.00 | Used | MINI | Private | |
| 82 | June - 22 | Nov - 19 | 27.824.64 | 15.077.18 | 2.702.10 | 12.375.08 | Used | 2 Series | Commercial | |
| 83 | June - 22 | Jan - 20 | 11.526.11 | 8.042.13 | 8.042.13 | 0.00 | Used | Non BMW Group (incl. Motorcycles) | Commercial | |
| 84 | June - 22 | Dec - 19 | 36.182.32 | 32.108.84 | 23.657.43 | 8.451.41 | New | 5 Series | Commercial | |
| 85 | June - 22 | Apr - 19 | 42.345.36 | 30.933.45 | 30.933.45 | 0.00 | New | MINI | Private | |
| 86 | June - 22 | Nov - 19 | 52.265.42 | 42.023.62 | 38.719.30 | 3.304.32 | New | 3 Series | Private | |
| 87 | Julv - 22 | Nov - 19 | 24.486.59 | 20.305.13 | 0.00 | 20.305.13 | New | Other BMW Group | Private | |
| 88 | Julv - 22 | Nov - 19 | 2.893.88 | 309.11 | 309.11 | 0.00 | Used | Non BMW Group (incl. Motorcycles) | Private | |
| 89 | Julv - 22 | Dec - 19 | 21.658.00 | 16.140.14 | 16.140.14 | 0.00 | Used | 1 Series | Private | |
| 90 | Julv - 22 | Dec - 19 | 13.263.12 | 5.234.28 | 1.237.32 | 3.996.96 | Used | 2 Series | Private | |
| 91 | Julv - 22 | Nov - 19 | 96.440.79 | 70.340.52 | 70.340.52 | 0.00 | New | X3 Series | Commercial | |
| 92 | Julv - 22 | Mav - 19 | 28.362.58 | 21.490.61 | 8.386.28 | 13.104.33 | New | 2 Series | Commercial | |
| 93 | Aua - 22 | Julv - 19 | 46.126.31 | 34.051.95 | 23.193.28 | 10.858.67 | New | MINI | Commercial | |
| 94 | Aua - 22 | Feb - 20 | 21.654.37 | 11.647.80 | 1.257.51 | 10.390.29 | Used | 4 Series | Private | |
| 95 | Aua - 22 | Jan - 20 | 12.154.82 | 4.234.35 | 476.49 | 3.757.86 | Used | Non BMW Group (incl. Motorcycles) | Commercial | |
| 96 | Aua - 22 | Feb - 20 | 37.275.08 | 6.854.80 | 0.00 | 6.854.80 | New | MINI | Private | |
| 97 | Aua - 22 | June - 19 | 14.732.46 | 9.033.71 | 9.033.71 | 0.00 | Used | 1 Series | Private | |
| 98 | Sept - 22 | Feb - 20 | 90.596.45 | 70.803.86 | 44.398.34 | 26.405.52 | New | X5 Series | Commercial | |
| 99 | Sept - 22 | Feb - 20 | 8.566.83 | 6.229.01 | 0.00 | 6.229.01 | Used | Non BMW Group (incl. Motorcycles) | Commercial | |
| 100 | Oct - 22 | Feb - 20 | 30.693.01 | 23.202.65 | 17.900.00 | 5.302.65 | New | 1 Series | Private | |
| 101 | Oct - 22 | Mar - 19 | 9.841.96 | 4.397.77 | 280.00 | 4.117.77 | Used | X3 Series | Private | |
| 102 | Julv - 20 | Apr - 19 | 9.839.05 | 9.484.92 | 9.484.92 | 0.00 | Used | 2 Series | Private | Sept - 20 |
| 103 | Apr - 21 | Nov - 19 | 25.221.05 | 24.226.19 | 2.595.20 | 21.630.99 | Used | 5 Series | Private | Apr - 21 |
| 104 | Jan - 21 | Nov - 19 | 35.621.04 | 34.662.53 | 28.014.82 | 6.647.71 | Used | X6 Series | Commercial | May - 21 |
| 105 | Feb - 21 | Nov - 19 | 9.731.46 | 9.043.88 | 5.162.09 | 3.881.79 | Used | Non BMW Group (incl. Motorcycles) | Commercial | May - 21 |
| 106 | June - 21 | Feb - 20 | 39.620.91 | 7.944.40 | 1.810.62 | 6.133.78 | Used | X4 Series | Private | June - 21 |
| 107 | Apr - 21 | Mav - 19 | 32.741.20 | 31.356.14 | 21.921.34 | 9.434.80 | New | 4 Series | Commercial | July - 21 |
| 108 | Mav - 21 | Dec - 19 | 21.042.00 | 19.676.38 | 12.928.29 | 6.748.09 | New | Non BMW Group (incl. Motorcycles) | Commercial | July - 21 |
| 109 | Mav - 21 | Nov - 19 | 20.893.19 | 19.520.94 | 12.459.05 | 7.061.89 | New | Non BMW Group (incl. Motorcycles) | Commercial | July - 21 |
| 110 | Sept - 21 | Oct - 19 | 15.615.04 | 9.760.43 | 2.247.40 | 7.513.03 | Used | 3 Series | Private | Sept - 21 |
| 111 | Sept - 21 | Feb - 20 | 11.883.47 | 137.05 | 7.28 | 129.77 | Used | 7 Series | Private | Sept - 21 |









Reporting Date: Nov 10, 2022 Payment Date: Nov 21, 2022

Period No.: 30

Monthly Period: Oct, 2022 Interest Period: Oct 20, 2022 to Nov 21, 2022

= 32 days

9. Defaulted Amount & Recovery Amount - Loan Level Data

| | Month / Year of Default | Month / Year of Loan Origination | Initial Principal Balance (in EUR) | Principal Balance of Loan at Default (in EUR) | Recovery Total (in EUR) | Principal Balance End of Period (in EUR) | Object Type (new / used) | Vehicle Series | Customer Type (private / commercial) | Out of Deal (Month / Year) |
|-----|----------------------------|--|--|---|----------------------------|---|-----------------------------------|-----------------------------------|---|----------------------------------|
| 112 | Aua - 21 | Jan - 20 | | 9.636.91 | 9.091.64 | 545.27 | Used | i | Private | Nov - 21 |
| 113 | Oct - 21 | Dec - 19 | 59.161.31 | 51.078.62 | 38.177.14 | 12.901.48 | Used | 7 Series | Commercial | Dec - 21 |
| 114 | Oct - 21 | Nov - 19 | 20.560.36 | 17.312.70 | 16.735.05 | 577.65 | Used | 2 Series | Private | Dec - 21 |
| 115 | Jan - 22 | Nov - 19 | 9.755.36 | 7.542.29 | 1.358.53 | 6.183.76 | Used | 3 Series | Private | Jan - 22 |
| 116 | Nov - 21 | Sept - 19 | 41.482.97 | 32.886.87 | 32.442.09 | 444.78 | Used | X5 Series | Commercial | Feb - 22 |
| 117 | Jan - 22 | Apr - 19 | 18.802.80 | 15.767.04 | 11.445.01 | 4.322.03 | New | Non BMW Group (incl. Motorcycles) | Commercial | Apr - 22 |
| 118 | Mar - 22 | Mar - 19 | 28.399.87 | 23.054.56 | 18.801.61 | 4.252.95 | Used | 5 Series | Private | May - 22 |
| 119 | Mar - 22 | Feb - 20 | 18.983.29 | 16.163.17 | 7.936.29 | 8.226.88 | Used | Non BMW Group (incl. Motorcycles) | Commercial | June - 22 |
| 120 | Mar - 22 | Feb - 20 | 19.545.29 | 16.631.15 | 11.376.29 | 5.254.86 | Used | Non BMW Group (incl. Motorcycles) | Commercial | June - 22 |
| 121 | June - 22 | Feb - 20 | 26.140.12 | 263.39 | 69.98 | 193.41 | Used | 5 Series | Private | June - 22 |
| 122 | June - 22 | Nov - 19 | 11.804.84 | 132.02 | 27.08 | 104.94 | Used | X3 Series | Private | June - 22 |
| 123 | Apr - 22 | Jan - 20 | 65.628.33 | 54.570.97 | 35.022.62 | 19.548.35 | New | 5 Series | Commercial | July - 22 |
| 124 | Apr - 22 | Nov - 19 | 38.597.12 | 28.478.77 | 26.567.64 | 1.911.13 | New | MINI | Private | July - 22 |
| 125 | Mav - 22 | Dec - 19 | 88.208.23 | 74.541.74 | 42.960.98 | 31.580.76 | New | 5 Series | Commercial | July - 22 |
| 126 | Mav - 22 | Feb - 20 | 11.258.54 | 9.133.33 | 6.740.26 | 2.393.07 | Used | 3 Series | Private | Sept - 22 |
| 127 | Julv - 22 | Dec - 19 | 15.015.92 | 11.771.53 | 9.778.08 | 1.993.45 | Used | 1 Series | Private | Sept - 22 |
| 128 | Julv - 22 | Oct - 19 | 27.779.80 | 22.838.87 | 22.221.15 | 678.85 | Used | 4 Series | Private | Oct - 22 |
| 129 | Aua - 22 | Aua - 19 | 33.013.55 | 25.377.62 | 18.822.87 | 6.554.75 | Used | X5 Series | Commercial | Oct - 22 |









Monthly Investor Report

Reporting Date: Nov 10, 2022 Payment Date: Nov 21, 2022

Period No.: 30 Monthly Period: Oct, 2022

Interest Period: Oct 20, 2022 to Nov 21, 2022

= 32 days

10. Outstanding Note Balance

| 1. Note Balance | All Notes | Class A | Class B | |
|--|----------------|-----------------------|---------------|--|
| Initial Note Information | | | | |
| ISIN code | | XS2161847269 | XS2161848150 | |
| Currency | | EUR | EUR | |
| Legal final maturity | | May 2027 | May 2027 | |
| Rating (Fitch Moody's S&P DBRS) | | AAA Aaa N/A N/A | N/A I | |
| Initial notes aggregate principal outstanding balance in EUR | 756,750,000.00 | 700,000,000.00 | 56,750,000.00 | |
| Nominal amount per note in EUR | | 125,000.00 | 125,000.00 | |
| Initial number of notes per class in EUR | | 5,600 | 454 | |
| Current Note Information | | | | |
| Notes aggregate principal outstanding balance in EUR - BoP | 240,665,321.30 | 183,915,321.30 | 56,750,000.00 | |
| Available distribution amount in EUR | 29,819,890.22 | | | |
| Redemption per class in EUR | | 25,714,221.66 | 0,00 | |
| Redemption per note in EUR | | 4,591.83 | 0.00 | |
| Notes aggregate principal outstanding balance in EUR - EoP | 214,951,099.64 | 158,201,099.64 | 56,750,000.00 | |
| Current pool factor | | 0.23 | 1.00 | |

| 2. Payments to Investor per Note | Class A | Class B | |
|---|---------------|------------|--|
| Interest Type | Floating Rate | Fixed Rate | |
| Reference Rate | 1M_EURIBOR | NONE | |
| Actual Interest Rate | 0.919% | NONE | |
| Spread | 0.700% | NONE | |
| Coupon | 1.619% | 1.000% | |
| Day count fraction | Actual/360 | Actual/360 | |
| Interest days | 32 days | 32 days | |
| Principal outstanding per note in EUR - BoP | 32,842.02 | 125,000.00 | |
| Principal repayment per note in EUR | 4,591.83 | 0.00 | |
| Principal outstanding per note in EUR - EoP | 28,250.20 | 125,000.00 | |
| Interest payment per Note in EUR | 47.26 | 111.11 | |









Monthly Investor Report

Reporting Date: Nov 10, 2022 Payment Date: Nov 21, 2022

Period No.: 30 Monthly Period: Oct, 2022

Interest Period: Oct 20, 2022 to Nov 21, 2022

= 32 days

10. Outstanding Note Balance

| 3. Credit Enhancement | Initial Period (in EUR) | Initial CE (in %) | Current Period (in EUR) | Current CE (in %) |
|--|----------------------------|----------------------|----------------------------|----------------------|
| Class A | 700,000,000.00 | 8.00 | 158,201,099.64 | 38.67 |
| Class B | 56,750,000.00 | 0.50 | 56,750,000.00 | 16.14 |
| Cash Reserve (+ Overcollateralisation) | 3,790,000.00 | 0.00 | 40,626,921.65 | 0.00 |

BMW Bank GmbH complies with the retention requirement of a material net economic interest in accordance with article 6 of the Securitisation Regulation. A minimum of 5.0% of the net economic interest will be retained on an ongoing basis in form of retention of the Class B Notes and Subordinated Loan.

4. Clean-Up Call Option

If the aggregate outstanding principal balance has been reduced to less than 10% of the aggregate outstanding principal balance at the Issue Date, the seller will have the option under the receivables purchase Agreement to acquire all outstanding purchased receivables.

Aggregate outstanding principal balance at end of period (in EUR) 251,788,021.29

Clean-Up option exercisable No









Reporting Date: Nov 10, 2022 Payment Date: Nov 21, 2022

Period No.: 30 Monthly Period: Oct, 2022

Interest Period: Oct 20, 2022 to Nov 21, 2022

= 32 days

11. Original Principal Balance

Initial Portfolio as of origination of contract

| Group (in EUR) (by Original Principal Balance) | Original Principal Balance (in EUR) | Original Principal Balance (in % of total) | Number of Contracts | Number of Contracts (in % of total) |
|---|--|---|------------------------|--|
| 0.00 - 5,000.00 | 5,329,666.70 | 0.65 | 1,397 | 3.70 |
| 5.000,01 - 10.000,00 | 41,632,525.51 | 5.10 | 5,310 | 14.08 |
| 10.000,01 - 15.000,00 | 93,974,471.31 | 11.51 | 7,452 | 19.76 |
| 15.000,01 - 20.000,00 | 122,364,054.97 | 14.99 | 6,998 | 18.55 |
| 20.000,01 - 25.000,00 | 121,755,084.98 | 14.91 | 5,430 | 14.39 |
| 25.000,01 - 30.000,00 | 100,809,218.96 | 12.35 | 3,675 | 9.74 |
| 30.000,01 - 35.000,00 | 78,491,170.61 | 9.61 | 2,426 | 6.43 |
| 35.000,01 - 40.000,00 | 58,962,317.24 | 7.22 | 1,575 | 4.18 |
| 40.000,01 - 45.000,00 | 43,468,201.30 | 5.32 | 1,026 | 2.72 |
| 45.000,01 - 50.000,00 | 35,153,064.85 | 4.31 | 744 | 1.97 |
| 50.000,01 - 55.000,00 | 25,805,603.04 | 3.16 | 493 | 1.31 |
| 55.000,01 - 60.000,00 | 19,223,282.94 | 2.35 | 335 | 0.89 |
| > 60.000,00 | 69,457,393.17 | 8.51 | 861 | 2.28 |
| Total | 816,426,055.58 | 100.00 | 37,722 | 100.00 |

Average: 21,643.24 Min: 692.00 Max: 479,000.00







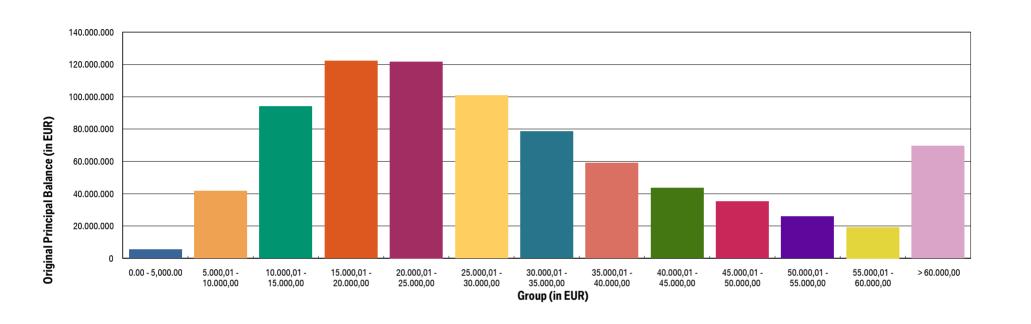


Reporting Date: Nov 10, 2022 Payment Date: Nov 21, 2022

Period No.: 30 Monthly Period: Oct, 2022

Interest Period: Oct 20, 2022 to Nov 21, 2022

= 32 days











Monthly Investor Report

Reporting Date: Nov 10, 2022 Payment Date: Nov 21, 2022

Period No.: 30 Monthly Period: Oct, 2022

Interest Period: Oct 20, 2022 to Nov 21, 2022

= 32 days

12. Aggregate Principal Balance

Initial Portfolio

| Group (in EUR) | Aggregate Principal Balance (in EUR) | Aggregate Principal Balance (in % of total) | Number of Contracts | Number of Contracts (in % of total) |
|-----------------------|---|--|------------------------|--|
| 0.00 - 5,000.00 | 7,886,650.60 | 1.04 | 2,311 | 6.13 |
| 5.000,01 - 10.000,00 | 47,220,759.76 | 6.24 | 6,112 | 16.20 |
| 10.000,01 - 15.000,00 | 97,244,547.15 | 12.85 | 7,763 | 20.58 |
| 15.000,01 - 20.000,00 | 118,067,966.67 | 15.60 | 6,782 | 17.98 |
| 20.000,01 - 25.000,00 | 110,171,821.44 | 14.56 | 4,932 | 13.07 |
| 25.000,01 - 30.000,00 | 91,573,664.01 | 12.10 | 3,349 | 8.88 |
| 30.000,01 - 35.000,00 | 69,182,280.45 | 9.14 | 2,142 | 5.68 |
| 35.000,01 - 40.000,00 | 50,210,892.86 | 6.64 | 1,344 | 3.56 |
| 40.000,01 - 45.000,00 | 41,360,529.81 | 5.47 | 977 | 2.59 |
| 45.000,01 - 50.000,00 | 27,930,843.02 | 3.69 | 590 | 1.56 |
| 50.000,01 - 55.000,00 | 22,527,171.84 | 2.98 | 431 | 1.14 |
| 55.000,01 - 60.000,00 | 14,807,031.59 | 1.96 | 258 | 0.68 |
| > 60.000,00 | 58,565,831.08 | 7.74 | 731 | 1.94 |
| Total | 756,749,990.28 | 100.00 | 37,722 | 100.00 |

 Average:
 20,061.24

 Min:
 236.95

 Max:
 431,196.02







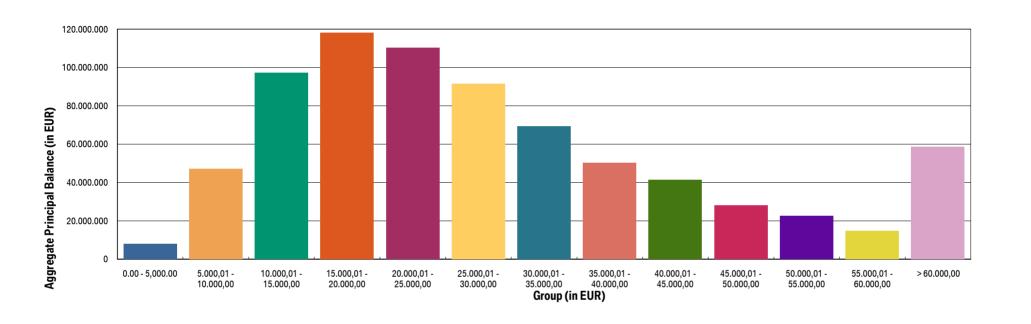


Reporting Date: Nov 10, 2022 Payment Date: Nov 21, 2022

Period No.: 30 Monthly Period: Oct, 2022

Interest Period: Oct 20, 2022 to Nov 21, 2022

= 32 days











Reporting Date: Nov 10, 2022 Payment Date: Nov 21, 2022

Period No.: 30 Monthly Period: Oct, 2022

Interest Period: Oct 20, 2022 to Nov 21, 2022

= 32 days

13. Aggregate Outstanding Principal Balance

Current Portfolio

| Group (in EUR) | Aggregate Outstanding Principal Balance (in EUR) | Aggregate Outstanding Principal Balance (in % of total) | Number of Contracts | Number of Contracts (in % of total) |
|-----------------------|--|---|------------------------|--|
| 0.00 - 5,000.00 | 6,535,609.78 | 2.60 | 5,068 | 26.07 |
| 5.000,01 - 10.000,00 | 30,272,948.95 | 12.02 | 3,964 | 20.39 |
| 10.000,01 - 15.000,00 | 47,107,685.69 | 18.71 | 3,808 | 19.59 |
| 15.000,01 - 20.000,00 | 45,563,346.01 | 18.10 | 2,630 | 13.53 |
| 20.000,01 - 25.000,00 | 34,664,113.99 | 13.77 | 1,556 | 8.00 |
| 25.000,01 - 30.000,00 | 25,302,056.30 | 10.05 | 927 | 4.77 |
| 30.000,01 - 35.000,00 | 18,673,729.05 | 7.42 | 578 | 2.97 |
| 35.000,01 - 40.000,00 | 12,069,704.89 | 4.79 | 324 | 1.67 |
| 40.000,01 - 45.000,00 | 8,167,926.68 | 3.24 | 192 | 0.99 |
| 45.000,01 - 50.000,00 | 5,871,933.63 | 2.33 | 124 | 0.64 |
| 50.000,01 - 55.000,00 | 3,919,610.27 | 1.56 | 75 | 0.39 |
| 55.000,01 - 60.000,00 | 2,630,930.33 | 1.04 | 46 | 0.24 |
| > 60.000,00 | 11,008,425.72 | 4.37 | 148 | 0.76 |
| Total | 251,788,021.29 | 100.00 | 19,440 | 100.00 |

WA: 12,952.06
Min: 0.00
Max: 168,357.13







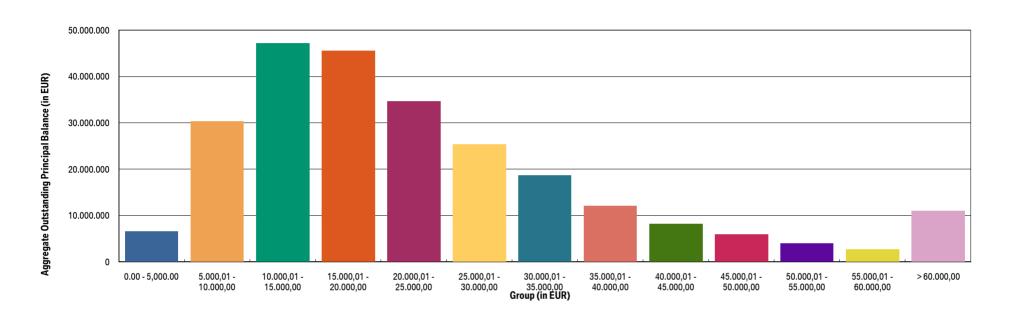


Reporting Date: Nov 10, 2022 Payment Date: Nov 21, 2022

Period No.: 30 Monthly Period: Oct, 2022

Interest Period: Oct 20, 2022 to Nov 21, 2022

= 32 days











Monthly Investor Report

Reporting Date: Nov 10, 2022 Payment Date: Nov 21, 2022

Period No.: 30 Monthly Period: Oct, 2022

Interest Period: Oct 20, 2022 to Nov 21, 2022

= 32 days

14. Down Payments

Current Portfolio

| Group (in EUR) | Aggregate Principal Balance (in EUR) | Aggregate Principal Balance (in % of total) | Number of Contracts | Number of Contracts (in % of total) |
|-----------------------|---|--|------------------------|--|
| No Down Payment | 63,427,184.29 | 25.19 | 5,283 | 27.18 |
| <=1000 | 4,109,080.68 | 1.63 | 402 | 2.07 |
| 1.000,01 - 2.000,00 | 12,362,850.50 | 4.91 | 1,122 | 5.77 |
| 2.000,01 - 3.000,00 | 16,304,125.29 | 6.48 | 1,473 | 7.58 |
| 3.000,01 - 4.000,00 | 13,659,613.73 | 5.43 | 1,271 | 6.54 |
| 4.000,01 - 5.000,00 | 22,895,518.91 | 9.09 | 1,877 | 9.66 |
| 5.000,01 - 6.000,00 | 12,713,070.89 | 5.05 | 1,049 | 5.40 |
| 6.000,01 - 7.000,00 | 10,508,220.60 | 4.17 | 862 | 4.43 |
| 7.000,01 - 8.000,00 | 10,881,746.21 | 4.32 | 818 | 4.21 |
| 8.000,01 - 9.000,00 | 6,532,968.77 | 2.59 | 480 | 2.47 |
| 9.000,01 - 10.000,00 | 20,793,058.93 | 8.26 | 1,411 | 7.26 |
| 10.000,01 - 11.000,00 | 4,498,741.82 | 1.79 | 283 | 1.46 |
| 11.000,01 - 12.000,00 | 6,503,886.37 | 2.58 | 397 | 2.04 |
| 12.000,01 - 13.000,00 | 4,331,094.78 | 1.72 | 284 | 1.46 |
| 13.000,01 - 14.000,00 | 4,218,237.64 | 1.68 | 267 | 1.37 |
| 14.000,01 - 15.000,00 | 9,428,624.47 | 3.74 | 571 | 2.94 |
| > 15.000,00 | 28,619,997.41 | 11.37 | 1,590 | 8.18 |
| Total | 251,788,021.29 | 100.00 | 19,440 | 100.00 |

Minimum Down Payment: 32.22

Maximum Down Payment: 110,000.00

Average Down Payment: 6,018.33

Average Down Payment (customers 8,264.21

that made a Down Payment)









Monthly Investor Report

Reporting Date: Nov 10, 2022 Payment Date: Nov 21, 2022

Period No.: 30 Monthly Period: Oct, 2022

Interest Period: Oct 20, 2022 to Nov 21, 2022

= 32 days

15. Borrower Concentration

Current Portfolio

| Borrower (Top 20) | Aggregate Outstanding Principal Balance (in EUR) | Aggregate Outstanding Principal Balance (in % of total) | Number of Contracts | Number of Contracts (in % of total) |
|----------------------|--|---|------------------------|--|
| 1 | 245,869.49 | 0.10 | 5 | 0.03 |
| 2 | 212,602.77 | 0.08 | 6 | 0.03 |
| 3 | 168,357.13 | 0.07 | 1 | 0.01 |
| 4 | 131,570.01 | 0.05 | 4 | 0.02 |
| 5 | 131,184.76 | 0.05 | 1 | 0.01 |
| 6 | 125,080.05 | 0.05 | 2 | 0.01 |
| 7 | 122,766.55 | 0.05 | 2 | 0.01 |
| 8 | 120,268.69 | 0.05 | 5 | 0.03 |
| 9 | 113,492.38 | 0.05 | 1 | 0.01 |
| 10 | 111,779.62 | 0.04 | 1 | 0.01 |
| 11 | 108,043.79 | 0.04 | 1 | 0.01 |
| 12 | 105,780.85 | 0.04 | 1 | 0.01 |
| 13 | 101,766.33 | 0.04 | 2 | 0.01 |
| 14 | 100,555.11 | 0.04 | 2 | 0.01 |
| 15 | 99,156.83 | 0.04 | 1 | 0.01 |
| 16 | 98,482.65 | 0.04 | 1 | 0.01 |
| 17 | 98,243.84 | 0.04 | 1 | 0.01 |
| 18 | 97,747.72 | 0.04 | 1 | 0.01 |
| 19 | 96,751.95 | 0.04 | 1 | 0.01 |
| 20 | 96,571.95 | 0.04 | 5 | 0.03 |
| Total | 2,486,072.47 | 0.99 | 44 | 0.23 |

| Total Portfolio Balance | 251,788,021.29 |
|-------------------------|----------------|
| | |









Reporting Date: Nov 10, 2022 Payment Date: Nov 21, 2022

Period No.: 30 Monthly Period: Oct, 2022

Interest Period: Oct 20, 2022 to Nov 21, 2022

= 32 days

16. Geographical Distribution

Initial Portfolio

| Post code area | Aggregate Principal Balance (in EUR) | Aggregate Principal Balance (in % of total) | Number of Contracts | Number of contracts (in % of total) |
|------------------|---|--|------------------------|--|
| post code area 0 | 38,850,001.51 | 5.13 | 1,901 | 5.04 |
| post code area 1 | 44,833,286.47 | 5.92 | 2,079 | 5.51 |
| post code area 2 | 66,006,642.23 | 8.72 | 3,381 | 8.96 |
| post code area 3 | 64,483,561.52 | 8.52 | 3,393 | 8.99 |
| post code area 4 | 93,951,938.62 | 12.42 | 4,661 | 12.36 |
| post code area 5 | 93,083,643.97 | 12.30 | 4,639 | 12.30 |
| post code area 6 | 97,251,597.39 | 12.85 | 4,794 | 12.71 |
| post code area 7 | 93,531,479.67 | 12.36 | 4,788 | 12.69 |
| post code area 8 | 101,531,504.39 | 13.42 | 4,840 | 12.83 |
| post code area 9 | 63,226,334.51 | 8.35 | 3,246 | 8.61 |
| Total | 756,749,990.28 | 100.00 | 37,722 | 100.00 |









Reporting Date: Nov 10, 2022 Payment Date: Nov 21, 2022

Period No.: 30 Monthly Period: Oct, 2022

Interest Period: Oct 20, 2022 to Nov 21, 2022

= 32 days

16. Geographical Distribution

Current Portfolio

| Post code area | Aggregate Outstanding Principal Balance (in EUR) | Aggregate Outstanding Principal Balance (in % of total) | Number of Contracts | Number of Contracts (in % of total) |
|-----------------------|--|---|------------------------|--|
| post code area 0 | 14,265,350.90 | 5.67 | 1,075 | 5.53 |
| post code area 1 | 15,759,284.39 | 6.26 | 1,103 | 5.67 |
| post code area 2 | 22,325,048.24 | 8.87 | 1,730 | 8.90 |
| post code area 3 | 21,714,455.28 | 8.62 | 1,708 | 8.79 |
| post code area 4 | 30,680,135.36 | 12.18 | 2,428 | 12.49 |
| post code area 5 | 29,904,166.94 | 11.88 | 2,359 | 12.13 |
| post code area 6 | 32,321,172.77 | 12.84 | 2,489 | 12.80 |
| post code area 7 | 31,262,555.17 | 12.42 | 2,400 | 12.35 |
| post code area 8 | 32,060,495.14 | 12.73 | 2,435 | 12.53 |
| post code area 9 | 21,260,161.01 | 8.44 | 1,695 | 8.72 |
| post code area Others | 235,196.09 | 0.09 | 18 | 0.09 |
| Total | 251,788,021.29 | 100.00 | 19,440 | 100.00 |







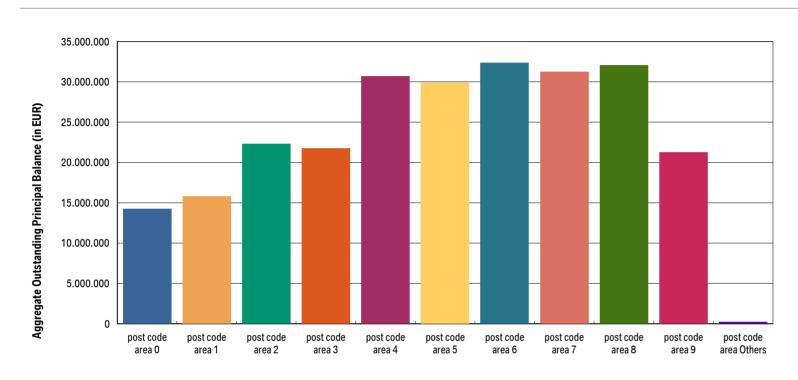


Reporting Date: Nov 10, 2022 Payment Date: Nov 21, 2022

Period No.: 30 Monthly Period: Oct, 2022

Interest Period: Oct 20, 2022 to Nov 21, 2022

= 32 days













Reporting Date: Nov 10, 2022 Payment Date: Nov 21, 2022

Period No.: 30 Monthly Period: Oct, 2022

Interest Period: Oct 20, 2022 to Nov 21, 2022

= 32 days

17. Car Type & Customer Group

Initial Portfolio

| Car Type | Aggregate Principal Balance (in EUR) | Aggregate Principal Balance (in % of total) | Number of Contracts | Number of Contracts (in % of total) |
|----------|---|--|------------------------|--|
| New | 335,116,134.69 | 44.28 | 11,663 | 30.92 |
| Used | 421,633,855.59 | 55.72 | 26,059 | 69.08 |
| Total | 756,749,990.28 | 100.00 | 37,722 | 100.00 |

| Customer Group | Aggregate Principal Balance (in EUR) | Aggregate Principal Balance (in % of total) | Number of Contracts | Number of Contracts (in % of total) |
|--------------------|---|--|------------------------|--|
| Commercial | 201,230,905.65 | 26.59 | 6,703 | 17.77 |
| Private Individual | 555,519,084.63 | 73.41 | 31,019 | 82.23 |
| Total | 756,749,990.28 | 100.00 | 37,722 | 100.00 |









Reporting Date: Nov 10, 2022 Payment Date: Nov 21, 2022

Period No.: 30 Monthly Period: Oct, 2022

Interest Period: Oct 20, 2022 to Nov 21, 2022

= 32 days

17. Car Type & Customer Group

Current Portfolio

| Car Type | Aggregate Outstanding Principal Balance (in EUR) | Aggregate Outstanding Principal Balance (in % of total) | Number of Contracts | Number of Contracts (in % of total) |
|----------|--|---|------------------------|--|
| New | 122,997,933.98 | 48.85 | 6,671 | 34.32 |
| Used | 128,790,087.31 | 51.15 | 12,769 | 65.68 |
| Total | 251,788,021.29 | 100.00 | 19,440 | 100.00 |

| Customer Group | Aggregate Outstanding Principal Balance (in EUR) | Aggregate Outstanding Principal Balance (in % of total) | Number of Contracts | Number of Contracts (in % of total) |
|--------------------|--|---|------------------------|--|
| Commercial | 68,606,340.02 | 27.25 | 3,595 | 18.49 |
| Private Individual | 183,181,681.27 | 72.75 | 15,845 | 81.51 |
| Total | 251,788,021.29 | 100.00 | 19,440 | 100.00 |









Reporting Date: Nov 10, 2022 Payment Date: Nov 21, 2022

Period No.: 30 Monthly Period: Oct, 2022

Interest Period: Oct 20, 2022 to Nov 21, 2022

= 32 days

18. Delinquencies

Initial Portfolio

| Days past due | Aggregate Principal Balance (in EUR) | Aggregate Principal Balance (in % of total) | Number of Contracts | Number of Contracts (in % of total) |
|---------------|---|--|------------------------|--|
| 1 - 30 | 0.00 | 0.00 | 0 | 0.00 |
| 31 - 60 | 0.00 | 0.00 | 0 | 0.00 |
| 61 - 90 | 0.00 | 0.00 | 0 | 0.00 |
| 91 - 120 | 0.00 | 0.00 | 0 | 0.00 |
| > 120 | 0.00 | 0.00 | 0 | 0.00 |
| Total | 0.00 | 0.00 | 0 | 0.00 |

Current Portfolio

| Days past due | Aggregate Outstanding Principal Balance (in EUR) | Aggregate Outstanding Principal Balance (in % of total) | Number of Contracts | Number of Contracts (in % of total) |
|---------------|--|---|------------------------|--|
| 1 - 30 | 3,715,034.47 | 1.48 | 224 | 1.15 |
| 31 - 60 | 387,241.39 | 0.15 | 18 | 0.09 |
| 61 - 90 | 207,344.40 | 0.08 | 11 | 0.06 |
| 91 - 120 | 142,961.29 | 0.06 | 11 | 0.06 |
| > 120 | 346,581.79 | 0.14 | 17 | 0.09 |
| Total | 4,799,163.34 | 1.91 | 281 | 1.45 |







Reporting Date: Nov 10, 2022 Payment Date: Nov 21, 2022

Period No.: 30 Monthly Period: Oct, 2022

Interest Period: Oct 20, 2022 to Nov 21, 2022

= 32 days

18a. Delinquencies Analysis

| Monthly Period | Performing (in EUR) | 31-60 days past due (in EUR) | 61-90 days past due (in EUR) | 91-120 days past due (in EUR) | >120 days past due (in EUR) |
|----------------|------------------------|---------------------------------|---------------------------------|----------------------------------|--------------------------------|
| May - 20 | 740,146,949.11 | 0.00 | 0.00 | 0.00 | 0.00 |
| June - 20 | 721,601,816.33 | 81,700.12 | 0.00 | 0.00 | 0.00 |
| July - 20 | 702,612,687.82 | 106,686.13 | 35,273.11 | 0.00 | 0.00 |
| Aug - 20 | 685,455,355.70 | 361,688.55 | 19,280.57 | 35,273.11 | 0.00 |
| Sept - 20 | 667,716,114.78 | 438,609.04 | 13,862.18 | 19,280.57 | 35,273.11 |
| Oct - 20 | 649,487,622.84 | 408,556.54 | 248,670.34 | 13,862.18 | 19,280.57 |
| Nov - 20 | 633,277,295.15 | 466,919.20 | 125,202.22 | 179,324.75 | 19,280.57 |
| Dec - 20 | 616,721,711.71 | 423,890.74 | 159,378.65 | 146,384.96 | 194,048.99 |
| Jan - 21 | 600,408,319.26 | 327,871.44 | 254,322.36 | 103,905.97 | 263,829.04 |
| Feb - 21 | 584,165,357.73 | 368,512.07 | 65,093.19 | 45,394.00 | 276,428.93 |
| Mar - 21 | 565,512,841.44 | 530,716.30 | 183,014.52 | 118,391.06 | 193,808.00 |
| Apr - 21 | 549,388,019.17 | 358,620.58 | 152,904.24 | 116,069.33 | 195,743.64 |
| May - 21 | 533,126,810.32 | 670,246.41 | 251,050.24 | 81,906.87 | 179,931.35 |
| June - 21 | 517,248,993.91 | 158,793.08 | 86,906.27 | 172,626.42 | 217,250.93 |
| July - 21 | 502,076,058.86 | 387,902.89 | 53,874.55 | 73,790.78 | 165,549.74 |
| Aug - 21 | 487,882,448.83 | 523,483.94 | 90,296.05 | 35,459.00 | 157,837.75 |
| Sept - 21 | 472,283,391.31 | 352,728.67 | 242,416.34 | 44,494.03 | 106,555.25 |
| Oct - 21 | 456,362,435.16 | 473,102.60 | 143,378.45 | 115,165.90 | 44,275.68 |
| Nov - 21 | 440,286,664.48 | 450,825.48 | 121,943.54 | 95,274.44 | 115,165.90 |
| Dec - 21 | 424,201,447.58 | 508,329.84 | 111,650.63 | 41,367.45 | 203,386.75 |
| Jan - 22 | 407,524,216.02 | 680,411.77 | 149,856.88 | 75,723.11 | 222,087.20 |
| Feb - 22 | 389,650,520.19 | 587,126.14 | 123,717.51 | 51,678.35 | 138,866.80 |
| Mar - 22 | 370,554,425.76 | 736,739.87 | 229,589.16 | 135,952.97 | 79,267.15 |
| Apr - 22 | 354,510,969.27 | 623,060.52 | 210,676.81 | 117,640.21 | 148,964.74 |
| May - 22 | 337,847,957.35 | 449,468.28 | 168,441.53 | 70,812.56 | 110,631.37 |
| June - 22 | 321,231,507.62 | 857,696.39 | 233,543.68 | 81,491.76 | 104,306.01 |
| July - 22 | 305,435,724.16 | 735,446.23 | 190,936.92 | 111,129.12 | 104,824.30 |
| Aug - 22 | 289,839,542.06 | 493,762.50 | 339,853.46 | 102,185.72 | 144,703.82 |
| Sept - 22 | 275,724,246.74 | 562,207.26 | 163,795.87 | 221,799.42 | 183,549.68 |









Monthly Investor Report

Reporting Date: Nov 10, 2022 Payment Date: Nov 21, 2022

Period No.: 30 Monthly Period: Oct, 2022

Interest Period: Oct 20, 2022 to Nov 21, 2022

= 32 days

18a. Delinquencies Analysis

| Monthly Period | Performing (in EUR) | 31-60 days past due (in EUR) | 61-90 days past due (in EUR) | 91-120 days past due (in EUR) | >120 days past due (in EUR) |
|----------------|------------------------|---------------------------------|---------------------------------|----------------------------------|--------------------------------|
| Oct - 22 | 250,703,892.42 | 387,241.39 | 207,344.40 | 142,961.29 | 346,581.79 |









Reporting Date: Nov 10, 2022 Payment Date: Nov 21, 2022

Period No.: 30 Monthly Period: Oct, 2022

Interest Period: Oct 20, 2022 to Nov 21, 2022

= 32 days

19. Seasoning

Initial Portfolio

| Group (in months) | Aggregate Principal Balance (in EUR) | Aggregate Principal Balance (in % of total) | Number of Contracts | Number of Contracts (in % of total) |
|----------------------|---|--|------------------------|--|
| <= 6 | 556,910,313.05 | 73.59 | 26,186 | 69.42 |
| > 6 - <= 12 | 145,292,998.53 | 19.20 | 8,164 | 21.64 |
| > 12 - <= 24 | 54,546,678.70 | 7.21 | 3,372 | 8.94 |
| > 24 - <= 36 | 0.00 | 0.00 | 0 | 0.00 |
| > 36 - <= 42 | 0.00 | 0.00 | 0 | 0.00 |
| > 42 - <= 48 | 0.00 | 0.00 | 0 | 0.00 |
| > 48 - <= 53 | 0.00 | 0.00 | 0 | 0.00 |
| > 53 | 0.00 | 0.00 | 0 | 0.00 |
| Total | 756,749,990.28 | 100.00 | 37,722 | 100.00 |

WA Seasoning (in months): 5.81
Min (in months): 2.00
Max (in months): 15.00









Monthly Investor Report

Reporting Date: Nov 10, 2022 Payment Date: Nov 21, 2022

Period No.: 30 Monthly Period: Oct, 2022

Interest Period: Oct 20, 2022 to Nov 21, 2022

= 32 days

19. Seasoning

Current Portfolio

| Group (in months) | Aggregate Outstanding Principal Balance (in EUR) | Aggregate Outstanding Principal Balance (in % of total) | Number of Contracts | Number of Contracts (in % of total) |
|----------------------|--|---|------------------------|--|
| <= 6 | 0.00 | 0.00 | 0 | 0.00 |
| > 6 - <= 12 | 0.00 | 0.00 | 0 | 0.00 |
| > 12 - <= 24 | 0.00 | 0.00 | 0 | 0.00 |
| > 24 - <= 36 | 211,587,092.91 | 84.03 | 15,904 | 81.81 |
| > 36 - <= 42 | 29,778,509.83 | 11.83 | 2,675 | 13.76 |
| > 42 - <= 48 | 10,422,418.55 | 4.14 | 861 | 4.43 |
| > 48 - <= 53 | 0.00 | 0.00 | 0 | 0.00 |
| > 53 | 0.00 | 0.00 | 0 | 0.00 |
| Total | 251,788,021.29 | 100.00 | 19,440 | 100.00 |

WA Seasoning (in months): 34.95 Min (in months): 32.00 Max (in months): 45.00









Monthly Investor Report

Reporting Date: Nov 10, 2022 Payment Date: Nov 21, 2022

Period No.: 30 Monthly Period: Oct, 2022

Interest Period: Oct 20, 2022 to Nov 21, 2022

= 32 days

20. Remaining Term

Initial Portfolio

| Group (in months) | Aggregate Principal Balance (in EUR) | Aggregate Principal Balance (in % of total) | Number of Contracts | Number of Contracts (in % of total) |
|----------------------|---|--|------------------------|--|
| <= 6 | 201,572.62 | 0.03 | 94 | 0.25 |
| > 6 - <= 12 | 4,391,327.43 | 0.58 | 762 | 2.02 |
| > 12 - <= 24 | 70,971,230.05 | 9.38 | 5,717 | 15.16 |
| > 24 - <= 36 | 315,095,332.69 | 41.64 | 15,804 | 41.90 |
| > 36 - <= 42 | 45,678,105.76 | 6.04 | 2,266 | 6.01 |
| > 42 - <= 48 | 106,127,537.84 | 14.02 | 4,747 | 12.58 |
| > 48 - <= 53 | 38,957,331.30 | 5.15 | 1,628 | 4.32 |
| > 53 | 175,327,552.59 | 23.17 | 6,704 | 17.77 |
| Total | 756,749,990.28 | 100.00 | 37,722 | 100.00 |

WA Remaining Term (in months): 39.31
Min (in months): 3.00
Max (in months): 60.00









Monthly Investor Report

Reporting Date: Nov 10, 2022 Payment Date: Nov 21, 2022

Period No.: 30 Monthly Period: Oct, 2022

Interest Period: Oct 20, 2022 to Nov 21, 2022

= 32 days

20. Remaining Term

Current Portfolio

| Group (in months) | Aggregate Outstanding Principal Balance (in EUR) | Aggregate Outstanding Principal Balance (in % of total) | Number of Contracts | Number of Contracts (in % of total) |
|----------------------|--|---|------------------------|--|
| <= 6 | 84,882,074.35 | 33.71 | 9,208 | 47.37 |
| > 6 - <= 12 | 19,007,506.70 | 7.55 | 1,508 | 7.76 |
| > 12 - <= 24 | 79,830,712.61 | 31.71 | 5,102 | 26.24 |
| > 24 - <= 36 | 68,067,727.63 | 27.03 | 3,622 | 18.63 |
| > 36 - <= 42 | 0.00 | 0.00 | 0 | 0.00 |
| > 42 - <= 48 | 0.00 | 0.00 | 0 | 0.00 |
| > 48 - <= 53 | 0.00 | 0.00 | 0 | 0.00 |
| > 53 | 0.00 | 0.00 | 0 | 0.00 |
| Total | 251,788,021.29 | 100.00 | 19,440 | 100.00 |

WA Remaining Term (in months): 14.49
Min (in months): 0.00
Max (in months): 30.00







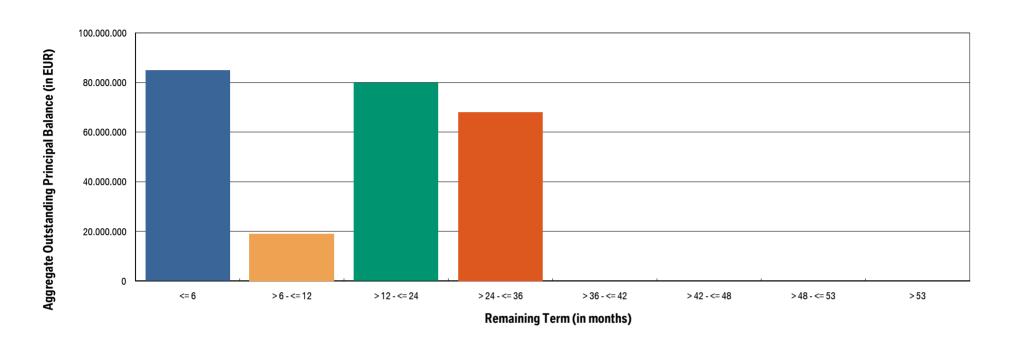


Monthly Investor Report

Reporting Date: Nov 10, 2022 Payment Date: Nov 21, 2022

Period No.: 30 Monthly Period: Oct, 2022

Interest Period: Oct 20, 2022 to Nov 21, 2022











Monthly Investor Report

Reporting Date: Nov 10, 2022 Payment Date: Nov 21, 2022

Period No.: 30 Monthly Period: Oct, 2022

Interest Period: Oct 20, 2022 to Nov 21, 2022

= 32 days

21. Original Term

Initial Portfolio

| Group (in months) | Aggregate Principal Balance (in EUR) | Aggregate Principal Balance (in % of total) | Number of Contracts | Number of Contracts (in % of total) |
|----------------------|---|--|------------------------|--|
| <= 6 | 0.00 | 0.00 | 0 | 0.00 |
| > 6 - <= 12 | 546,875.52 | 0.07 | 201 | 0.53 |
| > 12 - <= 24 | 35,448,344.86 | 4.68 | 3,671 | 9.73 |
| > 24 - <= 36 | 339,574,369.69 | 44.87 | 17,623 | 46.72 |
| > 36 - <= 42 | 4,975,210.35 | 0.66 | 319 | 0.85 |
| > 42 - <= 48 | 137,182,258.92 | 18.13 | 6,473 | 17.16 |
| > 48 - <= 53 | 471,148.34 | 0.06 | 26 | 0.07 |
| > 53 | 238,551,782.60 | 31.52 | 9,409 | 24.94 |
| Total | 756,749,990.28 | 100.00 | 37,722 | 100.00 |

WA Original Term (in months): 45.11
Min (in months): 10.00
Max (in months): 72.00









Monthly Investor Report

Reporting Date: Nov 10, 2022 Payment Date: Nov 21, 2022

Period No.: 30 Monthly Period: Oct, 2022

Interest Period: Oct 20, 2022 to Nov 21, 2022

= 32 days

21. Original Term

Current Portfolio

| Group (in months) | Aggregate Outstanding Principal Balance (in EUR) | Aggregate Outstanding Principal Balance (in % of total) | Number of Contracts | Number of Contracts (in % of total) |
|----------------------|--|---|------------------------|--|
| <= 6 | 0.00 | 0.00 | 0 | 0.00 |
| > 6 - <= 12 | 0.00 | 0.00 | 0 | 0.00 |
| > 12 - <= 24 | 8,729.84 | 0.00 | 25 | 0.13 |
| > 24 - <= 36 | 79,391,077.11 | 31.53 | 8,109 | 41.71 |
| > 36 - <= 42 | 1,655,584.68 | 0.66 | 201 | 1.03 |
| > 42 - <= 48 | 59,026,471.02 | 23.44 | 4,542 | 23.36 |
| > 48 - <= 53 | 164,457.11 | 0.07 | 15 | 0.08 |
| > 53 | 111,541,701.53 | 44.30 | 6,548 | 33.68 |
| Total | 251,788,021.29 | 100.00 | 19,440 | 100.00 |

WA Original Term (in months): 49.46
Min (in months): 24.00
Max (in months): 72.00







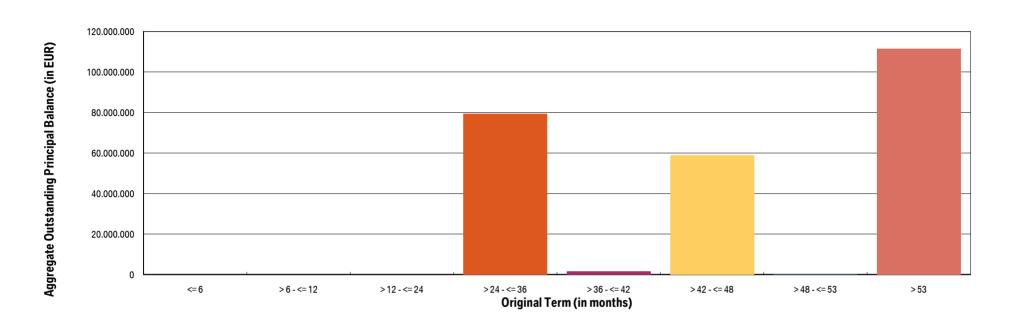


Monthly Investor Report

Reporting Date: Nov 10, 2022 Payment Date: Nov 21, 2022

Period No.: 30 Monthly Period: Oct, 2022

Interest Period: Oct 20, 2022 to Nov 21, 2022











Monthly Investor Report

Reporting Date: Nov 10, 2022 Payment Date: Nov 21, 2022

Period No.: 30 Monthly Period: Oct, 2022

Interest Period: Oct 20, 2022 to Nov 21, 2022

= 32 days

22. Vehicle Class

Initial Portfolio

| Group | Aggregate Principal Balance (in EUR) | Aggregate Principal Balance (in % of total) | Number of Contracts | Number of Contracts (in % of total) |
|--|---|--|------------------------|--|
| BMW 1 Series | 81,155,731.24 | 10.72 | 5,849 | 15.51 |
| BMW 2 Series | 71,886,124.85 | 9.50 | 3,619 | 9.59 |
| BMW 3 Series | 79,744,521.82 | 10.54 | 4,363 | 11.57 |
| BMW 4 Series | 38,571,273.34 | 5.10 | 1,479 | 3.92 |
| BMW 5 Series | 78,362,132.65 | 10.36 | 3,328 | 8.82 |
| BMW 6 Series | 7,578,626.86 | 1.00 | 225 | 0.60 |
| BMW 7 Series | 10,686,781.25 | 1.41 | 306 | 0.81 |
| BMW 8 Series | 5,236,824.78 | 0.69 | 60 | 0.16 |
| BMW X1 Series | 59,974,674.85 | 7.93 | 3,086 | 8.18 |
| BMW X2 Series | 11,803,094.62 | 1.56 | 424 | 1.12 |
| BMW X3 Series | 57,049,166.87 | 7.54 | 2,131 | 5.65 |
| BMW X4 Series | 19,362,123.87 | 2.56 | 598 | 1.59 |
| BMW X5 Series | 50,884,586.13 | 6.72 | 1,324 | 3.51 |
| BMW X6 Series | 12,816,775.25 | 1.69 | 342 | 0.91 |
| BMW X7 Series | 4,930,197.20 | 0.65 | 62 | 0.16 |
| BMW Z Series | 10,848,458.06 | 1.43 | 385 | 1.02 |
| BMWi Series | 6,755,491.79 | 0.89 | 267 | 0.71 |
| MINI | 96,136,863.83 | 12.70 | 6,100 | 16.17 |
| Non BMW Group Models (incl. Motorcycles) | 34,176,626.66 | 4.52 | 1,867 | 4.95 |
| Other BMW Group (incl. Motorcycles) | 18,789,914.36 | 2.48 | 1,907 | 5.06 |
| Total | 756,749,990.28 | 100.00 | 37,722 | 100.00 |









Monthly Investor Report

Reporting Date: Nov 10, 2022 Payment Date: Nov 21, 2022

Period No.: 30 Monthly Period: Oct, 2022

Interest Period: Oct 20, 2022 to Nov 21, 2022

= 32 days

22. Vehicle Class

| Group | Aggregate Outstanding Principal Balance (in EUR) | Aggregate Outstanding Principal Balance (in % of total) | Number of Contracts | Number of Contracts (in % of total) |
|--|--|---|------------------------|--|
| BMW 1 Series | 25,435,941.10 | 10.10 | 2,945 | 15.15 |
| BMW 2 Series | 23,254,818.34 | 9.24 | 1,966 | 10.11 |
| BMW 3 Series | 25,799,507.11 | 10.25 | 2,166 | 11.14 |
| BMW 4 Series | 12,039,102.77 | 4.78 | 749 | 3.85 |
| BMW 5 Series | 27,154,941.91 | 10.78 | 1,709 | 8.79 |
| BMW 6 Series | 2,333,305.99 | 0.93 | 105 | 0.54 |
| BMW 7 Series | 3,396,347.66 | 1.35 | 137 | 0.70 |
| BMW 8 Series | 2,544,215.42 | 1.01 | 40 | 0.21 |
| BMW X1 Series | 22,846,723.61 | 9.07 | 1,754 | 9.02 |
| BMW X2 Series | 4,763,464.28 | 1.89 | 260 | 1.34 |
| BMW X3 Series | 20,753,943.15 | 8.24 | 1,178 | 6.06 |
| BMW X4 Series | 6,514,206.45 | 2.59 | 329 | 1.69 |
| BMW X5 Series | 17,710,463.37 | 7.03 | 721 | 3.71 |
| BMW X6 Series | 4,459,202.20 | 1.77 | 172 | 0.88 |
| BMW X7 Series | 2,177,096.59 | 0.86 | 38 | 0.20 |
| BMW Z Series | 3,330,866.10 | 1.32 | 193 | 0.99 |
| BMWi Series | 2,451,053.30 | 0.97 | 164 | 0.84 |
| MINI | 30,886,606.00 | 12.27 | 3,278 | 16.86 |
| Non BMW Group Models (incl. Motorcycles) | 11,438,788.27 | 4.54 | 971 | 4.99 |
| Other BMW Group (incl. Motorcycles) | 2,497,427.67 | 0.99 | 565 | 2.91 |
| Total | 251,788,021.29 | 100.00 | 19,440 | 100.00 |









Reporting Date: Nov 10, 2022 Payment Date: Nov 21, 2022

Period No.: 30 Monthly Period: Oct, 2022

Interest Period: Oct 20, 2022 to Nov 21, 2022

= 32 days

23. Payment Type

Initial Portfolio:

| Group | Aggregate Principal Balance (in EUR) | Aggregate Principal Balance (in % of total) | Number of Contracts | Number of Contracts (in % of total) |
|--------------|---|--|------------------------|--|
| Direct debit | 755,724,731.49 | 99.86 | 37,679 | 99.89 |
| Self payment | 1,025,258.79 | 0.14 | 43 | 0.11 |
| Total | 756,749,990.28 | 100.00 | 37,722 | 100.00 |

| Group | Aggregate Outstanding Principal Balance (in EUR) | Aggregate Outstanding Principal Balance (in % of total) | Number of Contracts | Number of Contracts (in % of total) |
|--------------|--|---|------------------------|--|
| Direct debit | 249,282,249.30 | 99.00 | 19,257 | 99.06 |
| Self payment | 2,505,771.99 | 1.00 | 183 | 0.94 |
| Total | 251,788,021.29 | 100.00 | 19,440 | 100.00 |









Monthly Investor Report

Reporting Date: Nov 10, 2022 Payment Date: Nov 21, 2022

Period No.: 30 Monthly Period: Oct, 2022

Interest Period: Oct 20, 2022 to Nov 21, 2022

= 32 days

24. Interest Rates

| | | Weighted Average Nominal Interest Rate (in %) |
|---|----------------|---|
| Aggregate Principal Balance (Initial) | 756,749,990.28 | 3.32 |
| Aggregate Outstanding Principal Balance | 251,788,021.29 | 3.31 |









Monthly Investor Report

Reporting Date: Nov 10, 2022 Payment Date: Nov 21, 2022

Period No.: 30 Monthly Period: Oct, 2022

Interest Period: Oct 20, 2022 to Nov 21, 2022

= 32 days

25. Credit Type

Initial Portfolio

| Credit Type | Aggregate Principal Balance (in EUR) | Aggregate Principal Balance (in % of total) | Number of Contracts | Number of Contracts (in % of total) |
|-----------------------|---|--|------------------------|--|
| Balloon | 747,953,979.62 | 98.84 | 36,385 | 96.46 |
| Equal Instalment Loan | 8,796,010.66 | 1.16 | 1,337 | 3.54 |
| Total | 756,749,990.28 | 100.00 | 37,722 | 100.00 |

| Credit Type | Aggregate Outstanding Principal Balance (in EUR) | Aggregate Outstanding Principal Balance (in % of total) | Number of Contracts | Number of Contracts (in % of total) |
|-----------------------|--|---|------------------------|--|
| Balloon | 250,860,296.69 | 99.63 | 19,094 | 98.22 |
| Equal Instalment Loan | 927,724.60 | 0.37 | 346 | 1.78 |
| Total | 251,788,021.29 | 100.00 | 19,440 | 100.00 |









Reporting Date: Nov 10, 2022 Payment Date: Nov 21, 2022

Period No.: 30 Monthly Period: Oct, 2022

Interest Period: Oct 20, 2022 to Nov 21, 2022

= 32 days

26. Contracts per Customer

Initial Portfolio

| Group | Aggregate Principal Balance (in EUR) | Aggregate Principal Balance (in % of total) | Number of Contracts | Number of Contracts (in % of total) |
|--------|---|--|------------------------|--|
| 1 | 724,380,586.58 | 95.72 | 36,591 | 97.00 |
| 2 - 4 | 26,859,922.86 | 3.55 | 952 | 2.52 |
| 5 - 7 | 3,218,258.38 | 0.43 | 89 | 0.24 |
| 8 - 10 | 326,566.45 | 0.04 | 26 | 0.07 |
| > 10 | 1,964,656.01 | 0.26 | 64 | 0.17 |
| Total | 756,749,990.28 | 100.00 | 37,722 | 100.00 |

| Group | Aggregate Principal Balance (in EUR) | Aggregate Principal Balance (in % of total) | Number of Contracts | Number of Contracts (in % of total) |
|--------|---|--|------------------------|--|
| 1 | 245,450,803.77 | 97.48 | 19,101 | 98.26 |
| 2 - 4 | 5,569,241.91 | 2.21 | 303 | 1.56 |
| 5 - 7 | 711,893.46 | 0.28 | 28 | 0.14 |
| 8 - 10 | 56,082.15 | 0.02 | 8 | 0.04 |
| >10 | 0.00 | 0.00 | 0 | 0.00 |
| Total | 251,788,021.29 | 100.00 | 19,440 | 100.00 |









Reporting Date: Nov 10, 2022 Payment Date: Nov 21, 2022

Period No.: 30 Monthly Period: Oct, 2022

Interest Period: Oct 20, 2022 to Nov 21, 2022

= 32 days

27. Amortisation

Initial Portfolio

| Initial Portfolio | |
|-------------------|----------------------------|
| Period | Principal Balance (in EUR) |
| | 756,749,990.28 |
| 1 | 747,284,150.21 |
| 2 | 737,791,273.70 |
| 3 | 728,264,986.54 |
| 4 | 718,711,535.81 |
| 5 | 709,130,456.80 |
| 6 | 699,537,583.26 |
| 7 | 689,921,537.42 |
| 8 | 680,279,765.60 |
| 9 | 670,377,327.40 |
| 10 | 660,211,792.26 |
| 11 | 649,963,053.12 |
| 12 | 639,845,968.29 |
| 13 | 629,719,269.72 |
| 14 | 619,491,825.35 |
| 15 | 609,576,998.09 |
| 16 | 599,601,717.70 |
| 17 | 589,644,361.50 |
| 18 | 577,535,834.69 |
| 19 | 565,480,782.53 |
| 20 | 553,402,724.33 |
| 21 | 539,097,447.91 |
| 22 | 522,150,647.75 |
| 23 | 505,899,957.67 |
| 24 | 490,470,791.84 |
| 25 | 474,407,402.05 |
| 26 | 458,142,852.87 |
| 27 | 442,825,967.72 |
| 28 | 427,600,260.77 |
| 29 | 415,485,297.93 |
| 30 | 380,019,947.98 |

| Period | Principal Balance in EUR | Reduction in EUR |
|--------|--------------------------|------------------|
| | 251,788,021.29 | |
| 1 | 223,519,410.16 | 28,268,611.13 |
| 2 | 200,247,632.42 | 23,271,777.74 |
| 3 | 177,908,166.94 | 22,339,465.48 |
| 4 | 159,196,530.74 | 18,711,636.20 |
| 5 | 154,859,192.40 | 4,337,338.34 |
| 6 | 150,771,691.36 | 4,087,501.04 |
| 7 | 146,236,601.30 | 4,535,090.06 |
| 8 | 141,956,037.98 | 4,280,563.32 |
| 9 | 137,667,937.51 | 4,288,100.47 |
| 10 | 133,268,579.22 | 4,399,358.29 |
| 11 | 129,539,564.88 | 3,729,014.34 |
| 12 | 120,170,636.39 | 9,368,928.49 |
| 13 | 110,762,703.09 | 9,407,933.30 |
| 14 | 101,334,013.63 | 9,428,689.46 |
| 15 | 93,007,599.33 | 8,326,414.30 |
| 16 | 82,796,012.83 | 10,211,586.50 |
| 17 | 78,331,702.41 | 4,464,310.42 |
| 18 | 74,732,681.68 | 3,599,020.73 |
| 19 | 71,022,355.79 | 3,710,325.89 |
| 20 | 66,892,108.83 | 4,130,246.96 |
| 21 | 63,100,916.04 | 3,791,192.79 |
| 22 | 59,413,355.49 | 3,687,560.55 |
| 23 | 56,511,872.01 | 2,901,483.48 |
| 24 | 44,812,512.46 | 11,699,359.55 |
| 25 | 33,086,450.70 | 11,726,061.76 |
| 26 | 20,781,708.04 | 12,304,742.66 |
| 27 | 10,063,060.70 | 10,718,647.34 |
| 28 | 890.13 | 10,062,170.57 |
| 29 | 355.45 | 534.68 |
| 30 | 0.00 | 355.45 |









Reporting Date: Nov 10, 2022 Payment Date: Nov 21, 2022

Period No.: 30 Monthly Period: Oct, 2022

Interest Period: Oct 20, 2022 to Nov 21, 2022

= 32 days

27. Amortisation

Initial Portfolio

| Initial Portfolio | |
|-------------------|----------------------------|
| Period | Principal Balance (in EUR) |
| 31 | 340,159,419.42 |
| 32 | 303,483,138.49 |
| 33 | 269,153,961.86 |
| 34 | 240,139,443.71 |
| 35 | 233,332,615.30 |
| 36 | 226,972,057.57 |
| 37 | 219,949,590.01 |
| 38 | 213,498,160.86 |
| 39 | 206,981,816.24 |
| 40 | 200,393,388.75 |
| 41 | 194,596,293.22 |
| 42 | 180,889,998.88 |
| 43 | 167,116,177.88 |
| 44 | 153,183,310.70 |
| 45 | 140,387,024.45 |
| 46 | 125,235,883.79 |
| 47 | 118,472,482.67 |
| 48 | 112,603,579.13 |
| 49 | 106,724,904.66 |
| 50 | 100,357,831.84 |
| 51 | 94,395,480.90 |
| 52 | 88,701,913.00 |
| 53 | 84,191,051.06 |
| 54 | 66,340,359.61 |
| 55 | 48,581,532.40 |
| 56 | 30,608,549.97 |
| 57 | 15,138,249.31 |
| 58 | 4,297.72 |
| 59 | 1,886.86 |
| 60 | 0.00 |

| Period | Principal Balance in EUR | Reduction in EUR |
|--------|--------------------------|------------------|
| 31 | 0.00 | 0.00 |
| 32 | 0.00 | 0.00 |
| 33 | 0.00 | 0.00 |
| 34 | 0.00 | 0.00 |
| 35 | 0.00 | 0.00 |
| 36 | 0.00 | 0.00 |
| 37 | 0.00 | 0.00 |
| 38 | 0.00 | 0.00 |
| 39 | 0.00 | 0.00 |
| 40 | 0.00 | 0.00 |
| 41 | 0.00 | 0.00 |
| 42 | 0.00 | 0.00 |
| 43 | 0.00 | 0.00 |
| 44 | 0.00 | 0.00 |
| 45 | 0.00 | 0.00 |
| 46 | 0.00 | 0.00 |
| 47 | 0.00 | 0.00 |
| 48 | 0.00 | 0.00 |
| 49 | 0.00 | 0.00 |
| 50 | 0.00 | 0.00 |
| 51 | 0.00 | 0.00 |
| 52 | 0.00 | 0.00 |
| 53 | 0.00 | 0.00 |
| 54 | 0.00 | 0.00 |
| 55 | 0.00 | 0.00 |
| 56 | 0.00 | 0.00 |
| 57 | 0.00 | 0.00 |
| 58 | 0.00 | 0.00 |
| 59 | 0.00 | 0.00 |
| 60 | 0.00 | 0.00 |









28. Priority of Payments

All values in EUR

| Available Distribution Amount | + | 29,819,890.22 |
|-------------------------------|---|---------------|
| Taxes | - | 0.00 |
| Trustee Payment | - | 0.00 |
| Senior Expenses | - | 568.62 |
| Swap Net Payment | - | 0.00 |
| Class A Interest | - | 264,656.00 |
| Class B Interest | - | 50,443.94 |
| Cash Reserve | - | 3,790,000.00 |
| Principal Class A | - | 25,714,221.66 |
| Principal Class B | - | 0.00 |
| Swap Termination Event | - | 0.00 |
| Subordinated Loan Interest | - | 0.00 |
| Subordinated Loan Principal | - | 0.00 |
| Seller | - | 0.00 |

Reporting Date: Nov 10, 2022 Payment Date: Nov 21, 2022

Period No.: 30 Monthly Period: Oct, 2022

Interest Period: Oct 20, 2022 to Nov 21, 2022









Reporting Date: Nov 10, 2022 Payment Date: Nov 21, 2022

Period No.: 30 Monthly Period: Oct, 2022

Interest Period: Oct 20, 2022 to Nov 21, 2022

= 32 days

29. Transaction Costs

| Cost Category (in EUR) | Class A | Class B | Subordinated Loan | Total |
|----------------------------------|--------------|--------------|-------------------|--------------|
| Senior Expenses | | | | 568.62 |
| Interest accrued for the Period | 264,656.00 | 50,443.94 | 9,833.79 | 324,933.73 |
| Interest payments for the Period | 264,656.00 | 50,443.94 | 0.00 | 315,099.94 |
| Cumulative Interest Payments | 2,294,488.00 | 1,431,357.58 | 0.00 | 3,725,845.58 |
| Unpaid Interest for the Period | 0.00 | 0.00 | 9,833.79 | 9,833.79 |
| Cumulative Unpaid Interest | 0.00 | 0.00 | 150,226.65 | 150,226.65 |









Reporting Date: Nov 10, 2022 Payment Date: Nov 21, 2022 Period No.: 30

Period No.: Monthly Period:

Interest Period: Oct 20, 2022 to Nov 21, 2022

= 32 days

Oct, 2022

30. Ratings

| | Fitch | S&P | Moodys | DBRS |
|-------------------------|-------|-----|--------|------|
| Notes - current ratings | | | | |
| Class A | AAA | N/A | Aaa | N/A |
| Class B | N/A | N/A | N/A | N/A |

| | | Γ | Fitch | S&P | Moodys | DBRS | Trigger Breached |
|-----------------------|----------------------------------|------------|-------|-----|--------|--------|------------------|
| Transaction Parties - | current ratings | | | | | | 1 |
| | BMW AG | long term | N/A | Α | A2 | A high | no |
| | | short term | N/A | A-1 | P-1 | N/A | no |
| Issuer Account Bank: | The Bank of New York Mellon | long term | AA+ | N/A | Aa1 | N/A | no |
| | | short term | F1+ | N/A | P-1 | N/A | no |
| Swap Provider: | Skandinaviska Enskilda Banken AB | long term | AA | N/A | Aa3 | N/A | no |
| | | short term | F1+ | N/A | P-1 | N/A | no |

| | | | Fitch | S&P | Moodys | DBRS |
|------------------------------|----------------------------------|------------|-------|-----|--------|------|
| Transaction Parties - | required ratings | | | | | |
| | BMW AG | long term | BBB | N/A | Baa1 | N/A |
| | | short term | F2 | N/A | P-2 | N/A |
| Issuer Account Bank: | The Bank of New York Mellon | long term | Α | N/A | A2 | N/A |
| | | short term | F1 | N/A | P-1 | N/A |
| Swap Provider: | Skandinaviska Enskilda Banken AB | long term | Α | N/A | Baa1 | N/A |
| | | short term | F1 | N/A | N/A | N/A |









Monthly Investor Report

31. Swap Counterparty Data

| Swap Counterparty Data | |
|----------------------------|---|
| Swap counterparty provider | Skandinaviska Enskilda Banken AB (publ) |
| Swap termination event | No |

| Swap Data | |
|---|-----------------------------------|
| Swap type | Fixed floating interest rate swap |
| Notional amount (in EUR) | 183,915,321.30 |
| Fixed rate (in %) | -0.4924 |
| Floating rate (Euribor in %) | 0.9190 |
| Net swap payments (in EUR) (- from SPV / + to SPV) | 225,704.97 |

Reporting Date: Nov 10, 2022 Payment Date: Nov 21, 2022

Period No.: 30 Monthly Period: Oct, 2022

Interest Period: Oct 20, 2022 to Nov 21, 2022