









### **Monthly Investor Report**

Reporting Date: July 11, 2022 Payment Date: July 20, 2022

Period No.: 26

Monthly Period: June, 2022

Interest Period: June 20, 2022 to July 20, 2022

= 30 days

#### <u>Index</u>

- 1. Contact Information
- 2. Reporting Contact Details
- 3. Counterparty History & Noteworthy Transaction Events
- 4. Overview Dates
- 5. Portfolio Information
- 6. Reserves
- 7. Performance Data
- 8. Defaulted Amount & Recovery Amount
- 9. Defaulted Amount & Recovery Amount Loan Level Data
- 10. Outstanding Note Balance
- 11. Original Principal Balance
- 12. Aggregate Principal Balance
- 13. Aggregate Outstanding Principal Balance
- 14. Down Payments
- 15. Borrower Concentration
- 16. Geographical Distribution
- 17. Car Type & Customer Group
- 18. Delinquencies
- 19. Seasoning
- 20. Remaining Term
- 21. Original Term
- 22. Vehicle Class
- 23. Payment Type
- 24. Interest Rates
- 25. Credit Type
- 26. Contracts per Customer
- 27. Amortisation
- 28. Priority of Payments
- 29. Transaction Costs
- 30. Ratings
- 31. Swap Counterparty Data









**Monthly Investor Report** 

1. Contact Information

**Transaction Parties** 

<u>lssuer:</u>

Bavarian Sky S.A.

Acting in respect of its Compartment German Auto Loans 10

287-289 route d'Arlon

L-1150 Luxembourg

Luxembourg

Attn.: The Directors

LU-BavarianSky@intertrustgroup.com

+352 26 56 31 71

Corporate Administrator: Intertrust (Luxembourg) S.à r.l.

6, Rue Eugène Ruppert

L-2453 Luxembourg

Luxembourg

Attn.: BUO - Capital Markets

LU-BavarianSky@intertrustgroup.com

+352 26 44 91

Originator/Servicer: BMW Bank GmbH

Lilienthalallee 26

80939 Munich

Germany

Attn.: ABS Servicing Team abs.bmwgroup@bmw.de

Reporting Date: July 11, 2022 Payment Date: July 20, 2022

Period No.: 26

Monthly Period: June, 2022

Interest Period: June 20, 2022 to July 20, 2022









**Monthly Investor Report** 

Reporting Date: July 11, 2022 Payment Date: July 20, 2022

Period No.: 26

Monthly Period: June, 2022

Interest Period: June 20, 2022 to July 20, 2022

= 30 days

#### 1. Contact Information

**Transaction Parties** 

**Calculation Agent/Paying Agent** 

The Bank of New York Mellon

One Canada Square E14 5AL London United Kingdom

Attn.: BNYM Structured Finance Team 8

BNYM.Structured.Finance.Team.8@bnymellon.com

Trustee: BNY MELLON CORPORATE TRUSTEE SERVICES LIMITED

One Canada Square E14 5AL London United Kingdom

Attn.: BNYM Structured Finance Team 8

BNYM.Structured.Finance.Team.8@bnymellon.com

Issuer Account Bank: The Bank of New York Mellon

Friedrich-Ebert-Anlage 49, Messeturm

60327 Frankfurt am Main

Germany

Attn.: BNYM Structured Finance Team 8

BNYM.Structured.Finance.Team.8@bnymellon.com









**Monthly Investor Report** 

1. Contact Information

**Transaction Parties** 

Data Trustee:

The Bank of New York Mellon

Friedrich-Ebert-Anlage 46, Messeturm

60327 Frankfurt am Main

Germany

Attn.: BNYM Structured Finance Team 8

BNYM.Structured.Finance.Team.8@bnymellon.com

Swap Counterparty:

Skandinaviska Enskilda Banken AB

Kungsträdgardsgatan 8

SE-106 40 Stockholm

Sweden

TDLegal@seb.de

**Rating Agencies:** 

FITCH RATINGS LTD

30 North Colonnade, Canary Wharf

E14 5GN London

**United Kingdom** 

ABSsurveillance@fitchratings.com

MOODY'S INVESTORS SERVICE ESPAÑA SA

Principe de Vergara, 131 - 6 floor

28002 Madrid

Spain

monitor.abs@moodys.com

Reporting Date: July 11, 2022 Payment Date: July 20, 2022

Period No.: 26

Monthly Period: June, 2022

Interest Period: June 20, 2022 to July 20, 2022









**Monthly Investor Report** 

2. Reporting Contact Details

Contact for Servicer Report (Portfolio related information in Investor Report)

Contact for Investor Reporting: BMW Bank GmbH

Lilienthalallee 26 80939 Munich Germany

Attn.: ABS Servicing Team abs.bmwgroup@bmw.de

Calculation Agent: The Bank of New York Mellon

One Canada Square E14 5AL London United Kingdom

BNYM.Structured.Finance.Team.8@bnymellon.com

Reporting Date: July 11, 2022 Payment Date: July 20, 2022

Period No.: 26

Monthly Period: June, 2022

Interest Period: June 20, 2022 to July 20, 2022









**Monthly Investor Report** 

Reporting Date: July 11, 2022 Payment Date: July 20, 2022

Period No.: 26

Monthly Period: June, 2022

Interest Period: June 20, 2022 to July 20, 2022

= 30 days

### 3. Counterparty History & Notheworthy Transaction Events

**Counterparty History (to be added if applicable)** 

None.

Noteworthy Transaction Events (to be added if applicable)

None.









01/06/2022

## **Compartment German Auto Loans 10**

### **Monthly Investor Report**

Reporting Date: July 11, 2022 Payment Date: July 20, 2022

Period No.: 26

Monthly Period: June, 2022

Interest Period: June 20, 2022 to July 20, 2022

= 30 days

#### 4. Overview Dates

**Monthly Period:** 

Initial Cut-Off Date: 30/04/2020 **Issue Date: Legal Maturity Date:** 01/05/2020 20/05/2027 **Reporting Date** 11/07/2022 **Investor Reporting Date** 18/07/2022 15/06/2022 **Interest Determination Date Reporting Frequency:** monthly Monthly Period No. (since Issue Date): (since Issue Date) 26 **Payment Date:** 20/07/2022 **Next Payment Date** 22/08/2022

30/06/2022

until









**Monthly Investor Report** 

Reporting Date: July 11, 2022 Payment Date: July 20, 2022

Period No.: 26

Monthly Period: June, 2022

Interest Period: June 20, 2022 to July 20, 2022

= 30 days

#### 5. Portfolio Information

current period prior period

|                                  | ourrent period                          | prior period                            |
|----------------------------------|---|---|
| Outstanding receivables (in EUR) | Aggregate outstanding principal balance | Aggregate outstanding principal balance |
| Beginning of period              | 338,647,311.09                          | 355,611,311.55                          |
| Scheduled principal payments     | 10,497,805.02                           | 10,764,125.55                           |
| Prepayment* principal            | 4,907,313.07                            | 5,400,703.49                            |
| Prepayments* number of contracts | 307                                     | 328                                     |
| Repurchases* principal           | 704,372.09                              | 683,741.71                              |
| Repurchases* number of contracts | 40                                      | 40                                      |
| Total principal collections      | 16,109,490.18                           | 16,848,570.75                           |
| Total interest collections       | 919,846.98                              | 962,154.87                              |
| Defaulted Amounts                | 167,962.12                              | 270,778.94                              |
| Recoveries                       | 138,686.67                              | 155,349.23                              |
| Late Recoveries                  | 29,387.74                               | 6,435.89                                |
| End of Period                    | 322,508,545.46                          | 338,647,311.09                          |
|                                  |   | 47.00                                   |

| Current prepayment rate (annualised) in % | 16.54 | 17.26 |
|---|-------|-------|
|---|-------|-------|

<sup>\*</sup> Prepayments are defined as all contracts that are early settled by the borrower and repurchases are defined as all contracts that are repurchased due to modification of contract.









Reporting Date: July 11, 2022 Payment Date: July 20, 2022

Period No.: 26

Monthly Period: June, 2022

Interest Period: June 20, 2022 to July 20, 2022

= 30 days

#### 6. Reserves

| Cash Reserve                                  | in EUR       |
|---|--------------|
| Outstanding cash reserve beginning of period  | 3,790,000.00 |
| Interest on cash reserve - previous period    | 0.00         |
| Required cash reserve                         | 3,790,000.00 |
| Outstanding cash reserve end of period        | 3,790,000.00 |
| Commingling Reserve                           | in EUR       |
| Outstanding Commingling Reserve end of period | 0.00         |

| Triggers*           |                         |                        |            |             |            |                |  |  |  |  |
|---------------------|-------------------------|------------------------|------------|-------------|------------|----------------|--|--|--|--|
|                     |                         | Required Rating BMW AG |            |             |            |                |  |  |  |  |
| Reserves            |                         | Fitch                  | S&P        | Moody's     | DBRS       | Trigger Breach |  |  |  |  |
| Commingling Reserve | Long Term<br>Short Term | BBB<br>F2              | N/A<br>N/A | Baa1<br>P-2 | N/A<br>N/A | no<br>no       |  |  |  |  |

| Current Rating BMW AG  |     |     |     |        |  |  |  |  |
|------------------------|-----|-----|-----|--------|--|--|--|--|
| Fitch S&P Moody's DBRS |     |     |     |        |  |  |  |  |
| Long Term              | N/A | А   | A2  | A high |  |  |  |  |
| Short Term             | N/A | A-1 | P-1 | N/A    |  |  |  |  |

<sup>\*</sup> Breach of this trigger in conjunction with any other event as set out in the Servicing Agreement and/or the Receivables Purchase Agreement will oblige BMW Bank GmbH to post additional cash collateral or change the sweep frequency (from the collections account to the issuer account) from monthly to daily.

The Reserves will be adjusted on a monthly basis and shall be deposited in the Issuer Account and exclusively reserved to cover risks.









**Monthly Investor Report** 

Reporting Date: July 11, 2022 Payment Date: July 20, 2022

Period No.: 26

Monthly Period: June, 2022

Interest Period: June 20, 2022 to July 20, 2022

= 30 days

#### 7. Performance Data

### Aggregate outstanding notes balance

 Beginning of period (in EUR)
 305,370,257.49

 End of period (in EUR)
 288,419,689.73

| Ratios   |            |        |
|--|------------|--------|
| 31- 60 days past due                               | (in EUR)   | (in %) |
| 31- 60 days past due period before previous period | 623,060.52 | 0.18   |
| 31- 60 days past due previous period               | 449,468.28 | 0.13   |
| 31- 60 days past due current period                | 857,696.39 | 0.27   |
| 61- 90 days past due                               | (in EUR)   | (in %) |
| 61- 90 days past due period before previous period | 210,676.81 | 0.06   |
| 61- 90 days past due previous period               | 168,441.53 | 0.05   |
| 61- 90 days past due current period                | 233,543.68 | 0.07   |

| Cumulative Net Loss Ratio        | <b>Current ratio</b> | Trigger | Trigger breach |
|----------------------------------|----------------------|---------|----------------|
| Cumulative Net Loss Ratio (in %) | 0.16                 | 1.00    | No             |

| Performance data  |              |  |
|---|--------------|--|
| Number of contracts being 31 - 60 days delinquent           | 38           |  |
| Number of contracts being 61 - 90 days delinquent           | 15           |  |
| Balance of contracts being 31 - 60 days delinquent (in EUR) | 857,696.39   |  |
| Balance of contracts being 61 - 90 days delinquent (in EUR) | 233,543.68   |  |
| Defaulted amounts (in EUR)                                  | 167,962.12   |  |
| Cumulative defaulted amounts (in EUR)                       | 2,616,533.74 |  |
| Recoveries (in EUR)   | 138,686.67   |  |
| Cumulative recoveries (in EUR)                              | 1,433,198.40 |  |









Reporting Date: July 11, 2022 Payment Date: July 20, 2022

Period No.: 26

Monthly Period: June, 2022

Interest Period: June 20, 2022 to July 20, 2022

= 30 days

### 8. Defaulted Amount & Recovery Amount

### (as at end of Monthly Period)

| Collection<br>Period | No. of Defaulted<br>Agreements in<br>Collection Period | Defaulted Amount in<br>Collection Period<br>(in EUR) | Cumulative Defaulted<br>Amount since Initial<br>Cut-Off Date<br>(in EUR) | Cumulative Amount<br>of Purchased<br>Receivables<br>(in EUR) | Cumulative<br>Gross Loss Ratio<br>(in %) | Recovery Amount in<br>Collection Period<br>(in EUR) | Cumulative Recoveries<br>since Initial Cut-Off<br>Date<br>(in EUR) | Cumulative Net<br>Losses<br>(in EUR) | Cumulative<br>Net Loss<br>Ratio<br>(in %) |
|----------------------|--|--|--|--|--|---|--|--------------------------------------|---|
| Apr - 20             | 0  | n/a  | n/a  | 756,749,990.28   | n/a                                      | n/a   | n/a  | n/a                                  | n/a                                       |
| May - 20             | 5  | 25.82  | 25.82  | 756,749,990.28   | 0.00                                     | 0.00  | 0.00   | 25.82                                | 0.00                                      |
| June - 20            | 12   | 61.27  | 87.09  | 756,749,990.28   | 0.00                                     | 0.00  | 0.00   | 87.09                                | 0.00                                      |
| July - 20            | 11   | 32,697.91  | 32,785.00  | 756,749,990.28   | 0.00                                     | 28,084.92   | 28,084.92  | 4,700.08                             | 0.00                                      |
| Aug - 20             | 4  | 16.57  | 32,801.57  | 756,749,990.28   | 0.00                                     | -5.15   | 28,079.77  | 4,721.80                             | 0.00                                      |
| Sept - 20            | 6  | 9.87   | 32,811.44  | 756,749,990.28   | 0.00                                     | -5.15   | 28,074.62  | 4,736.82                             | 0.00                                      |
| Oct - 20             | 11   | 51,758.83  | 84,570.27  | 756,749,990.28   | 0.01                                     | 40,740.50   | 68,815.12  | 15,755.15                            | 0.00                                      |
| Nov - 20             | 5  | 32,993.26  | 117,563.53   | 756,749,990.28   | 0.02                                     | 31,433.33   | 100,248.45   | 17,315.08                            | 0.00                                      |
| Dec - 20             | 4  | -35.27   | 117,528.26   | 756,749,990.28   | 0.02                                     | -59.05  | 100,189.40   | 17,338.86                            | 0.00                                      |
| Jan - 21             | 12   | 127,585.81   | 245,114.07   | 756,749,990.28   | 0.03                                     | 71,896.03   | 172,085.43   | 73,028.64                            | 0.01                                      |
| Feb - 21             | 7  | 171,454.19   | 416,568.26   | 756,749,990.28   | 0.06                                     | 95,984.27   | 268,069.70   | 148,498.56                           | 0.02                                      |
| Mar - 21             | 11   | 129,300.59   | 545,868.85   | 756,749,990.28   | 0.07                                     | 9,586.57  | 277,656.27   | 268,212.58                           | 0.04                                      |
| Apr - 21             | 17   | 187,655.60   | 733,524.45   | 756,749,990.28   | 0.10                                     | 56,235.55   | 333,891.82   | 399,632.63                           | 0.05                                      |
| May - 21             | 13   | 151,945.16   | 885,469.61   | 756,749,990.28   | 0.12                                     | 56,650.45   | 390,542.27   | 494,927.34                           | 0.07                                      |
| June - 21            | 18   | 147,990.62   | 1,033,460.23   | 756,749,990.28   | 0.14                                     | 82,936.44   | 473,478.71   | 559,981.52                           | 0.07                                      |
| July - 21            | 8  | 177,590.63   | 1,211,050.86   | 756,749,990.28   | 0.16                                     | 89,884.06   | 563,362.77   | 647,688.09                           | 0.09                                      |
| Aug - 21             | 9  | 32,825.58  | 1,243,876.44   | 756,749,990.28   | 0.16                                     | 10,234.29   | 573,597.06   | 670,279.38                           | 0.09                                      |
| Sept - 21            | 8  | 95,648.04  | 1,339,524.48   | 756,749,990.28   | 0.18                                     | 31,061.79   | 604,658.85   | 734,865.63                           | 0.10                                      |
| Oct - 21             | 15   | 159,267.83   | 1,498,792.31   | 756,749,990.28   | 0.20                                     | 112,360.19  | 717,019.04   | 781,773.27                           | 0.10                                      |
| Nov - 21             | 11   | 99,430.35  | 1,598,222.66   | 756,749,990.28   | 0.21                                     | 83,560.71   | 800,579.75   | 797,642.91                           | 0.11                                      |
| Dec - 21             | 11   | 49,459.02  | 1,647,681.68   | 756,749,990.28   | 0.22                                     | 46,253.21   | 846,832.96   | 800,848.72                           | 0.11                                      |
| Jan - 22             | 11   | 37,404.96  | 1,685,086.64   | 756,749,990.28   | 0.22                                     | 25,676.28   | 872,509.24   | 812,577.40                           | 0.11                                      |
| Feb - 22             | 17   | 167,127.59   | 1,852,214.23   | 756,749,990.28   | 0.24                                     | 59,125.68   | 931,634.92   | 920,579.31                           | 0.12                                      |
| Mar - 22             | 21   | 142,747.16   | 1,994,961.39   | 756,749,990.28   | 0.26                                     | 73,968.21   | 1,005,603.13   | 989,358.26                           | 0.13                                      |
| Apr - 22             | 11   | 182,831.29   | 2,177,792.68   | 756,749,990.28   | 0.29                                     | 133,559.37  | 1,139,162.50   | 1,038,630.18                         | 0.14                                      |
| May - 22             | 14   | 270,778.94   | 2,448,571.62   | 756,749,990.28   | 0.32                                     | 155,349.23  | 1,294,511.73   | 1,154,059.89                         | 0.15                                      |
| June - 22            | 14   | 167,962.12   | 2,616,533.74   | 756,749,990.28   | 0.35                                     | 138,686.67  | 1,433,198.40   | 1,183,335.34                         | 0.16                                      |









Reporting Date: July 11, 2022 Payment Date: July 20, 2022

Period No.: 26

Monthly Period: June, 2022

Interest Period: June 20, 2022 to July 20, 2022

= 30 days

### 9. Defaulted Amount & Recovery Amount - Loan Level Data

Applicable only if loans have defaulted. Does not include defaulted amounts less than 10.00 EUR.

|    | Month / Year<br>of Default | Month / Year<br>of Loan<br>Origination | Initial Principal<br>Balance<br>(in EUR) | Principal<br>Balance<br>of Loan at<br>Default | Recovery Total<br>(in EUR) | Principal<br>Balance End of<br>Period<br>(in EUR) | Object<br>Type<br>(new /<br>used) | Vehicle<br>Series                 | Customer<br>Type<br>(private /<br>commercial) | Out of Deal<br>(Month /<br>Year) |
|----|----------------------------|--|--|---|----------------------------|---|-----------------------------------|-----------------------------------|---|----------------------------------|
|    |                            |  |  | (in EUR)                                      |                            |   |                                   |                                   |   |                                  |
| 1  | Julv - 20                  | Jan - 20                               | 23.341.05                                | 23.169.28                                     | 17.274.74                  | 5.894.54  | New                               | 1 Series                          | Private                                       |                                  |
| 2  | Oct - 20                   | Oct - 19                               | 17.004.33                                | 16.438.30                                     | 12.285.00                  | 4.153.30  | Used                              | 4 Series                          | Private                                       |                                  |
| 3  | Oct - 20                   | Nov - 19                               | 35.273.11                                | 35.273.11                                     | 28.455.50                  |   | Used                              | 2 Series                          | Private                                       |                                  |
| 4  | Nov - 20                   | Nov - 19                               | 14.138.13                                | 13.862.18                                     | 13.862.18                  |   | Used                              | 3 Series                          | Private                                       |                                  |
| 5  | Nov - 20                   | Jan - 20                               | 20.981.25                                | 20.451.09                                     | 20.451.09                  | 0.00  | Used                              | Non BMW Group (incl. Motorcycles) | Commercial                                    |                                  |
| 6  | Jan - 21                   | Jan - 20                               | 21.076.09                                | 19.976.40                                     | 8.733.96                   | 11.242.44   | Used                              | 5 Series                          | Commercial                                    |                                  |
| 7  | Jan - 21                   | Julv - 19                              | 50.163.37                                | 46.920.86                                     | 38.525.96                  | 8.394.90  | New                               | X6 Series                         | Commercial                                    |                                  |
| 8  | Jan - 21                   | Apr - 19                               | 19.280.57                                | 19.280.57                                     | 0.00                       | 19.280.57   | New                               | Non BMW Group (incl. Motorcycles) | Commercial                                    |                                  |
| 9  | Jan - 21                   | Mav - 19                               | 7.892.67                                 | 6.772.90                                      | 6.772.90                   | 0.00  | Used                              | 3 Series                          | Private                                       |                                  |
| 10 | Feb - 21                   | Feb - 20                               | 20.405.55                                | 9.152.96                                      | -8.20                      | 9.161.16  | Used                              | 1 Series                          | Commercial                                    |                                  |
| 11 | Feb - 21                   | Jan - 20                               | 77.160.70                                | 73.763.75                                     | 40.420.46                  | 33.343.29   | New                               | 6 Series                          | Commercial                                    |                                  |
| 12 | Feb - 21                   | Julv - 19                              | 51.151.49                                | 47.721.20                                     | 27.852.36                  | 19.868.84   | New                               | 5 Series                          | Commercial                                    |                                  |
| 13 | Feb - 21                   | Jan - 20                               | 30.270.81                                | 30.270.81                                     | 21.818.61                  | 8.452.20  | New                               | 1 Series                          | Commercial                                    |                                  |
| 14 | Mar - 21                   | Feb - 20                               | 42.434.40                                | 42.111.59                                     | 0.00                       | 42.111.59   | New                               | 3 Series                          | Commercial                                    |                                  |
| 15 | Mar - 21                   | Feb - 20                               | 33.576.63                                | 32.608.57                                     | 0.00                       | 32.633.49   | New                               | 2 Series                          | Private                                       |                                  |
| 16 | Mar - 21                   | Feb - 20                               | 40.415.34                                | 10.723.30                                     | 10.723.30                  | 0.00  | New                               | 3 Series                          | Private                                       |                                  |
| 17 | Mar - 21                   | Feb - 20                               | 42.764.23                                | 42.073.61                                     | 0.00                       | 42.073.61   | New                               | X3 Series                         | Commercial                                    |                                  |
| 18 | Apr - 21                   | Oct - 19                               | 20.000.03                                | 19.492.57                                     | 8.399.95                   | 11.092.62   | New                               | Non BMW Group (incl. Motorcycles) | Commercial                                    |                                  |
| 19 | Apr - 21                   | Sept - 19                              | 19.831.69                                | 19.321.77                                     | 8.939.41                   | 10.382.36   | New                               | Non BMW Group (incl. Motorcycles) | Commercial                                    |                                  |
| 20 | Apr - 21                   | Oct - 19                               | 9.582.42                                 | 9.375.62                                      | 4.013.20                   | 5.362.42  | Used                              | 2 Series                          | Commercial                                    |                                  |
| 21 | Apr - 21                   | Oct - 19                               | 9.399.44                                 | 9.145.48                                      | 7.770.93                   | 1.374.55  | Used                              | 1 Series                          | Commercial                                    |                                  |
| 22 | Apr - 21                   | Oct - 19                               | 16.603.42                                | 15.564.27                                     | 11.171.63                  | 4.487.51  | New                               | 1 Series                          | Commercial                                    |                                  |
| 23 | Apr - 21                   | Mar - 19                               | 10.135.33                                | 7.567.62                                      | 7.567.62                   | 0.00  | Used                              | 2 Series                          | Private                                       |                                  |
| 24 | Apr - 21                   | Feb - 20                               | 21.510.22                                | 19.945.20                                     | 17.123.69                  | 2.821.51  | New                               | Other BMW Group                   | Private                                       |                                  |
| 25 | Apr - 21                   | Oct - 19                               | 27.895.63                                | 27.326.17                                     | 27.326.17                  | 0.00  | Used                              | 3 Series                          | Private                                       |                                  |
| 26 | Mav - 21                   | Sept - 19                              | 19.831.73                                | 19.149.35                                     | 7.013.36                   | 12.135.99   | New                               | Non BMW Group (incl. Motorcycles) | Commercial                                    |                                  |
| 27 | Mav - 21                   | Jan - 19                               | 23.073.14                                | 22.840.77                                     | 20.927.03                  | 1   | Used                              | 4 Series                          | Private                                       |                                  |
| 28 | Mav - 21                   | Oct - 19                               | 14.397.39                                | 14.194.65                                     | 12.827.63                  | 1.367.02  | Used                              | 3 Series                          | Private                                       |                                  |
| 29 | Mav - 21                   | Oct - 19                               | 15.599.50                                | 14.950.50                                     | 0.00                       | 1   | New                               | MINI                              | Commercial                                    |                                  |
| 30 | Mav - 21                   | Nov - 19                               | 30.981.85                                | 29.197.76                                     | 20.829.29                  | _   | New                               | MINI                              | Commercial                                    |                                  |
| 31 | June - 21                  | Nov - 19                               | 10.431.28                                | 7.449.02                                      | 1.387.26                   | 6.061.76  | Used                              | X1 Series                         | Commercial                                    |                                  |
| 32 | June - 21                  | Nov - 19                               | 5.372.82                                 | 4.944.84                                      | 4.384.67                   | 560.17  | Used                              | 1 Series                          | Private                                       |                                  |
| 33 | June - 21                  | Nov - 19                               | 46.155.83                                | 39.553.10                                     | 27.943.91                  | 11.609.19   | New                               | 2 Series                          | Private                                       |                                  |
| 34 | June - 21                  | Feb - 20                               | 14.697.77                                | 14.143.79                                     | 14.143.79                  | 0.00  | Used                              | 3 Series                          | Private                                       |                                  |
| 35 | June - 21                  | Oct - 19                               | 33.159.86                                | 29.011.36                                     | 16.848.93                  | 12.162.43   | New                               | 1 Series                          | Private                                       |                                  |
| 36 | June - 21                  | Nov - 19                               | 11.041.35                                | 10.575.53                                     | 0.00                       | 10.575.53   | Used                              | Non BMW Group (incl. Motorcycles) | Commercial                                    |                                  |
| 37 | June - 21                  | Oct - 19                               | 15.956.93                                | 14.923.13                                     | 0.00                       |   | Used                              | 5 Series                          | Private                                       |                                  |









Reporting Date: July 11, 2022 Payment Date: July 20, 2022

Period No.: 26

Monthly Period: June, 2022

Interest Period: June 20, 2022 to July 20, 2022

= 30 days

### 9. Defaulted Amount & Recovery Amount - Loan Level Data

Applicable only if loans have defaulted. Does not include defaulted amounts less than 10.00 EUR.

|          | Month / Year<br>of Default | Month / Year<br>of Loan<br>Origination | es not include defaulte<br>Initial Principal<br>Balance<br>(in EUR) | Principal<br>Balance<br>of Loan at<br>Default<br>(in EUR) | Recovery Total<br>(in EUR) | Principal<br>Balance End of<br>Period<br>(in EUR) | Object<br>Type<br>(new /<br>used) | Vehicle<br>Series                          | Customer<br>Type<br>(private /<br>commercial) | Out of Deal<br>(Month /<br>Year) |
|----------|----------------------------|--|---|---|----------------------------|---|-----------------------------------|--|---|----------------------------------|
| 20       | lulu 01                    | D 10                                   | 10 001 40   |   | 0.400.00                   | 0.000.00  | Head                              | Non DMW Coour (incl. Materialia)           | Commencial                                    |                                  |
| 38<br>39 | Julv - 21<br>Julv - 21     | Dec - 19<br>Feb - 20                   | 18.921.49<br>39.136.67  | 17.806.99<br>38.550.95                                    | 9.420.09                   | 1   | Used<br>New                       | Non BMW Group (incl. Motorcycles)          | Commercial<br>Commercial                      |                                  |
| 40       | July - 21<br>July - 21     | Dec - 19                               | 18.882.78   | 17.681.56   | 0.00<br>9.330.80           |   | New                               | 3 Series Non BMW Group (incl. Motorcycles) | Commercial                                    |                                  |
| 41       | July - 21                  | Feb - 20                               | 62.970.33   | 59.321.82   | 50.154.40                  |   | New                               | X5 Series                                  | Commercial                                    |                                  |
| 42       | Julv - 21                  | Dec - 19                               | 25.186.25   | 24.065.33   | 24.065.33                  | +   | Used                              | X5 Series                                  | Commercial                                    |                                  |
| 43       | Aua - 21                   | Oct - 19                               | 23.257.73   | 20.606.35   | 13.680.88                  |   | Used                              | 5 Series                                   | Commercial                                    |                                  |
| 44       | Aua - 21                   | Dec - 19                               | 18.882.78   | 7.770.37  | -85.92                     |   | New                               | Non BMW Group (incl. Motorcycles)          | Commercial                                    |                                  |
| 45       | Aua - 21                   | Feb - 20                               | 7.452.68  | 6.943.40  | 0.00                       | 1   | Used                              | Non BMW Group (incl. Motorcycles)          | Commercial                                    |                                  |
| 46       | Sept - 21                  | July - 19                              | 9.664.12  | 7.326.27  | 4.642.43                   |   | Used                              | 3 Series                                   | Commercial                                    |                                  |
| 47       | Sept - 21                  | Feb - 20                               | 45.993.04   | 40.724.16   | 22.163.56                  | 1   | New                               | 5 Series                                   | Commercial                                    |                                  |
| 48       | Sept - 21                  | Feb - 20                               | 15.695.33   | 14.592.97   | 9.001.22                   |   | Used                              | 3 Series                                   | Private                                       |                                  |
| 49       | Oct - 21                   | Dec - 19                               | 12.553.26   | 10.371.75   | 5,298,00                   | 5.073.75  | Used                              | 5 Series                                   | Private                                       |                                  |
| 50       | Oct - 21                   | Sept - 19                              | 7,405,50  | 5,996,32  | 3,921,82                   | 1   | Used                              | 3 Series                                   | Private                                       |                                  |
| 51       | Oct - 21                   | Julv - 19                              | 65.644.79   | 58.250.73   | 48.986.80                  | 1 1   | New                               | 7 Series                                   | Commercial                                    |                                  |
| 52       | Oct - 21                   | Feb - 19                               | 97.630.39   | 15.661.76   | 2.873.51                   | 12.788.25   | New                               | 5 Series                                   | Commercial                                    |                                  |
| 53       | Nov - 21                   | Apr - 19                               | 6.704.68  | 3.480.98  | 1.644.72                   |   | Used                              | MINI                                       | Private                                       |                                  |
| 54       | Nov - 21                   | Apr - 19                               | 21.716.71   | 10.775.78   | 10.775.78                  | 0.00  | Used                              | X3 Series                                  | Private                                       |                                  |
| 55       | Nov - 21                   | Jan - 20                               | 20.976.46   | 18.664.37   | 17.093.08                  | 1.670.93  | Used                              | 5 Series                                   | Commercial                                    |                                  |
| 56       | Nov - 21                   | Julv - 19                              | 42.362.80   | 556.24  | 0.00                       | 556.24  | Used                              | X5 Series                                  | Commercial                                    |                                  |
| 57       | Dec - 21                   | Nov - 19                               | 12.756.24   | 10.382.62   | 6.314.70                   | 4.139.87  | Used                              | 5 Series                                   | Commercial                                    |                                  |
| 58       | Jan - 22                   | Sept - 19                              | 14.957.39   | 10.050.83   | 7.855.08                   | 2.264.52  | Used                              | MINI                                       | Commercial                                    |                                  |
| 59       | Feb - 22                   | Jan - 20                               | 17.979.95   | 13.590.63   | 13.590.63                  | 0.00  | Used                              | X5 Series                                  | Commercial                                    |                                  |
| 60       | Feb - 22                   | Dec - 19                               | 114.189.63  | 97.116.16   | 0.00                       | 97.116.16   | New                               | 7 Series                                   | Commercial                                    |                                  |
| 61       | Feb - 22                   | Feb - 20                               | 28.054.22   | 23.430.64   | 23.430.64                  | 0.00  | Used                              | 3 Series                                   | Private                                       |                                  |
| 62       | Feb - 22                   | Nov - 19                               | 10.469.25   | 7.220.09  | 7.220.09                   | 0.00  | Used                              | 5 Series                                   | Private                                       |                                  |
| 63       | Feb - 22                   | Oct - 19                               | 13.569.56   | 10.829.65   | 0.00                       | 10.829.65   | Used                              | Other BMW Group                            | Private                                       |                                  |
| 64       | Mar - 22                   | Dec - 19                               | 9.448.74  | 7.332.57  | 442.50                     | 6.890.07  | New                               | X1 Series                                  | Private                                       |                                  |
| 65       | Mar - 22                   | Mav - 19                               | 18.984.88   | 12.063.07   | 7.992.60                   |   | New                               | Non BMW Group (incl. Motorcycles)          | Commercial                                    |                                  |
| 66       | Mar - 22                   | Jan - 20                               | 34.239.56   | 23.594.10   |                            | -   | Used                              | X5 Series                                  | Commercial                                    |                                  |
| 67       | Mar - 22                   | Nov - 19                               | 22.088.02   | 17.672.52   | 9.092.35                   | 8.580.17  | Used                              | Non BMW Group (incl. Motorcycles)          | Commercial                                    |                                  |
| 68       | Mar - 22                   | Mav - 19                               | 25.951.66   | 22.727.57   | 22.727.57                  | 0.00  | Used                              | X5 Series                                  | Private                                       |                                  |
| 69       | Apr - 22                   | Jan - 20                               | 65.628.33   | 54.570.97   | 32.763.84                  |   | New                               | 5 Series                                   | Commercial                                    |                                  |
| 70       | Apr - 22                   | Dec - 19                               | 18.164.92   | 10.385.28   | 9.018.29                   |   | Used                              | 5 Series                                   | Commercial                                    |                                  |
| 71       | Apr - 22                   | Nov - 19                               | 38.597.12   | 28.478.77   | 25.714.29                  |   | New                               | MINI                                       | Private                                       |                                  |
| 72       | Apr - 22                   | Sept - 19                              | 2.830.89  | 767.66  | 767.66                     |   | Used                              | Non BMW Group (incl. Motorcycles)          | Private                                       |                                  |
| 73       | Apr - 22                   | Feb - 20                               | 48.432.44   | 39.520.80   | 25.226.46                  |   | Used                              | X5 Series                                  | Commercial                                    |                                  |
| 74       | Mav - 22                   | Dec - 19                               | 88.208.23   | 74.541.74   | 43.004.91                  | 31.536.83   | New                               | 5 Series                                   | Commercial                                    |                                  |









Reporting Date: July 11, 2022 Payment Date: July 20, 2022

Period No.: 26

Monthly Period: June, 2022

Interest Period: June 20, 2022 to July 20, 2022

= 30 days

### 9. Defaulted Amount & Recovery Amount - Loan Level Data

Applicable only if loans have defaulted. Does not include defaulted amounts less than 10.00 EUR.

|          | Month / Year<br>of Default | Month / Year<br>of Loan<br>Origination | Initial Principal<br>Balance<br>(in EUR) | Principal<br>Balance<br>of Loan at<br>Default<br>(in EUR) | Recovery Total<br>(in EUR) | Principal<br>Balance End of<br>Period<br>(in EUR) | Object<br>Type<br>(new /<br>used) | Vehicle<br>Series                 | Customer<br>Type<br>(private /<br>commercial) | Out of Deal<br>(Month /<br>Year) |
|----------|----------------------------|--|--|---|----------------------------|---|-----------------------------------|-----------------------------------|---|----------------------------------|
| 75       | Mav - 22                   | Oct - 19                               | 27.031.69                                | 21.217.59   | 14.659.57                  | 6.558.02  | Used                              | MINI                              | Commercial                                    |                                  |
| 76       | Mav - 22                   | Nov - 19                               | 44.037.68                                | 38.228.65   | 0.00                       | 38.228.65   | Used                              | 4 Series                          | Commercial                                    |                                  |
| 77       | Mav - 22                   | Feb - 20                               | 11.258.54                                | 9.133.33  | 5.600.00                   | 3.533.33  | Used                              | 3 Series                          | Private                                       |                                  |
| 78       | Mav - 22                   | Dec - 19                               | 24.490.05                                | 21.698.55   | 21.698.55                  |   | New                               | X1 Series                         | Commercial                                    |                                  |
| 79       | Mav - 22                   | Feb - 19                               | 27.943.15                                | 23.932.58   | 23.932.58                  | 0.00  | New                               | 7 Series                          | Private                                       |                                  |
| 80       | Mav - 22                   | Mar - 19                               | 30.512.52                                | 21.219.57   | 21.219.57                  | 0.00  | Used                              | X5 Series                         | Commercial                                    |                                  |
| 81       | Mav - 22                   | Nov - 19                               | 36.137.61                                | 31.069.83   | 21.985.23                  | 9.084.60  | New                               | 4 Series                          | Commercial                                    |                                  |
| 82       | Mav - 22                   | Feb - 20                               | 11.434.34                                | 6.870.85  | 6.870.85                   | 0.00  | Used                              | 5 Series                          | Private                                       |                                  |
| 83       | Mav - 22                   | Feb - 20                               | 21.463.30                                | 17.458.93   | 14.164.34                  | 3.294.59  | Used                              | 1 Series                          | Private                                       |                                  |
| 84       | June - 22                  | Nov - 19                               | 9.441.44                                 | 2.954.70  | 520.00                     | 2.434.70  | Used                              | 1 Series                          | Private                                       |                                  |
| 85       | June - 22                  | Feb - 20                               | 17.485.55                                | 8.152.47  | 8.152.47                   | 0.00  | Used                              | MINI                              | Private                                       |                                  |
| 86       | June - 22                  | Nov - 19                               | 27.824.64                                | 15.077.18   | 540.42                     | 14.536.76   | Used                              | 2 Series                          | Commercial                                    |                                  |
| 87       | June - 22                  | Jan - 20                               | 11.526.11                                | 8.042.13  | 8.042.13                   | 0.00  | Used                              | Non BMW Group (incl. Motorcycles) | Commercial                                    |                                  |
| 88       | June - 22                  | Dec - 19                               | 36.182.32                                | 32.108.84   | 23.657.43                  |   | New                               | 5 Series                          | Commercial                                    |                                  |
| 89       | June - 22<br>June - 22     | Apr - 19<br>Nov - 19                   | 42.345.36<br>52.265.42                   | 30.933.45<br>42.023.62                                    | 30.933.45<br>38.500.00     |   | New<br>New                        | MINI<br>3 Series                  | Private<br>Private                            |                                  |
| 90<br>91 | June - 22<br>Julv - 20     | Nov - 19<br>Apr - 19                   | 9.839.05                                 | 9.484.92  | 9.484.92                   | 3.523.62<br>0.00                                  | Used                              | 3 Series<br>2 Series              | Private                                       | Sept - 20                        |
| 92       | Apr - 21                   | Nov - 19                               | 25.221.05                                | 24.226.19   | 2.595.20                   |   | Used                              | 2 Series<br>5 Series              | Private                                       | Apr - 21                         |
| 93       | Jan - 21                   | Nov - 19                               | 35.621.04                                | 34.662.53   | 28.014.82                  | 6.647.71  | Used                              | X6 Series                         | Commercial                                    | May - 21                         |
| 94       | Feb - 21                   | Nov - 19                               | 9.731.46                                 | 9.043.88  | 5.162.09                   | 3.881.79  | Used                              | Non BMW Group (incl. Motorcycles) | Commercial                                    | May - 21                         |
| 95       | June - 21                  | Feb - 20                               | 39.620.91                                | 7.944.40  | 1.810.62                   | 6.133.78  | Used                              | X4 Series                         | Private                                       | June - 21                        |
| 96       | Apr - 21                   | May - 19                               | 32.741.20                                | 31.356.14   | 21.921.34                  | 9,434,80  | New                               | 4 Series                          | Commercial                                    | July - 21                        |
| 97       | Mav - 21                   | Dec - 19                               | 21.042.00                                | 19.676.38   | 12,928,29                  | 6,748.09  | New                               | Non BMW Group (incl. Motorcycles) | Commercial                                    | July - 21                        |
| 98       | Mav - 21                   | Nov - 19                               | 20.893.19                                | 19.520.94   | 12.459.05                  | 7.061.89  | New                               | Non BMW Group (incl. Motorcycles) | Commercial                                    | July - 21                        |
| 99       | Sept - 21                  | Oct - 19                               | 15,615,04                                | 9,760,43  | 2,247,40                   |   | Used                              | 3 Series                          | Private                                       | Sept - 21                        |
| 100      | Sept - 21                  | Feb - 20                               | 11.883.47                                | 137.05  | 7.28                       |   | Used                              | 7 Series                          | Private                                       | Sept - 21                        |
| 101      | Aua - 21                   | Jan - 20                               | 10.856.37                                | 9.636.91  | 9.091.64                   | 545.27  | Used                              | MINI                              | Private                                       | Nov - 21                         |
| 102      | Oct - 21                   | Dec - 19                               | 59,161,31                                | 51.078.62   | 38,177,14                  | 12.901.48   | Used                              | 7 Series                          | Commercial                                    | Dec - 21                         |
| 103      | Oct - 21                   | Nov - 19                               | 20.560.36                                | 17.312.70   | 16.735.05                  | 577.65  | Used                              | 2 Series                          | Private                                       | Dec - 21                         |
| 104      | Jan - 22                   | Nov - 19                               | 9.755.36                                 | 7.542.29  | 1.358.53                   | 6.183.76  | Used                              | 3 Series                          | Private                                       | Jan - 22                         |
| 105      | Nov - 21                   | Sept - 19                              | 41.482.97                                | 32.886.87   | 32.442.09                  | 444.78  | Used                              | X5 Series                         | Commercial                                    | Feb - 22                         |
| 106      | Jan - 22                   | Apr - 19                               | 18.802.80                                | 15.767.04   | 11.445.01                  | 4.322.03  | New                               | Non BMW Group (incl. Motorcycles) | Commercial                                    | Apr - 22                         |
| 107      | Mar - 22                   | Mar - 19                               | 28.399.87                                | 23.054.56   | 18.801.61                  | 4.252.95  | Used                              | 5 Series                          | Private                                       | May - 22                         |
| 108      | Mar - 22                   | Feb - 20                               | 18.983.29                                | 16.163.17   | 7.936.29                   | 8.226.88  | Used                              | Non BMW Group (incl. Motorcycles) | Commercial                                    | June - 22                        |
| 109      | Mar - 22                   | Feb - 20                               | 19.545.29                                | 16.631.15   | 11.376.29                  | 5.254.86  | Used                              | Non BMW Group (incl. Motorcycles) | Commercial                                    | June - 22                        |
| 110      | June - 22                  | Feb - 20                               | 26.140.12                                | 263.39  | 69.98                      | 193.41  | Used                              | 5 Series                          | Private                                       | June - 22                        |
| 111      | June - 22                  | Nov - 19                               | 11.804.84                                | 132.02  | 27.08                      | 104.94  | Used                              | X3 Series                         | Private                                       | June - 22                        |









**Monthly Investor Report** 

Reporting Date: July 11, 2022 Payment Date: July 20, 2022

Period No.: 26

Monthly Period: June, 2022

Interest Period: June 20, 2022 to July 20, 2022

= 30 days

### 10. Outstanding Note Balance

| 1. Note Balance  | All Notes      | Class A               | Class B       |  |
|--|----------------|-----------------------|---------------|--|
| Initial Note Information                                     |                |                       |               |  |
| ISIN code  |                | XS2161847269          | XS2161848150  |  |
| Currency   |                | EUR                   | EUR           |  |
| Legal final maturity   |                | May 2027              | May 2027      |  |
| Rating (Fitch   Moody's   S&P   DBRS)                        |                | AAA   Aaa   N/A   N/A | N/A I         |  |
| Initial notes aggregate principal outstanding balance in EUR | 756,750,000.00 | 700,000,000.00        | 56,750,000.00 |  |
| Nominal amount per note in EUR                               |                | 125,000.00            | 125,000.00    |  |
| Initial number of notes per class in EUR                     |                | 5,600                 | 454           |  |
| Current Note Information                                     |                |                       |               |  |
| Notes aggregate principal outstanding balance in EUR - BoP   | 305,370,257.49 | 248,620,257.49        | 56,750,000.00 |  |
| Available distribution amount in EUR                         | 20,848,724.90  |                       |               |  |
| Redemption per class in EUR                                  |                | 16,950,567.76         | 0,00          |  |
| Redemption per note in EUR                                   |                | 3,026.89              | 0.00          |  |
| Notes aggregate principal outstanding balance in EUR - EoP   | 288,419,689.73 | 231,669,689.73        | 56,750,000.00 |  |
| Current pool factor  |                | 0.33                  | 1.00          |  |

| 2. Payments to Investor per Note            | Class A       | Class B    |  |
|---|---------------|------------|--|
| Interest Type                               | Floating Rate | Fixed Rate |  |
| Reference Rate                              | 1M_EURIBOR    | NONE       |  |
| Actual Interest Rate                        | -0.494%       | NONE       |  |
| Spread                                      | 0.700%        | NONE       |  |
| Coupon                                      | 0.206%        | 1.000%     |  |
| Day count fraction                          | Actual/360    | Actual/360 |  |
| Interest days                               | 30 days       | 30 days    |  |
| Principal outstanding per note in EUR - BoP | 44,396.47     | 125,000.00 |  |
| Principal repayment per note in EUR         | 3,026.89      | 0.00       |  |
| Principal outstanding per note in EUR - EoP | 41,369.59     | 125,000.00 |  |
| Interest payment per Note in EUR            | 7.62          | 104.17     |  |









**Monthly Investor Report** 

Reporting Date: July 11, 2022 Payment Date: July 20, 2022

Period No.: 26

Monthly Period: June, 2022

Interest Period: June 20, 2022 to July 20, 2022

= 30 days

#### 10. Outstanding Note Balance

| 3. Credit Enhancement                  | Initial Period<br>(in EUR) | Initial CE<br>(in %) | Current Period<br>(in EUR) | Current CE<br>(in %) |
|--|----------------------------|----------------------|----------------------------|----------------------|
| Class A                                | 700,000,000.00             | 8.00                 | 231,669,689.73             | 29.34                |
| Class B                                | 56,750,000.00              | 0.50                 | 56,750,000.00              | 11.75                |
| Cash Reserve (+ Overcollateralisation) | 3,790,000.00               | 0.00                 | 37,878,855.73              | 0.00                 |

BMW Bank GmbH complies with the retention requirement of a material net economic interest in accordance with article 6 of the Securitisation Regulation. A minimum of 5.0% of the net economic interest will be retained on an ongoing basis in form of retention of the Class B Notes and Subordinated Loan.

#### 4. Clean-Up Call Option

If the aggregate outstanding principal balance has been reduced to less than 10% of the aggregate outstanding principal balance at the Issue Date, the seller will have the option under the receivables purchase Agreement to acquire all outstanding purchased receivables.

Aggregate outstanding principal balance at end of period (in EUR) 322,508,545.46

Clean-Up option exercisable No









Reporting Date: July 11, 2022 Payment Date: July 20, 2022

Period No.: 26

Monthly Period: June, 2022

Interest Period: June 20, 2022 to July 20, 2022

= 30 days

### 11. Original Principal Balance

Initial Portfolio as of origination of contract

| Group (in EUR)<br>(by Original Principal Balance) | Original Principal Balance<br>(in EUR) | Original Principal Balance<br>(in % of total) | Number<br>of Contracts | Number of Contracts<br>(in % of total) |
|---|--|---|------------------------|--|
| 0.00 - 5,000.00                                   | 5,329,666.70                           | 0.65  | 1,397                  | 3.70                                   |
| 5.000,01 - 10.000,00                              | 41,632,525.51                          | 5.10  | 5,310                  | 14.08                                  |
| 10.000,01 - 15.000,00                             | 93,974,471.31                          | 11.51   | 7,452                  | 19.76                                  |
| 15.000,01 - 20.000,00                             | 122,364,054.97                         | 14.99   | 6,998                  | 18.55                                  |
| 20.000,01 - 25.000,00                             | 121,755,084.98                         | 14.91   | 5,430                  | 14.39                                  |
| 25.000,01 - 30.000,00                             | 100,809,218.96                         | 12.35   | 3,675                  | 9.74                                   |
| 30.000,01 - 35.000,00                             | 78,491,170.61                          | 9.61  | 2,426                  | 6.43                                   |
| 35.000,01 - 40.000,00                             | 58,962,317.24                          | 7.22  | 1,575                  | 4.18                                   |
| 40.000,01 - 45.000,00                             | 43,468,201.30                          | 5.32  | 1,026                  | 2.72                                   |
| 45.000,01 - 50.000,00                             | 35,153,064.85                          | 4.31  | 744                    | 1.97                                   |
| 50.000,01 - 55.000,00                             | 25,805,603.04                          | 3.16  | 493                    | 1.31                                   |
| 55.000,01 - 60.000,00                             | 19,223,282.94                          | 2.35  | 335                    | 0.89                                   |
| > 60.000,00                                       | 69,457,393.17                          | 8.51  | 861                    | 2.28                                   |
| Total   | 816,426,055.58                         | 100.00  | 37,722                 | 100.00                                 |

 Average:
 21,643.24

 Min:
 692.00

 Max:
 479,000.00







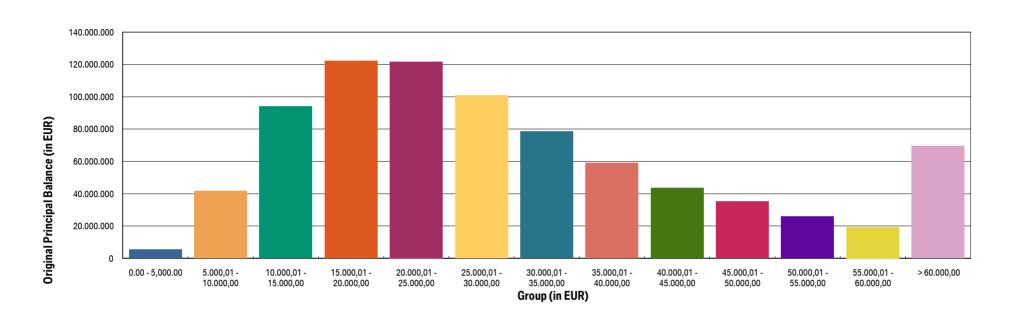


Reporting Date: July 11, 2022 Payment Date: July 20, 2022

Period No.: 26

Monthly Period: June, 2022

Interest Period: June 20, 2022 to July 20, 2022











**Monthly Investor Report** 

Reporting Date: July 11, 2022 Payment Date: July 20, 2022

Period No.: 26

Monthly Period: June, 2022

Interest Period: June 20, 2022 to July 20, 2022

= 30 days

### 12. Aggregate Principal Balance

Initial Portfolio

| Group (in EUR)        | Aggregate Principal Balance<br>(in EUR) | Aggregate Principal Balance<br>(in % of total) | Number<br>of Contracts | Number of Contracts<br>(in % of total) |
|-----------------------|---|--|------------------------|--|
| 0.00 - 5,000.00       | 7,886,650.60                            | 1.04   | 2,311                  | 6.13                                   |
| 5.000,01 - 10.000,00  | 47,220,759.76                           | 6.24   | 6,112                  | 16.20                                  |
| 10.000,01 - 15.000,00 | 97,244,547.15                           | 12.85  | 7,763                  | 20.58                                  |
| 15.000,01 - 20.000,00 | 118,067,966.67                          | 15.60  | 6,782                  | 17.98                                  |
| 20.000,01 - 25.000,00 | 110,171,821.44                          | 14.56  | 4,932                  | 13.07                                  |
| 25.000,01 - 30.000,00 | 91,573,664.01                           | 12.10  | 3,349                  | 8.88                                   |
| 30.000,01 - 35.000,00 | 69,182,280.45                           | 9.14   | 2,142                  | 5.68                                   |
| 35.000,01 - 40.000,00 | 50,210,892.86                           | 6.64   | 1,344                  | 3.56                                   |
| 40.000,01 - 45.000,00 | 41,360,529.81                           | 5.47   | 977                    | 2.59                                   |
| 45.000,01 - 50.000,00 | 27,930,843.02                           | 3.69   | 590                    | 1.56                                   |
| 50.000,01 - 55.000,00 | 22,527,171.84                           | 2.98   | 431                    | 1.14                                   |
| 55.000,01 - 60.000,00 | 14,807,031.59                           | 1.96   | 258                    | 0.68                                   |
| > 60.000,00           | 58,565,831.08                           | 7.74   | 731                    | 1.94                                   |
| Total                 | 756,749,990.28                          | 100.00   | 37,722                 | 100.00                                 |

 Average:
 20,061.24

 Min:
 236.95

 Max:
 431,196.02







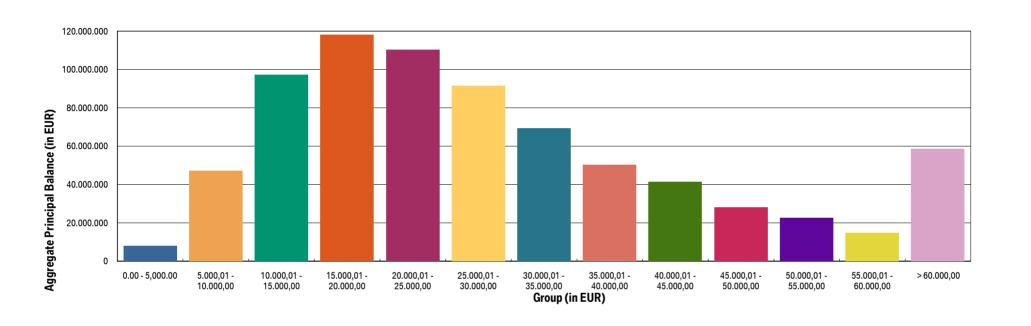


Reporting Date: July 11, 2022 Payment Date: July 20, 2022

Period No.: 26

Monthly Period: June, 2022

Interest Period: June 20, 2022 to July 20, 2022











**Monthly Investor Report** 

Reporting Date: July 11, 2022 Payment Date: July 20, 2022

Period No.: 26

Monthly Period: June, 2022

Interest Period: June 20, 2022 to July 20, 2022

= 30 days

### 13. Aggregate Outstanding Principal Balance

Current Portfolio

| Group (in EUR)        | Aggregate Outstanding<br>Principal Balance<br>(in EUR) | Aggregate Outstanding<br>Principal Balance<br>(in % of total) | Number<br>of Contracts | Number of Contracts<br>(in % of total) |
|-----------------------|--|---|------------------------|--|
| 0.00 - 5,000.00       | 8,256,878.45   | 2.56  | 4,909                  | 21.52                                  |
| 5.000,01 - 10.000,00  | 35,968,046.21  | 11.15   | 4,716                  | 20.68                                  |
| 10.000,01 - 15.000,00 | 56,833,674.84  | 17.62   | 4,588                  | 20.11                                  |
| 15.000,01 - 20.000,00 | 56,977,351.91  | 17.67   | 3,287                  | 14.41                                  |
| 20.000,01 - 25.000,00 | 45,354,979.19  | 14.06   | 2,038                  | 8.94                                   |
| 25.000,01 - 30.000,00 | 33,904,243.93  | 10.51   | 1,245                  | 5.46                                   |
| 30.000,01 - 35.000,00 | 24,369,925.44  | 7.56  | 755                    | 3.31                                   |
| 35.000,01 - 40.000,00 | 17,526,767.29  | 5.43  | 470                    | 2.06                                   |
| 40.000,01 - 45.000,00 | 10,882,401.95  | 3.37  | 256                    | 1.12                                   |
| 45.000,01 - 50.000,00 | 8,451,204.79   | 2.62  | 179                    | 0.78                                   |
| 50.000,01 - 55.000,00 | 5,286,556.10   | 1.64  | 101                    | 0.44                                   |
| 55.000,01 - 60.000,00 | 4,064,733.14   | 1.26  | 71                     | 0.31                                   |
| > 60.000,00           | 14,631,782.22  | 4.54  | 194                    | 0.85                                   |
| Total                 | 322,508,545.46   | 100.00  | 22,809                 | 100.00                                 |

 WA:
 14,139.53

 Min:
 0.00

 Max:
 189,523.82







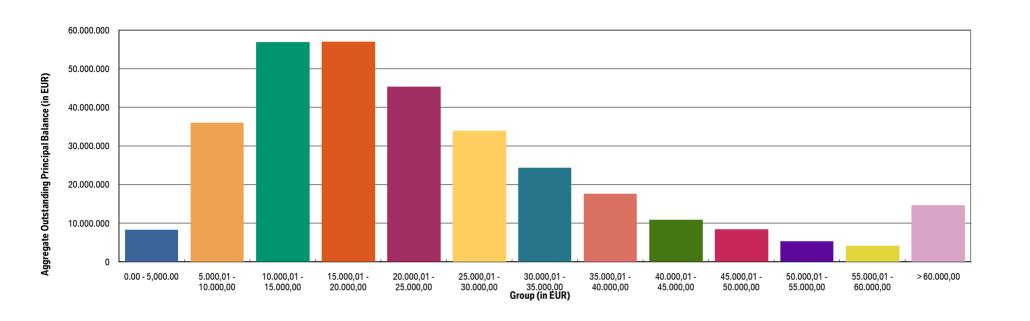


Reporting Date: July 11, 2022 Payment Date: July 20, 2022

Period No.: 26

Monthly Period: June, 2022

Interest Period: June 20, 2022 to July 20, 2022











Reporting Date: July 11, 2022 Payment Date: July 20, 2022

Period No.: 26

Monthly Period: June, 2022

Interest Period: June 20, 2022 to July 20, 2022

= 30 days

### 14. Down Payments

Current Portfolio

| Group (in EUR)        | Aggregate Principal Balance<br>(in EUR) | Aggregate Principal Balance<br>(in % of total) | Number<br>of Contracts | Number of Contracts<br>(in % of total) |
|-----------------------|---|--|------------------------|--|
| No Down Payment       | 80,674,812.01                           | 25.01  | 6,392                  | 28.02                                  |
| <=1000                | 4,913,483.08                            | 1.52   | 456                    | 2.00                                   |
| 1.000,01 - 2.000,00   | 14,897,745.30                           | 4.62   | 1,248                  | 5.47                                   |
| 2.000,01 - 3.000,00   | 20,310,567.53                           | 6.30   | 1,696                  | 7.44                                   |
| 3.000,01 - 4.000,00   | 17,356,182.51                           | 5.38   | 1,472                  | 6.45                                   |
| 4.000,01 - 5.000,00   | 29,220,529.18                           | 9.06   | 2,152                  | 9.43                                   |
| 5.000,01 - 6.000,00   | 16,617,135.43                           | 5.15   | 1,229                  | 5.39                                   |
| 6.000,01 - 7.000,00   | 13,634,422.37                           | 4.23   | 1,010                  | 4.43                                   |
| 7.000,01 - 8.000,00   | 14,116,965.19                           | 4.38   | 973                    | 4.27                                   |
| 8.000,01 - 9.000,00   | 8,570,978.61                            | 2.66   | 568                    | 2.49                                   |
| 9.000,01 - 10.000,00  | 26,870,887.96                           | 8.33   | 1,646                  | 7.22                                   |
| 10.000,01 - 11.000,00 | 5,543,342.40                            | 1.72   | 323                    | 1.42                                   |
| 11.000,01 - 12.000,00 | 8,168,182.99                            | 2.53   | 470                    | 2.06                                   |
| 12.000,01 - 13.000,00 | 5,763,642.27                            | 1.79   | 327                    | 1.43                                   |
| 13.000,01 - 14.000,00 | 5,409,357.36                            | 1.68   | 299                    | 1.31                                   |
| 14.000,01 - 15.000,00 | 12,051,201.50                           | 3.74   | 662                    | 2.90                                   |
| > 15.000,00           | 38,389,109.77                           | 11.90  | 1,886                  | 8.27                                   |
| Total                 | 322,508,545.46                          | 100.00   | 22,809                 | 100.00                                 |

Minimum Down Payment: 32.22

Maximum Down Payment: 110,000.00

Average Down Payment: 5,993.03

Average Down Payment (customers 8,326.43

that made a Down Payment)









**Monthly Investor Report** 

Reporting Date: July 11, 2022 Payment Date: July 20, 2022

Period No.: 26

Monthly Period: June, 2022

Interest Period: June 20, 2022 to July 20, 2022

= 30 days

### 15. Borrower Concentration

Current Portfolio

| Borrower<br>(Top 20) | Aggregate Outstanding<br>Principal Balance<br>(in EUR) | Aggregate Outstanding<br>Principal Balance<br>(in % of total) | Number<br>of Contracts | Number of Contracts<br>(in % of total) |
|----------------------|--|---|------------------------|--|
| 1                    | 265,113.58   | 0.08  | 5                      | 0.02                                   |
| 2                    | 260,306.01   | 0.08  | 7                      | 0.03                                   |
| 3                    | 189,523.82   | 0.06  | 1                      | 0.00                                   |
| 4                    | 173,916.76   | 0.05  | 2                      | 0.01                                   |
| 5                    | 173,559.75   | 0.05  | 1                      | 0.00                                   |
| 6                    | 143,371.48   | 0.04  | 1                      | 0.00                                   |
| 7                    | 139,362.82   | 0.04  | 4                      | 0.02                                   |
| 8                    | 137,032.67   | 0.04  | 5                      | 0.02                                   |
| 9                    | 132,968.13   | 0.04  | 2                      | 0.01                                   |
| 10                   | 128,208.25   | 0.04  | 2                      | 0.01                                   |
| 11                   | 121,822.03   | 0.04  | 5                      | 0.02                                   |
| 12                   | 118,878.87   | 0.04  | 1                      | 0.00                                   |
| 13                   | 118,018.50   | 0.04  | 1                      | 0.00                                   |
| 14                   | 116,190.96   | 0.04  | 1                      | 0.00                                   |
| 15                   | 110,337.75   | 0.03  | 2                      | 0.01                                   |
| 16                   | 108,508.16   | 0.03  | 1                      | 0.00                                   |
| 17                   | 105,629.69   | 0.03  | 2                      | 0.01                                   |
| 18                   | 104,322.71   | 0.03  | 3                      | 0.01                                   |
| 19                   | 103,533.94   | 0.03  | 1                      | 0.00                                   |
| 20                   | 103,496.24   | 0.03  | 3                      | 0.01                                   |
| Total                | 2,854,102.12   | 0.88  | 50                     | 0.22                                   |

| ŀ | Total Portfolio Balance | 322,508,545.46 |
|---|-------------------------|----------------|
|   |                         | ,,             |









Reporting Date: July 11, 2022 Payment Date: July 20, 2022

Period No.: 26

Monthly Period: June, 2022

Interest Period: June 20, 2022 to July 20, 2022

= 30 days

### 16. Geographical Distribution

#### Initial Portfolio

| Post code area   | Aggregate Principal Balance<br>(in EUR) | Aggregate Principal Balance<br>(in % of total) | Number<br>of Contracts | Number of contracts<br>(in % of total) |
|------------------|---|--|------------------------|--|
| post code area 0 | 38,850,001.51                           | 5.13   | 1,901                  | 5.04                                   |
| post code area 1 | 44,833,286.47                           | 5.92   | 2,079                  | 5.51                                   |
| post code area 2 | 66,006,642.23                           | 8.72   | 3,381                  | 8.96                                   |
| post code area 3 | 64,483,561.52                           | 8.52   | 3,393                  | 8.99                                   |
| post code area 4 | 93,951,938.62                           | 12.42  | 4,661                  | 12.36                                  |
| post code area 5 | 93,083,643.97                           | 12.30  | 4,639                  | 12.30                                  |
| post code area 6 | 97,251,597.39                           | 12.85  | 4,794                  | 12.71                                  |
| post code area 7 | 93,531,479.67                           | 12.36  | 4,788                  | 12.69                                  |
| post code area 8 | 101,531,504.39                          | 13.42  | 4,840                  | 12.83                                  |
| post code area 9 | 63,226,334.51                           | 8.35   | 3,246                  | 8.61                                   |
| Total            | 756,749,990.28                          | 100.00   | 37,722                 | 100.00                                 |









Reporting Date: July 11, 2022 Payment Date: July 20, 2022

Period No.: 26

Monthly Period: June, 2022

Interest Period: June 20, 2022 to July 20, 2022

= 30 days

### 16. Geographical Distribution

#### Current Portfolio

| Post code area        | Aggregate Outstanding<br>Principal Balance<br>(in EUR) | Aggregate Outstanding<br>Principal Balance<br>(in % of total) | Number<br>of Contracts | Number of Contracts<br>(in % of total) |
|-----------------------|--|---|------------------------|--|
| post code area 0      | 17,939,059.79  | 5.56  | 1,222                  | 5.36                                   |
| post code area 1      | 19,478,478.27  | 6.04  | 1,277                  | 5.60                                   |
| post code area 2      | 28,203,105.40  | 8.74  | 2,040                  | 8.94                                   |
| post code area 3      | 27,198,065.32  | 8.43  | 2,022                  | 8.86                                   |
| post code area 4      | 39,894,576.79  | 12.37   | 2,854                  | 12.51                                  |
| post code area 5      | 38,572,875.41  | 11.96   | 2,777                  | 12.18                                  |
| post code area 6      | 40,882,799.00  | 12.68   | 2,909                  | 12.75                                  |
| post code area 7      | 40,043,321.09  | 12.42   | 2,830                  | 12.41                                  |
| post code area 8      | 42,177,034.64  | 13.08   | 2,861                  | 12.54                                  |
| post code area 9      | 27,826,166.42  | 8.63  | 1,999                  | 8.76                                   |
| post code area Others | 293,063.33   | 0.09  | 18                     | 0.08                                   |
| Total                 | 322,508,545.46   | 100.00  | 22,809                 | 100.00                                 |







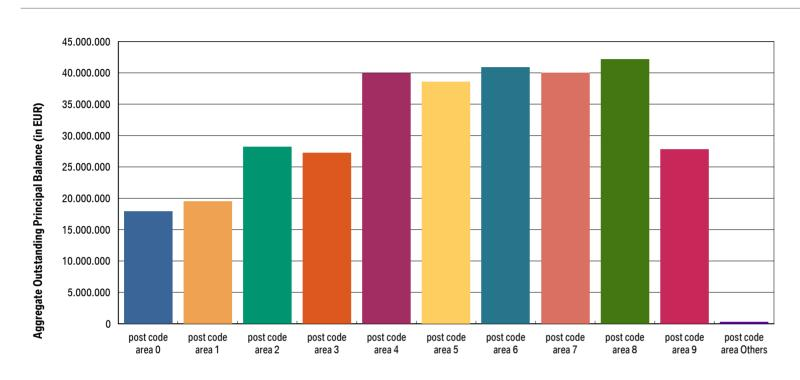


Reporting Date: July 11, 2022 Payment Date: July 20, 2022 26

Period No.:

Monthly Period: June, 2022

Interest Period: June 20, 2022 to July 20, 2022













Reporting Date: July 11, 2022 Payment Date: July 20, 2022

Period No.: 26

Monthly Period: June, 2022

Interest Period: June 20, 2022 to July 20, 2022

= 30 days

### 17. Car Type & Customer Group

#### Initial Portfolio

| Car Type | Aggregate Principal Balance<br>(in EUR) | Aggregate Principal Balance<br>(in % of total) | Number<br>of Contracts | Number of Contracts<br>(in % of total) |
|----------|---|--|------------------------|--|
| New      | 335,116,134.69                          | 44.28  | 11,663                 | 30.92                                  |
| Used     | 421,633,855.59                          | 55.72  | 26,059                 | 69.08                                  |
| Total    | 756,749,990.28                          | 100.00   | 37,722                 | 100.00                                 |

| Customer Group     | Aggregate Principal Balance<br>(in EUR) | Aggregate Principal Balance<br>(in % of total) | Number<br>of Contracts | Number of Contracts<br>(in % of total) |
|--------------------|---|--|------------------------|--|
| Commercial         | 201,230,905.65                          | 26.59  | 6,703                  | 17.77                                  |
| Private Individual | 555,519,084.63                          | 73.41  | 31,019                 | 82.23                                  |
| Total              | 756,749,990.28                          | 100.00   | 37,722                 | 100.00                                 |









Reporting Date: July 11, 2022 Payment Date: July 20, 2022

Period No.: 26

Monthly Period: June, 2022

Interest Period: June 20, 2022 to July 20, 2022

= 30 days

### 17. Car Type & Customer Group

#### Current Portfolio

| Car Type | Aggregate Outstanding<br>Principal Balance<br>(in EUR) | Aggregate Outstanding<br>Principal Balance<br>(in % of total) | Number<br>of Contracts | Number of Contracts<br>(in % of total) |
|----------|--|---|------------------------|--|
| New      | 161,003,500.65   | 49.92   | 7,915                  | 34.70                                  |
| Used     | 161,505,044.81   | 50.08   | 14,894                 | 65.30                                  |
| Total    | 322,508,545.46   | 100.00  | 22,809                 | 100.00                                 |

| Customer Group     | Aggregate Outstanding<br>Principal Balance<br>(in EUR) | Aggregate Outstanding<br>Principal Balance<br>(in % of total) | Number<br>of Contracts | Number of Contracts<br>(in % of total) |
|--------------------|--|---|------------------------|--|
| Commercial         | 87,523,431.19  | 27.14   | 4,127                  | 18.09                                  |
| Private Individual | 234,985,114.27   | 72.86   | 18,682                 | 81.91                                  |
| Total              | 322,508,545.46   | 100.00  | 22,809                 | 100.00                                 |









Reporting Date: July 11, 2022 Payment Date: July 20, 2022

Period No.: 26

Monthly Period: June, 2022

Interest Period: June 20, 2022 to July 20, 2022

= 30 days

### 18. Delinquencies

#### Initial Portfolio

| Days past due | Aggregate Principal Balance<br>(in EUR) | Aggregate Principal Balance<br>(in % of total) | Number<br>of Contracts | Number of Contracts<br>(in % of total) |
|---------------|---|--|------------------------|--|
| 1 - 30        | 0.00                                    | 0.00   | 0                      | 0.00                                   |
| 31 - 60       | 0.00                                    | 0.00   | 0                      | 0.00                                   |
| 61 - 90       | 0.00                                    | 0.00   | 0                      | 0.00                                   |
| 91 - 120      | 0.00                                    | 0.00   | 0                      | 0.00                                   |
| > 120         | 0.00                                    | 0.00   | 0                      | 0.00                                   |
| Total         | 0.00                                    | 0.00   | 0                      | 0.00                                   |

#### **Current Portfolio**

| Days past due | Aggregate Outstanding<br>Principal Balance<br>(in EUR) | Aggregate Outstanding<br>Principal Balance<br>(in % of total) | Number<br>of Contracts | Number of Contracts<br>(in % of total) |
|---------------|--|---|------------------------|--|
| 1 - 30        | 1,952,557.50   | 0.61  | 129                    | 0.57                                   |
| 31 - 60       | 857,696.39   | 0.27  | 38                     | 0.17                                   |
| 61 - 90       | 233,543.68   | 0.07  | 15                     | 0.07                                   |
| 91 - 120      | 81,491.76  | 0.03  | 6                      | 0.03                                   |
| > 120         | 104,306.01   | 0.03  | 11                     | 0.05                                   |
| Total         | 3,229,595.34   | 1.00  | 199                    | 0.87                                   |







Reporting Date: July 11, 2022 Payment Date: July 20, 2022

Period No.: 26

Monthly Period: June, 2022

Interest Period: June 20, 2022 to July 20, 2022

= 30 days

### 18a. Delinquencies Analysis

| Monthly Period | Performing<br>(in EUR) | 31-60 days past due<br>(in EUR) | 61-90 days past due<br>(in EUR) | 91-120 days past due<br>(in EUR) | >120 days past due<br>(in EUR) |
|----------------|------------------------|---------------------------------|---------------------------------|----------------------------------|--------------------------------|
| May - 20       | 740,146,949.11         | 0.00                            | 0.00                            | 0.00                             | 0.00                           |
| June - 20      | 721,601,816.33         | 81,700.12                       | 0.00                            | 0.00                             | 0.00                           |
| July - 20      | 702,612,687.82         | 106,686.13                      | 35,273.11                       | 0.00                             | 0.00                           |
| Aug - 20       | 685,455,355.70         | 361,688.55                      | 19,280.57                       | 35,273.11                        | 0.00                           |
| Sept - 20      | 667,716,114.78         | 438,609.04                      | 13,862.18                       | 19,280.57                        | 35,273.11                      |
| Oct - 20       | 649,487,622.84         | 408,556.54                      | 248,670.34                      | 13,862.18                        | 19,280.57                      |
| Nov - 20       | 633,277,295.15         | 466,919.20                      | 125,202.22                      | 179,324.75                       | 19,280.57                      |
| Dec - 20       | 616,721,711.71         | 423,890.74                      | 159,378.65                      | 146,384.96                       | 194,048.99                     |
| Jan - 21       | 600,408,319.26         | 327,871.44                      | 254,322.36                      | 103,905.97                       | 263,829.04                     |
| Feb - 21       | 584,165,357.73         | 368,512.07                      | 65,093.19                       | 45,394.00                        | 276,428.93                     |
| Mar - 21       | 565,512,841.44         | 530,716.30                      | 183,014.52                      | 118,391.06                       | 193,808.00                     |
| Apr - 21       | 549,388,019.17         | 358,620.58                      | 152,904.24                      | 116,069.33                       | 195,743.64                     |
| May - 21       | 533,126,810.32         | 670,246.41                      | 251,050.24                      | 81,906.87                        | 179,931.35                     |
| June - 21      | 517,248,993.91         | 158,793.08                      | 86,906.27                       | 172,626.42                       | 217,250.93                     |
| July - 21      | 502,076,058.86         | 387,902.89                      | 53,874.55                       | 73,790.78                        | 165,549.74                     |
| Aug - 21       | 487,882,448.83         | 523,483.94                      | 90,296.05                       | 35,459.00                        | 157,837.75                     |
| Sept - 21      | 472,283,391.31         | 352,728.67                      | 242,416.34                      | 44,494.03                        | 106,555.25                     |
| Oct - 21       | 456,362,435.16         | 473,102.60                      | 143,378.45                      | 115,165.90                       | 44,275.68                      |
| Nov - 21       | 440,286,664.48         | 450,825.48                      | 121,943.54                      | 95,274.44                        | 115,165.90                     |
| Dec - 21       | 424,201,447.58         | 508,329.84                      | 111,650.63                      | 41,367.45                        | 203,386.75                     |
| Jan - 22       | 407,524,216.02         | 680,411.77                      | 149,856.88                      | 75,723.11                        | 222,087.20                     |
| Feb - 22       | 389,650,520.19         | 587,126.14                      | 123,717.51                      | 51,678.35                        | 138,866.80                     |
| Mar - 22       | 370,554,425.76         | 736,739.87                      | 229,589.16                      | 135,952.97                       | 79,267.15                      |
| Apr - 22       | 354,510,969.27         | 623,060.52                      | 210,676.81                      | 117,640.21                       | 148,964.74                     |
| May - 22       | 337,847,957.35         | 449,468.28                      | 168,441.53                      | 70,812.56                        | 110,631.37                     |
| June - 22      | 321,231,507.62         | 857,696.39                      | 233,543.68                      | 81,491.76                        | 104,306.01                     |









Reporting Date: July 11, 2022 Payment Date: July 20, 2022

Period No.: 26

Monthly Period: June, 2022

Interest Period: June 20, 2022 to July 20, 2022

= 30 days

### 19. Seasoning

Initial Portfolio

| Group<br>(in months) | Aggregate Principal Balance<br>(in EUR) | Aggregate Principal Balance<br>(in % of total) | Number<br>of Contracts | Number of Contracts<br>(in % of total) |
|----------------------|---|--|------------------------|--|
| <= 6                 | 556,910,313.05                          | 73.59  | 26,186                 | 69.42                                  |
| > 6 - <= 12          | 145,292,998.53                          | 19.20  | 8,164                  | 21.64                                  |
| > 12 - <= 24         | 54,546,678.70                           | 7.21   | 3,372                  | 8.94                                   |
| > 24 - <= 36         | 0.00                                    | 0.00   | 0                      | 0.00                                   |
| > 36 - <= 42         | 0.00                                    | 0.00   | 0                      | 0.00                                   |
| > 42 - <= 48         | 0.00                                    | 0.00   | 0                      | 0.00                                   |
| > 48 - <= 53         | 0.00                                    | 0.00   | 0                      | 0.00                                   |
| > 53                 | 0.00                                    | 0.00   | 0                      | 0.00                                   |
| Total                | 756,749,990.28                          | 100.00   | 37,722                 | 100.00                                 |

WA Seasoning (in months): 5.81
Min (in months): 2.00
Max (in months): 15.00









**Monthly Investor Report** 

Reporting Date: July 11, 2022 Payment Date: July 20, 2022

Period No.: 26

Monthly Period: June, 2022

Interest Period: June 20, 2022 to July 20, 2022

= 30 days

### 19. Seasoning

Current Portfolio

| Group<br>(in months) | Aggregate Outstanding<br>Principal Balance<br>(in EUR) | Aggregate Outstanding<br>Principal Balance<br>(in % of total) | Number<br>of Contracts | Number of Contracts<br>(in % of total) |
|----------------------|--|---|------------------------|--|
| <= 6                 | 0.00   | 0.00  | 0                      | 0.00                                   |
| > 6 - <= 12          | 0.00   | 0.00  | 0                      | 0.00                                   |
| > 12 - <= 24         | 0.00   | 0.00  | 0                      | 0.00                                   |
| > 24 - <= 36         | 299,154,060.65   | 92.76   | 20,396                 | 89.42                                  |
| > 36 - <= 42         | 23,354,484.81  | 7.24  | 2,413                  | 10.58                                  |
| > 42 - <= 48         | 0.00   | 0.00  | 0                      | 0.00                                   |
| > 48 - <= 53         | 0.00   | 0.00  | 0                      | 0.00                                   |
| > 53                 | 0.00   | 0.00  | 0                      | 0.00                                   |
| Total                | 322,508,545.46   | 100.00  | 22,809                 | 100.00                                 |

WA Seasoning (in months): 31.15
Min (in months): 28.00
Max (in months): 41.00









### **Monthly Investor Report**

Reporting Date: July 11, 2022 Payment Date: July 20, 2022

Period No.: 26

Monthly Period: June, 2022

Interest Period: June 20, 2022 to July 20, 2022

= 30 days

### 20. Remaining Term

#### **Initial Portfolio**

| Group<br>(in months) | Aggregate Principal Balance<br>(in EUR) | Aggregate Principal Balance<br>(in % of total) | Number<br>of Contracts | Number of Contracts<br>(in % of total) |
|----------------------|---|--|------------------------|--|
| <= 6                 | 201,572.62                              | 0.03   | 94                     | 0.25                                   |
| > 6 - <= 12          | 4,391,327.43                            | 0.58   | 762                    | 2.02                                   |
| > 12 - <= 24         | 70,971,230.05                           | 9.38   | 5,717                  | 15.16                                  |
| > 24 - <= 36         | 315,095,332.69                          | 41.64  | 15,804                 | 41.90                                  |
| > 36 - <= 42         | 45,678,105.76                           | 6.04   | 2,266                  | 6.01                                   |
| > 42 - <= 48         | 106,127,537.84                          | 14.02  | 4,747                  | 12.58                                  |
| > 48 - <= 53         | 38,957,331.30                           | 5.15   | 1,628                  | 4.32                                   |
| > 53                 | 175,327,552.59                          | 23.17  | 6,704                  | 17.77                                  |
| Total                | 756,749,990.28                          | 100.00   | 37,722                 | 100.00                                 |

WA Remaining Term (in months): 39.31
Min (in months): 3.00
Max (in months): 60.00









### **Monthly Investor Report**

Reporting Date: July 11, 2022 Payment Date: July 20, 2022

Period No.: 26

Monthly Period: June, 2022

Interest Period: June 20, 2022 to July 20, 2022

= 30 days

### 20. Remaining Term

Current Portfolio

| Group<br>(in months) | Aggregate Outstanding<br>Principal Balance<br>(in EUR) | Aggregate Outstanding<br>Principal Balance<br>(in % of total) | Number<br>of Contracts | Number of Contracts<br>(in % of total) |
|----------------------|--|---|------------------------|--|
| <= 6                 | 85,994,387.47  | 26.66   | 8,672                  | 38.02                                  |
| > 6 - <= 12          | 52,725,515.06  | 16.35   | 3,690                  | 16.18                                  |
| > 12 - <= 24         | 78,773,827.14  | 24.43   | 5,057                  | 22.17                                  |
| > 24 - <= 36         | 105,014,815.79   | 32.56   | 5,390                  | 23.63                                  |
| > 36 - <= 42         | 0.00   | 0.00  | 0                      | 0.00                                   |
| > 42 - <= 48         | 0.00   | 0.00  | 0                      | 0.00                                   |
| > 48 - <= 53         | 0.00   | 0.00  | 0                      | 0.00                                   |
| > 53                 | 0.00   | 0.00  | 0                      | 0.00                                   |
| Total                | 322,508,545.46   | 100.00  | 22,809                 | 100.00                                 |

WA Remaining Term (in months): 16.67
Min (in months): 0.00
Max (in months): 34.00









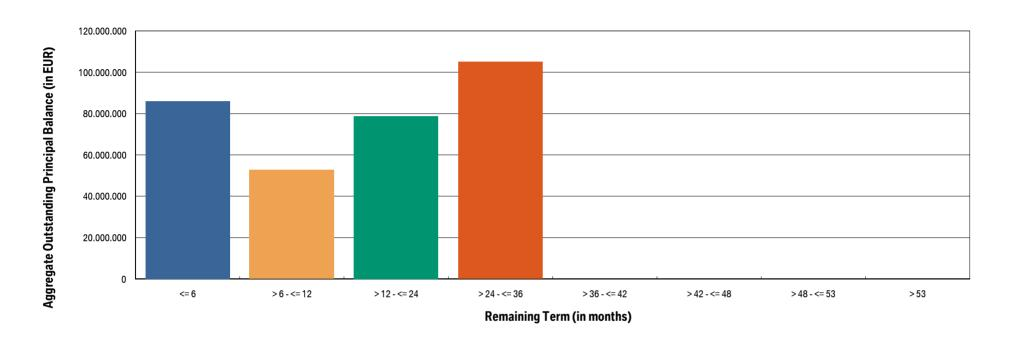
**Monthly Investor Report** 

Reporting Date: July 11, 2022 Payment Date: July 20, 2022

Period No.: 26

Monthly Period: June, 2022

Interest Period: June 20, 2022 to July 20, 2022











**Monthly Investor Report** 

Reporting Date: July 11, 2022 Payment Date: July 20, 2022

Period No.: 26

Monthly Period: June, 2022

Interest Period: June 20, 2022 to July 20, 2022

= 30 days

#### 21. Original Term

Initial Portfolio

| Group<br>(in months) | Aggregate Principal Balance<br>(in EUR) | Aggregate Principal Balance<br>(in % of total) | Number<br>of Contracts | Number of Contracts<br>(in % of total) |
|----------------------|---|--|------------------------|--|
| <= 6                 | 0.00                                    | 0.00   | 0                      | 0.00                                   |
| > 6 - <= 12          | 546,875.52                              | 0.07   | 201                    | 0.53                                   |
| > 12 - <= 24         | 35,448,344.86                           | 4.68   | 3,671                  | 9.73                                   |
| > 24 - <= 36         | 339,574,369.69                          | 44.87  | 17,623                 | 46.72                                  |
| > 36 - <= 42         | 4,975,210.35                            | 0.66   | 319                    | 0.85                                   |
| > 42 - <= 48         | 137,182,258.92                          | 18.13  | 6,473                  | 17.16                                  |
| > 48 - <= 53         | 471,148.34                              | 0.06   | 26                     | 0.07                                   |
| > 53                 | 238,551,782.60                          | 31.52  | 9,409                  | 24.94                                  |
| Total                | 756,749,990.28                          | 100.00   | 37,722                 | 100.00                                 |

WA Original Term (in months): 45.11
Min (in months): 10.00
Max (in months): 72.00









#### **Monthly Investor Report**

Reporting Date: July 11, 2022 Payment Date: July 20, 2022

Period No.: 26

Monthly Period: June, 2022

Interest Period: June 20, 2022 to July 20, 2022

= 30 days

#### 21. Original Term

Current Portfolio

| Group<br>(in months) | Aggregate Outstanding<br>Principal Balance<br>(in EUR) | Aggregate Outstanding<br>Principal Balance<br>(in % of total) | Number<br>of Contracts | Number of Contracts<br>(in % of total) |
|----------------------|--|---|------------------------|--|
| <= 6                 | 0.00   | 0.00  | 0                      | 0.00                                   |
| > 6 - <= 12          | 0.00   | 0.00  | 0                      | 0.00                                   |
| > 12 - <= 24         | 40,689.01  | 0.01  | 29                     | 0.13                                   |
| > 24 - <= 36         | 127,296,513.25   | 39.47   | 10,837                 | 47.51                                  |
| > 36 - <= 42         | 2,070,680.62   | 0.64  | 230                    | 1.01                                   |
| > 42 - <= 48         | 67,940,160.60  | 21.07   | 4,799                  | 21.04                                  |
| > 48 - <= 53         | 180,969.09   | 0.06  | 18                     | 0.08                                   |
| > 53                 | 124,979,532.89   | 38.75   | 6,896                  | 30.23                                  |
| Total                | 322,508,545.46   | 100.00  | 22,809                 | 100.00                                 |

WA Original Term (in months): 47.83
Min (in months): 24.00
Max (in months): 72.00







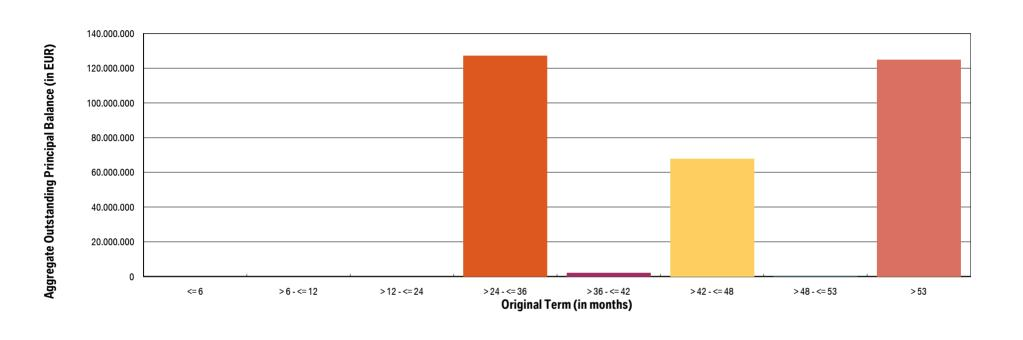


Reporting Date: July 11, 2022 Payment Date: July 20, 2022

Period No.: 26

Monthly Period: June, 2022

Interest Period: June 20, 2022 to July 20, 2022











**Monthly Investor Report** 

Reporting Date: July 11, 2022 Payment Date: July 20, 2022

Period No.: 26

Monthly Period: June, 2022

Interest Period: June 20, 2022 to July 20, 2022

= 30 days

#### 22. Vehicle Class

Initial Portfolio

| Group                                    | Aggregate Principal Balance<br>(in EUR) | Aggregate Principal Balance<br>(in % of total) | Number<br>of Contracts | Number of Contracts<br>(in % of total) |
|--|---|--|------------------------|--|
| BMW 1 Series                             | 81,155,731.24                           | 10.72  | 5,849                  | 15.51                                  |
| BMW 2 Series                             | 71,886,124.85                           | 9.50   | 3,619                  | 9.59                                   |
| BMW 3 Series                             | 79,744,521.82                           | 10.54  | 4,363                  | 11.57                                  |
| BMW 4 Series                             | 38,571,273.34                           | 5.10   | 1,479                  | 3.92                                   |
| BMW 5 Series                             | 78,362,132.65                           | 10.36  | 3,328                  | 8.82                                   |
| BMW 6 Series                             | 7,578,626.86                            | 1.00   | 225                    | 0.60                                   |
| BMW 7 Series                             | 10,686,781.25                           | 1.41   | 306                    | 0.81                                   |
| BMW 8 Series                             | 5,236,824.78                            | 0.69   | 60                     | 0.16                                   |
| BMW X1 Series                            | 59,974,674.85                           | 7.93   | 3,086                  | 8.18                                   |
| BMW X2 Series                            | 11,803,094.62                           | 1.56   | 424                    | 1.12                                   |
| BMW X3 Series                            | 57,049,166.87                           | 7.54   | 2,131                  | 5.65                                   |
| BMW X4 Series                            | 19,362,123.87                           | 2.56   | 598                    | 1.59                                   |
| BMW X5 Series                            | 50,884,586.13                           | 6.72   | 1,324                  | 3.51                                   |
| BMW X6 Series                            | 12,816,775.25                           | 1.69   | 342                    | 0.91                                   |
| BMW X7 Series                            | 4,930,197.20                            | 0.65   | 62                     | 0.16                                   |
| BMW Z Series                             | 10,848,458.06                           | 1.43   | 385                    | 1.02                                   |
| BMWi Series                              | 6,755,491.79                            | 0.89   | 267                    | 0.71                                   |
| MINI                                     | 96,136,863.83                           | 12.70  | 6,100                  | 16.17                                  |
| Non BMW Group Models (incl. Motorcycles) | 34,176,626.66                           | 4.52   | 1,867                  | 4.95                                   |
| Other BMW Group (incl. Motorcycles)      | 18,789,914.36                           | 2.48   | 1,907                  | 5.06                                   |
| Total                                    | 756,749,990.28                          | 100.00   | 37,722                 | 100.00                                 |









**Monthly Investor Report** 

Reporting Date: July 11, 2022 Payment Date: July 20, 2022

Period No.: 26

Monthly Period: June, 2022

Interest Period: June 20, 2022 to July 20, 2022

= 30 days

#### 22. Vehicle Class

| Group                                    | Aggregate Outstanding<br>Principal Balance<br>(in EUR) | Aggregate Outstanding<br>Principal Balance<br>(in % of total) | Number<br>of Contracts | Number of Contracts<br>(in % of total) |
|--|--|---|------------------------|--|
| BMW 1 Series                             | 32,240,110.80  | 10.00   | 3,451                  | 15.13                                  |
| BMW 2 Series                             | 30,189,400.45  | 9.36  | 2,259                  | 9.90                                   |
| BMW 3 Series                             | 32,670,723.64  | 10.13   | 2,518                  | 11.04                                  |
| BMW 4 Series                             | 15,291,677.21  | 4.74  | 880                    | 3.86                                   |
| BMW 5 Series                             | 32,895,542.63  | 10.20   | 1,958                  | 8.58                                   |
| BMW 6 Series                             | 2,806,890.85   | 0.87  | 123                    | 0.54                                   |
| BMW 7 Series                             | 4,193,694.96   | 1.30  | 165                    | 0.72                                   |
| BMW 8 Series                             | 2,750,077.89   | 0.85  | 42                     | 0.18                                   |
| BMW X1 Series                            | 28,229,829.89  | 8.75  | 2,016                  | 8.84                                   |
| BMW X2 Series                            | 6,169,503.30   | 1.91  | 295                    | 1.29                                   |
| BMW X3 Series                            | 26,525,162.76  | 8.22  | 1,356                  | 5.95                                   |
| BMW X4 Series                            | 8,684,306.00   | 2.69  | 384                    | 1.68                                   |
| BMW X5 Series                            | 22,881,562.46  | 7.09  | 829                    | 3.63                                   |
| BMW X6 Series                            | 5,399,362.33   | 1.67  | 196                    | 0.86                                   |
| BMW X7 Series                            | 2,336,938.91   | 0.72  | 42                     | 0.18                                   |
| BMW Z Series                             | 4,996,154.88   | 1.55  | 225                    | 0.99                                   |
| BMWi Series                              | 3,215,984.82   | 1.00  | 178                    | 0.78                                   |
| MINI                                     | 42,326,929.69  | 13.12   | 3,918                  | 17.18                                  |
| Non BMW Group Models (incl. Motorcycles) | 13,898,455.13  | 4.31  | 1,079                  | 4.73                                   |
| Other BMW Group (incl. Motorcycles)      | 4,806,236.86   | 1.49  | 895                    | 3.92                                   |
| Total                                    | 322,508,545.46   | 100.00  | 22,809                 | 100.00                                 |









Reporting Date: July 11, 2022 Payment Date: July 20, 2022

Period No.: 26

Monthly Period: June, 2022

Interest Period: June 20, 2022 to July 20, 2022

= 30 days

#### 23. Payment Type

#### Initial Portfolio:

| Group        | Aggregate Principal Balance<br>(in EUR) | Aggregate Principal Balance<br>(in % of total) | Number<br>of Contracts | Number of Contracts<br>(in % of total) |
|--------------|---|--|------------------------|--|
| Direct debit | 755,724,731.49                          | 99.86  | 37,679                 | 99.89                                  |
| Self payment | 1,025,258.79                            | 0.14   | 43                     | 0.11                                   |
| Total        | 756,749,990.28                          | 100.00   | 37,722                 | 100.00                                 |

| Group        | Aggregate Outstanding<br>Principal Balance<br>(in EUR) | Aggregate Outstanding<br>Principal Balance<br>(in % of total) | Number<br>of Contracts | Number of Contracts<br>(in % of total) |
|--------------|--|---|------------------------|--|
| Direct debit | 319,954,100.30   | 99.21   | 22,635                 | 99.24                                  |
| Self payment | 2,554,445.16   | 0.79  | 174                    | 0.76                                   |
| Total        | 322,508,545.46   | 100.00  | 22,809                 | 100.00                                 |









### **Monthly Investor Report**

Reporting Date: July 11, 2022 Payment Date: July 20, 2022

Period No.: 26

Monthly Period: June, 2022

Interest Period: June 20, 2022 to July 20, 2022

= 30 days

#### 24. Interest Rates

|   |                | Weighted Average Nominal Interest Rate (in %) |
|---|----------------|---|
| Aggregate Principal Balance (Initial)   | 756,749,990.28 | 3.32  |
| Aggregate Outstanding Principal Balance | 322,508,545.46 | 3.29  |









**Monthly Investor Report** 

Reporting Date: July 11, 2022 Payment Date: July 20, 2022

Period No.: 26

Monthly Period: June, 2022

Interest Period: June 20, 2022 to July 20, 2022

= 30 days

#### 25. Credit Type

#### Initial Portfolio

| Credit Type           | Aggregate Principal Balance<br>(in EUR) | Aggregate Principal Balance<br>(in % of total) | Number<br>of Contracts | Number of Contracts<br>(in % of total) |
|-----------------------|---|--|------------------------|--|
| Balloon               | 747,953,979.62                          | 98.84  | 36,385                 | 96.46                                  |
| Equal Instalment Loan | 8,796,010.66                            | 1.16   | 1,337                  | 3.54                                   |
| Total                 | 756,749,990.28                          | 100.00   | 37,722                 | 100.00                                 |

| Credit Type           | Aggregate Outstanding<br>Principal Balance<br>(in EUR) | Aggregate Outstanding<br>Principal Balance<br>(in % of total) | Number<br>of Contracts | Number of Contracts<br>(in % of total) |
|-----------------------|--|---|------------------------|--|
| Balloon               | 321,168,847.79   | 99.58   | 22,373                 | 98.09                                  |
| Equal Instalment Loan | 1,339,697.67   | 0.42  | 436                    | 1.91                                   |
| Total                 | 322,508,545.46   | 100.00  | 22,809                 | 100.00                                 |









Reporting Date: July 11, 2022 Payment Date: July 20, 2022

Period No.: 26

Monthly Period: June, 2022

Interest Period: June 20, 2022 to July 20, 2022

= 30 days

#### 26. Contracts per Customer

#### Initial Portfolio

| Group  | Aggregate Principal Balance<br>(in EUR) | Aggregate Principal Balance<br>(in % of total) | Number<br>of Contracts | Number of Contracts<br>(in % of total) |
|--------|---|--|------------------------|--|
| 1      | 724,380,586.58                          | 95.72  | 36,591                 | 97.00                                  |
| 2 - 4  | 26,859,922.86                           | 3.55   | 952                    | 2.52                                   |
| 5 - 7  | 3,218,258.38                            | 0.43   | 89                     | 0.24                                   |
| 8 - 10 | 326,566.45                              | 0.04   | 26                     | 0.07                                   |
| >10    | 1,964,656.01                            | 0.26   | 64                     | 0.17                                   |
| Total  | 756,749,990.28                          | 100.00   | 37,722                 | 100.00                                 |

| Group  | Aggregate Principal Balance<br>(in EUR) | Aggregate Principal Balance<br>(in % of total) | Number<br>of Contracts | Number of Contracts<br>(in % of total) |
|--------|---|--|------------------------|--|
| 1      | 313,496,561.31                          | 97.21  | 22,365                 | 98.05                                  |
| 2 - 4  | 8,071,747.46                            | 2.50   | 401                    | 1.76                                   |
| 5 - 7  | 808,437.89                              | 0.25   | 27                     | 0.12                                   |
| 8 - 10 | 131,798.80                              | 0.04   | 16                     | 0.07                                   |
| > 10   | 0.00                                    | 0.00   | 0                      | 0.00                                   |
| Total  | 322,508,545.46                          | 100.00   | 22,809                 | 100.00                                 |









Reporting Date: July 11, 2022 Payment Date: July 20, 2022 26

Period No.:

June, 2022 Monthly Period:

Interest Period: June 20, 2022 to July 20, 2022

= 30 days

#### 27. Amortisation

Initial Portfolio

| Initial Portfolio | D                          |
|-------------------|----------------------------|
| Period            | Principal Balance (in EUR) |
|                   | 756,749,990.28             |
| 1                 | 747,284,150.21             |
| 2                 | 737,791,273.70             |
| 3                 | 728,264,986.54             |
| 4                 | 718,711,535.81             |
| 5                 | 709,130,456.80             |
| 6                 | 699,537,583.26             |
| 7                 | 689,921,537.42             |
| 8                 | 680,279,765.60             |
| 9                 | 670,377,327.40             |
| 10                | 660,211,792.26             |
| 11                | 649,963,053.12             |
| 12                | 639,845,968.29             |
| 13                | 629,719,269.72             |
| 14                | 619,491,825.35             |
| 15                | 609,576,998.09             |
| 16                | 599,601,717.70             |
| 17                | 589,644,361.50             |
| 18                | 577,535,834.69             |
| 19                | 565,480,782.53             |
| 20                | 553,402,724.33             |
| 21                | 539,097,447.91             |
| 22                | 522,150,647.75             |
| 23                | 505,899,957.67             |
| 24                | 490,470,791.84             |
| 25                | 474,407,402.05             |
| 26                | 458,142,852.87             |
| 27                | 442,825,967.72             |
| 28                | 427,600,260.77             |
| 29                | 415,485,297.93             |
| 30                | 380,019,947.98             |

| Period | Principal Balance in EUR | Reduction in EUR |
|--------|--------------------------|------------------|
|        | 322,508,545.46           |                  |
| 1      | 310,484,619.31           | 12,023,926.15    |
| 2      | 300,187,006.07           | 10,297,613.24    |
| 3      | 291,980,963.67           | 8,206,042.40     |
| 4      | 267,636,928.77           | 24,344,034.90    |
| 5      | 239,887,705.68           | 27,749,223.09    |
| 6      | 214,127,782.04           | 25,759,923.64    |
| 7      | 189,472,828.81           | 24,654,953.23    |
| 8      | 169,369,872.71           | 20,102,956.10    |
| 9      | 164,723,183.98           | 4,646,688.73     |
| 10     | 160,332,548.71           | 4,390,635.27     |
| 11     | 155,501,733.71           | 4,830,815.00     |
| 12     | 150,949,102.03           | 4,552,631.68     |
| 13     | 146,338,982.08           | 4,610,119.95     |
| 14     | 141,663,771.12           | 4,675,210.96     |
| 15     | 137,652,529.27           | 4,011,241.85     |
| 16     | 127,703,248.15           | 9,949,281.12     |
| 17     | 117,796,266.19           | 9,906,981.96     |
| 18     | 107,739,747.12           | 10,056,519.07    |
| 19     | 98,704,148.17            | 9,035,598.95     |
| 20     | 87,919,538.46            | 10,784,609.71    |
| 21     | 83,130,992.89            | 4,788,545.57     |
| 22     | 79,235,326.35            | 3,895,666.54     |
| 23     | 75,302,189.35            | 3,933,137.00     |
| 24     | 70,920,941.80            | 4,381,247.55     |
| 25     | 66,807,863.47            | 4,113,078.33     |
| 26     | 62,830,597.70            | 3,977,265.77     |
| 27     | 59,781,061.73            | 3,049,535.97     |
| 28     | 47,168,727.69            | 12,612,334.04    |
| 29     | 34,710,871.57            | 12,457,856.12    |
| 30     | 21,755,713.26            | 12,955,158.31    |









Reporting Date: July 11, 2022 Payment Date: July 20, 2022

Period No.: 26

Monthly Period: June, 2022

Interest Period: June 20, 2022 to July 20, 2022

= 30 days

#### 27. Amortisation

Initial Portfolio

| IIIIII FUI IIUIIU |                            |
|-------------------|----------------------------|
| Period            | Principal Balance (in EUR) |
| 31                | 340,159,419.42             |
| 32                | 303,483,138.49             |
| 33                | 269,153,961.86             |
| 34                | 240,139,443.71             |
| 35                | 233,332,615.30             |
| 36                | 226,972,057.57             |
| 37                | 219,949,590.01             |
| 38                | 213,498,160.86             |
| 39                | 206,981,816.24             |
| 40                | 200,393,388.75             |
| 41                | 194,596,293.22             |
| 42                | 180,889,998.88             |
| 43                | 167,116,177.88             |
| 44                | 153,183,310.70             |
| 45                | 140,387,024.45             |
| 46                | 125,235,883.79             |
| 47                | 118,472,482.67             |
| 48                | 112,603,579.13             |
| 49                | 106,724,904.66             |
| 50                | 100,357,831.84             |
| 51                | 94,395,480.90              |
| 52                | 88,701,913.00              |
| 53                | 84,191,051.06              |
| 54                | 66,340,359.61              |
| 55                | 48,581,532.40              |
| 56                | 30,608,549.97              |
| 57                | 15,138,249.31              |
| 58                | 4,297.72                   |
| 59                | 1,886.86                   |
| 60                | 0.00                       |

| Period | Principal Balance in EUR | Reduction in EUR |
|--------|--------------------------|------------------|
| 31     | 10,655,551.71            | 11,100,161.55    |
| 32     | 767.18                   | 10,654,784.53    |
| 33     | 355.45                   | 411.73           |
| 34     | 0.00                     | 355.45           |
| 35     | 0.00                     | 0.00             |
| 36     | 0.00                     | 0.00             |
| 37     | 0.00                     | 0.00             |
| 38     | 0.00                     | 0.00             |
| 39     | 0.00                     | 0.00             |
| 40     | 0.00                     | 0.00             |
| 41     | 0.00                     | 0.00             |
| 42     | 0.00                     | 0.00             |
| 43     | 0.00                     | 0.00             |
| 44     | 0.00                     | 0.00             |
| 45     | 0.00                     | 0.00             |
| 46     | 0.00                     | 0.00             |
| 47     | 0.00                     | 0.00             |
| 48     | 0.00                     | 0.00             |
| 49     | 0.00                     | 0.00             |
| 50     | 0.00                     | 0.00             |
| 51     | 0.00                     | 0.00             |
| 52     | 0.00                     | 0.00             |
| 53     | 0.00                     | 0.00             |
| 54     | 0.00                     | 0.00             |
| 55     | 0.00                     | 0.00             |
| 56     | 0.00                     | 0.00             |
| 57     | 0.00                     | 0.00             |
| 58     | 0.00                     | 0.00             |
| 59     | 0.00                     | 0.00             |
| 60     | 0.00                     | 0.00             |









#### **Monthly Investor Report**

#### 28. Priority of Payments

#### All values in EUR

| Available Distribution Amount | + | 20,848,724.90 |
|-------------------------------|---|---------------|
| Taxes                         | - | 0.00          |
| Trustee Payment               | - | 0.00          |
| Senior Expenses               | - | 17,860.47     |
| Swap Net Payment              | - | 331.49        |
| Class A Interest              | - | 42,672.00     |
| Class B Interest              | - | 47,293.18     |
| Cash Reserve                  | - | 3,790,000.00  |
| Principal Class A             | - | 16,950,567.76 |
| Principal Class B             | - | 0.00          |
| Swap Termination Event        | - | 0.00          |
| Subordinated Loan Interest    | - | 0.00          |
| Subordinated Loan Principal   | - | 0.00          |
| Seller                        | - | 0.00          |

Reporting Date: July 11, 2022 Payment Date: July 20, 2022

Period No.: 26

Monthly Period: June, 2022

Interest Period: June 20, 2022 to July 20, 2022









Reporting Date: July 11, 2022 Payment Date: July 20, 2022

Period No.: 26

Monthly Period: June, 2022

Interest Period: June 20, 2022 to July 20, 2022

= 30 days

#### 29. Transaction Costs

| Cost Category (in EUR)           | Class A      | Class B      | Subordinated Loan | Total        |
|----------------------------------|--------------|--------------|-------------------|--------------|
| Senior Expenses                  |              |              |                   | 0.00         |
| Interest accrued for the Period  | 42,672.00    | 47,293.18    | 4,756.45          | 94,721.63    |
| Interest payments for the Period | 42,672.00    | 47,293.18    | 0.00              | 89,965.18    |
| Cumulative Interest Payments     | 1,598,856.00 | 1,235,887.88 | 0.00              | 2,834,743.88 |
| Unpaid Interest for the Period   | 0.00         | 0.00         | 4,756.45          | 4,756.45     |
| Cumulative Unpaid Interest       | 0.00         | 0.00         | 119,976.66        | 119,976.66   |









Reporting Date: July 11, 2022 Payment Date: July 20, 2022

Period No.: 26

Monthly Period: June, 2022

Interest Period: June 20, 2022 to July 20, 2022

= 30 days

#### 30. Ratings

|                         | Fitch | S&P | Moodys | DBRS |
|-------------------------|-------|-----|--------|------|
| Notes - current ratings |       |     |        |      |
| Class A                 | AAA   | N/A | Aaa    | N/A  |
| Class B                 | N/A   | N/A | N/A    | N/A  |

|                              |                                  |            | Fitch | S&P | Moodys | DBRS   | Trigger Breached |
|------------------------------|----------------------------------|------------|-------|-----|--------|--------|------------------|
| <b>Transaction Parties -</b> | current ratings                  |            |       |     |        |        |                  |
|                              | BMW AG                           | long term  | N/A   | Α   | A2     | A high | no               |
|                              |                                  | short term | N/A   | A-1 | P-1    | N/A    | no               |
| Issuer Account Bank:         | The Bank of New York Mellon      | long term  | AA+   | N/A | Aa1    | N/A    | no               |
|                              |                                  | short term | F1+   | N/A | P-1    | N/A    | no               |
| Swap Provider:               | Skandinaviska Enskilda Banken AB | long term  | AA    | N/A | Aa3    | N/A    | no               |
|                              |                                  | short term | F1+   | N/A | P-1    | N/A    | no               |

|                       |                                  |  | Fitch | S&P | Moodys | DBRS |
|-----------------------|----------------------------------|--|-------|-----|--------|------|
| Transaction Parties - | required ratings                 | <u>.                                      </u> |       |     |        |      |
|                       | BMW AG                           | long term                                      | BBB   | N/A | Baa1   | N/A  |
|                       |                                  | short term                                     | F2    | N/A | P-2    | N/A  |
| Issuer Account Bank:  | The Bank of New York Mellon      | long term                                      | Α     | N/A | A2     | N/A  |
|                       |                                  | short term                                     | F1    | N/A | P-1    | N/A  |
| Swap Provider:        | Skandinaviska Enskilda Banken AB | long term                                      | Α     | N/A | Baa1   | N/A  |
|                       |                                  | short term                                     | F1    | N/A | N/A    | N/A  |









## **Monthly Investor Report**

#### 31. Swap Counterparty Data

| Swap Counterparty Data     |   |
|----------------------------|---|
| Swap counterparty provider | Skandinaviska Enskilda Banken AB (publ) |
| Swap termination event     | No                                      |

| Swap Data   |                                   |
|---|-----------------------------------|
| Swap type   | Fixed floating interest rate swap |
| Notional amount (in EUR)                              | 248,620,257.49                    |
| Fixed rate (in %)                                     | -0.4924                           |
| Floating rate (Euribor in %)                          | -0.4940                           |
| Net swap payments (in EUR)<br>(- from SPV / + to SPV) | -331.49                           |

Reporting Date: July 11, 2022 Payment Date: July 20, 2022

Period No.: 26

Monthly Period: June, 2022

Interest Period: June 20, 2022 to July 20, 2022