

Monthly Investor Report - March 2024









Monthly Investor Report

Index

- 1. Contact Information
- 2. Reporting Contact Details
- 3. Counterparty History
- 4. Overview Dates
- 5. Portfolio Information
- 6. Replenishment Fund / Reserves
- 7. Performance Data
- 8. Defaulted Amount & Recovery Amount
- 8.a Defaulted Amount & Recovery Amount -Lease Level Data
- 8.b Defaulted Amount & Recovery Amount -Lease Level Data (Out of Deal)
- 9. Outstanding Notes Balance
- 10. Initial Aggregate Lease Balance
- 10.a Initial Aggregate Lease Balance (Graph)
- 11. Aggregate Discounted Lease Balance
- 11.a Aggregate Discounted Lease Balance (Graph)
- 12. Lessee Concentration
- 13. Geographical Distribution
- 13.a Geographical Distribution (Graph)
- 14. Object Type
- 15. Fuel Type
- 16. Delinguencies
- 16.a. Delinquency Analysis
- 17. Seasoning
- 17.a Seasoning (Graph)
- 18. Remaining Term
- 18.a Remaining Term (Graph)
- 19. Original Term
- 19.a Original Term (Graph)
- 20. Vehicle Class
- 21. Payment Type
- 22. Contracts per Lessee
- 23. Amortisation
- 24. Priority of Payments
- 25. Transaction Costs
- 26. Ratings
- 27. Swap Information

Reporting Date: Apr 11, 2024 Payment Date: Apr 22, 2024

Period No.: 18 Monthly Period: Mar, 2024

Interest Period: Mar 20, 2024 to Apr 22, 2024

= 33 days



Issuer:







Bavarian Sky S.A., Compartment German Auto Leases 7

Monthly Investor Report

wontiny nivestor Report

1. Contact Information

Bavarian Sky S.A.

Acting in respect of its Compartment German Auto Leases 7

287-289 route d'Arlon L-1150 Luxembourg

Grand Duchy of Luxembourg

Attn.: The Directors

LU-BavarianSky@intertrustgroup.com

+352 26 56 31 71

Corporate Administrator: Intertrust (Luxembourg) S.àr.l.

28 Boulevard F.W. Raiffeisen

L-2411 Luxembourg

Luxembourg

Attn.: BUO - Capital Markets

LU-BavarianSky@intertrustgroup.com

+352 26 44 91

Originator/Servicer: BMW Bank GmbH

Lilienthalallee 26 80939 Munich Germany

Attn.: ABS Servicing Team abs.bmwgroup@bmw.de

Calculation Agent: The Bank of New York Mellon

160 Queen Victoria Street

EC4V 4LA London United Kingdom

Attn.: BNYM Structured Finance Team 8

BNYM.Structured.Finance.Team.8@bnymellon.com

Reporting Date: Apr 11, 2024 Payment Date: Apr 22, 2024

Period No.: 18 Monthly Period: Mar, 2024

Interest Period: Mar 20, 2024 to Apr 22, 2024

= 33 days



Paying Agent:







Bavarian Sky S.A., Compartment German Auto Leases 7

Monthly Investor Report

1. Contact Information

The Bank of New York Mellon

160 Queen Victoria Street

EC4V 4LA London **United Kingdom**

Attn.: BNYM Structured Finance Team 8

BNYM.Structured.Finance.Team.8@bnymellon.com

Reporting Date:

Payment Date:

Monthly Period:

Interest Period:

Period No.:

Apr 11, 2024

Apr 22, 2024

Mar 20, 2024 to Apr 22, 2024

Mar, 2024

= 33 days

18

The Bank of New York Mellon **Issuer Account Bank:**

Friedrich-Ebert-Anlage 49, Messeturm

60327 Frankfurt am Main

Germany

Attn.: BNYM Structured Finance Team 8

BNYM.Structured.Finance.Team.8@bnymellon.com

Trustee: BNY MELLON CORPORATE TRUSTEE SERVICES LIMITED

160 Queen Victoria Street

EC4V 4AL London **United Kingdom**

Attn.: BNYM Structured Finance Team 8

BNYM.Structured.Finance.Team.8@bnymellon.com

Data Trustee: The Bank of New York Mellon

Friedrich-Ebert-Anlage 49, Messeturm

60327 Frankfurt am Main

Germany

Attn.: BNYM Structured Finance Team 8

BNYM.Structured.Finance.Team.8@bnymellon.com









Monthly Investor Report

1. Contact Information

Swap Counterparty:

DZ BANK AG

Deutsche Zentral-Genossenschaftsbank 60265 Frankfurt am Main Germany confirmations.otcderivatives@dzbank.de Reporting Date: Apr 11, 2024 Payment Date: Apr 22, 2024

Period No.: 18 Monthly Period: Mar, 2024

Interest Period: Mar 20, 2024 to Apr 22, 2024

= 33 days









Monthly Investor Report

2. Reporting Contact Details

Contact for Investor Reporting:

BMW Bank GmbH

Lilienthalallee 26 80939 Munich Germany

Attn.: BMW Bank - ABS Servicing Team

abs.bmwgroup@bmw.de +49-89-382-42480/-53070 Reporting Date: Apr 11, 2024 Payment Date: Apr 22, 2024

Period No.: 18 Monthly Period: Mar, 2024

Interest Period: Mar 20, 2024 to Apr 22, 2024

= 33 days









Period No.: 18 Monthly Period: Mar, 2024

Reporting Date:

Payment Date:

Interest Period: Mar 20, 2024 to Apr 22, 2024

= 33 days

Apr 11, 2024

Apr 22, 2024

3. Counterparty History

Replacement Party to be added if applicable









Reporting Date: Apr 11, 2024 Payment Date: Apr 22, 2024

Period No.: 18 Monthly Period: Mar

Interest Period:

Mar, 2024 Mar 20, 2024 to Apr 22, 2024

= 33 days

4. Overview Dates

Initial Cut-Off Date: Issue Date:	Sept 30, 2022 Oct 20, 2022	Revolving Period End Date (including): Legal Maturity Date:	Oct 20, 2023 Oct 21, 2030
Reporting Date:	Apr 11, 2024		
Investor Reporting Date:	Apr 18, 2024		
Interest Determination Date:	Mar 18, 2024		
Reporting Frequency:	monthly		
Monthly Period No.:	18	(since Issue Date)	
Payment Date:	Apr 22, 2024		
Next Payment Date:	May 21, 2024		
Monthly Period:	Mar 01, 2024 unt	il Mar 31, 2024	









Monthly Investor Report

Reporting Date: Apr 11, 2024 Payment Date: Apr 22, 2024

Period No.: 18 Monthly Period: Mar, 2024

Interest Period: Mar 20, 2024 to Apr 22, 2024

= 33 days

5. Portfolio Information

current period prior period

Outstanding receivables (in EUR)	Aggregate Discounted Lease Balance	Aggregate Discounted Lease Balance
Beginning of period	622,061,094.13	663,816,766.40
Scheduled Principal payments	38,292,392.91	39,008,378.19
Repurchases* principal Repurchases* number of contracts	2,802,408.01 1,446	2,478,034.27 1,143
Total principal collections	41,094,800.92	41,486,412.46
Total interest collections	3,078,951.63	3,288,151.66
Unpaid Interest	13,275.24	14,360.66
Defaulted Amounts	180,766.40	283,620.47
Recoveries	4,083.17	8,102.18
Additional Lease Receivables amount	0.00	0.00
End of Period	580,798,802.05	622,061,094.13
Current repurchase rate (annualised)	5.27%	4.39%

Repurchases include all contracts repurchased due to early terminations or financial changes









6. Replenishment Fund / Reserves

Replenishment Fund	in EUR
Outstanding replenishment fund beginning of period	0.00
Interest on replenishment fund - previous period	0.00
Additional Lease Receivables	0.00
Outstanding replenishment fund end of period	0.00

Cash Reserve	in % in	EUR
Outstanding cash reserve beginning of period	7,598,00	0.00
Interest on cash reserve - previous period		0.00
Required cash reserve	7,598,00	0.00
Outstanding cash reserve end of period	7,598,00	0.00

Reporting Date: Apr 11, 2024 Payment Date: Apr 22, 2024

Period No.: 18 Monthly Period: Mar, 2024

Interest Period: Mar 20, 2024 to Apr 22, 2024

= 33 days









Reporting Date: Apr 11, 2024 Payment Date: Apr 22, 2024

Period No.: 18 Monthly Period: Mar, 2024

Interest Period: Mar 20, 2024 to Apr 22, 2024

= 33 days

6. Replenishment Fund / Reserves (Cont')

Additional Reserves Triggers*											
Reserves	Current ratio	Trigger		Required Rating BMW AG							
				Fitch	S&P	Moody's	DBRS				
Commingling Reserve	N/A	N/A	Long Term	BBB	BBB	N/A	N/A	no			
Tax Reserve	N/A	N/A	Short Term Long Term	F2 N/A	N/A BBB	N/A N/A	N/A N/A	no			

Additional Reserves	in EUR
Outstanding Commingling Reserve end of period	0.00
Outstanding Tax Reserve end of period	0.00

^{*} Breach of this trigger in conjunction with any other event as set out in the Servicing Agreement and/or the Lease Receivables Purchase Agreement will oblige BMW Bank GmbH to post additional cash collateral. The Reserves will be adjusted on a monthly basis and shall be deposited in the Issuer Account and exclusively reserved to cover risks.









Monthly Investor Report

Reporting Date: Apr 11, 2024 Payment Date: Apr 22, 2024

Period No.: 18 Monthly Period: Mar, 2024

Interest Period: Mar 20, 2024 to Apr 22, 2024

= 33 days

7. Performance Data

Aggregate outstanding notes balance

 Beginning of period in EUR
 613,905,878.96

 End of period in EUR
 571,282,254.04

Ratios	in EUR	in %	
31- 60 days past due			
31- 60 days past due period before previous period	619,029.21	0.09	
31- 60 days past due previous period	808,270.70	0.13	
31- 60 days past due current period	970,510.23	0.17	
61- 90 days past due			
61-90 days past due period before previous period	573,173.82	0.09	
61- 90 days past due previous period	470,993.01	0.08	
61-90 days past due current period	487,278.14	0.08	

Performance data		
Number of contracts being 31 - 60 days delinquent	105	
Number of contracts being 61 - 90 days delinquent	49	
Balance in EUR of contracts being 31 - 60 days delinquent	970,510.23	
Balance in EUR of contracts being 61 - 90 days delinquent	487,278.14	
Defaulted amounts in EUR	180,766.40	
Cumulative defaulted amounts in EUR	2,973,992.71	
Recoveries in EUR	4,083.17	
Cumulative recoveries in EUR	52,674.82	









Reporting Date: Apr 11, 2024 Payment Date: Apr 22, 2024

Period No.: 18

Monthly Period: Mar, 2024 Interest Period: Mar 20, 2024 to Apr 22, 2024

= 33 days

8. Defaulted Amount & Recovery Amount

Collection Period		Number of Defaulted Agreements in Collection Period	Defaulted Amount in Collection Period	Aggregate Defaulted Amount Since Initial Cut-Off Date	Number of Tolerance Write-Off's*	Tolerance Write-Off Amount*	Aggregate Tolerance Write-Off Amount Since Initial Cut-Off Date *	Purchased Amount of New Receiveables	Aggregate Amount of Purchased Receivables	Cum. Default Ratio (in % of Aggr. Amount of Purch. Rec.)	Recovery	Recovery Total	Recovery Total (in % of Aggr. Defaulted Amount)
Sept - 22	1	0	n/a	n/a	n/a	n/a	n/a	844,199,946.02	844,199,946.02	n/a	n/a	n/a	n/a
Oct - 22	2	0	0.00	0.00	0	0.00	0.00	38,904,759.93	883,104,705.95	0.00%	0.00	0.00	0.00%
Nov - 22	3	0	0.00	0.00	0	0.00	0.00	40,498,482.59	923,603,188.54	0.00%	0.00	0.00	0.00%
Dec - 22	4	44	37.32	37.32	44	37.32	37.32	41,108,803.28	964,711,991.82	0.00%	0.00	0.00	0.00%
Jan - 23	5	55	4,994.25	5,031.57	33	57.80	95.12	41,238,155.17	1,005,950,146.99	0.00%	0.00	0.00	0.00%
Feb - 23	6	43	59,791.48	64,823.05	21	32.84	127.96	41,349,977.44	1,047,300,124.43	0.01%	0.00	0.00	0.00%
Mar - 23	7	51	97,777.00	162,600.05	32	38.11	166.07	41,971,248.29	1,089,271,372.72	0.01%	0.00	0.00	0.00%
Apr - 23	8	65	59,239.39	221,839.44	21	20.53	186.60	41,449,591.15	1,130,720,963.87	0.02%	1,576.14	1,576.14	0.71%
May - 23	9	43	217,190.13	439,029.57	14	3.66	190.26	42,194,729.15	1,172,915,693.02	0.04%	1,502.57	3,078.71	0.70%
June - 23	10	55	196,483.21	635,512.78	35	26.47	216.73	43,261,566.70	1,216,177,259.72	0.05%	215.19	3,293.90	0.52%
July - 23	11	52	241,426.09	876,938.87	22	0.22	216.95	43,091,358.86	1,259,268,618.58	0.07%	538.70	3,832.60	0.44%
Aug - 23	12	58	389,553.13	1,266,492.00	14	0.14	217.09	43,560,741.07	1,302,829,359.65	0.10%	4,618.84	8,451.44	0.67%
Sept - 23	13	53	238,619.94	1,505,111.94	23	10.20	227.29	44,072,682.55	1,346,902,042.20	0.11%	1,839.04	10,290.48	0.68%
Oct - 23	14	59	264,244.08	1,769,356.02	20	0.20	227.49	0.00	1,346,902,042.20	0.13%	3,154.45	13,444.93	0.76%
Nov - 23	15	65	298,174.10	2,067,530.12	22	9.94	237.43	0.00	1,346,902,042.20	0.15%	11,150.93	24,595.86	1.19%
Dec - 23	16	85	231,684.98	2,299,215.10	58	6.32	243.75	0.00	1,346,902,042.20	0.17%	2,539.80	27,135.66	1.18%
Jan - 24	17	42	210,390.74	2,509,605.84	7	0.07	243.82	0.00	1,346,902,042.20	0.19%	13,353.81	40,489.47	1.61%
Feb - 24	18	87	283,620.47	2,793,226.31	50	202.14	445.96	0.00	1,346,902,042.20	0.21%	8,102.18	48,591.65	1.74%
Mar - 24	19	32	180,766.40	2,973,992.71	10	0.10	446.06	0.00	1,346,902,042.20	0.22%	4,083.17	52,674.82	1.77%

^{*} tolerance write-off amount <=10 EUR









Reporting Date: Apr 11, 2024 Payment Date: Apr 22, 2024

Period No.: 18 Monthly Period: Mar, 2024

Interest Period: Mar 20, 2024 to Apr 22, 2024

= 33 days

8a. Defaulted Amount & Recovery Amount - Lease Level Data*

	Month / Year of Default	Month / Year of Lease Origination	Discounted Lease Balance (Initial)	Discounted Lease Balance at Default **	Recovery (Current Period)	Recovery Total	Discounted Lease Balance End of Period	Net Loss in %	Vehicle Type (New / Used)	Vehicle Class	Customer Type	Out of Deal (Month / Year)
197	Jan - 24	Aug - 20	7,693.63	3,789.43	0.00	0.00	3,789.43	49.25%	New	X5 Series	Commercial	
198	Jan - 24	Mar - 21	7,289.62	3,699.20	0.00	0.00	3,699.20	50.75%	New	X1 Series	Commercial	
199	Jan - 24	July - 21	8,111.32	6,168.06	0.00	0.00	6,168.06	76.04%	New	X1 Series	Commercial	
200	Jan - 24	Aug - 21	5,130.15	3,157.17	0.00	0.00	3,157.17	61.54%	New	X2 Series	Private Individual	
201	Jan - 24	Aug - 21	3,829.25	2,280.90	0.00	0.00	2,280.90	59.57%	New	MINI Hatch	Private Individual	
202	Jan - 24	Aug - 21	9,379.58	5,355.57	0.00	0.00	5,355.57	57.10%	New	3 Series	Commercial	
203	Jan - 24	Aug - 21	3,796.18	1,247.23	209.24	418.48	828.75	21.83%	New	1 Series	Private Individual	
204	Jan - 24	Dec - 21	7,136.17	5,196.77	0.00	0.00	5,196.77	72.82%	New	MINI Hatch	Commercial	
205	Jan - 24	Dec - 21	18,803.20	10,419.01	0.00	0.00	10,419.01	55.41%	New	X5 Series	Commercial	
206	Jan - 24	Feb - 22	11,460.03	7,247.06	0.00	0.00	7,247.06	63.24%	New	MINI Hatch	Commercial	
207	Jan - 24	Apr - 22	14,579.56	10,714.56	0.00	0.00	10,714.56	73.49%	New	X3 Series	Commercial	
208	Jan - 24	Apr - 22	20,795.57	16,066.54	0.00	0.00	16,066.54	77.26%	New	2 Series	Commercial	
209	Jan - 24	May - 22	18,687.89	16,829.53	0.00	0.00	16,829.53	90.06%	New	2 Series	Commercial	
210	Jan - 24	May - 22	32,581.10	23,065.83	0.00	0.00	23,065.83	70.80%	New	X5 Series	Commercial	
211	Jan - 24	June - 22	21,037.12	15,296.09	0.00	0.00	15,296.09	72.71%	New	X1 Series	Commercial	
212	Jan - 24	July - 22	7,020.11	3,522.66	0.00	0.00	3,522.66	50.18%	New	i3 Series	Commercial	
213	Jan - 24	July - 22	14,615.14	12,316.15	0.00	0.00	12,316.15	84.27%	New	X1 Series	Commercial	
214	Jan - 24	Sept - 22	3,352.65	2,557.38	0.00	0.00	2,557.38	76.28%	New	i3 Series	Commercial	
215	Jan - 24	Oct - 22	13,322.05	12,460.57	0.00	0.00	12,460.57	93.53%	Used	5 Series	Commercial	
216	Jan - 24	Oct - 22	1,934.73	1,619.69	253.49	253.49	1,366.20	70.61%	New	i3 Series	Commercial	
217	Jan - 24	Dec - 22	8,160.79	8,121.33	0.00	0.00	8,121.33	99.52%	New	MINI Hatch	Private Individual	
218	Jan - 24	Dec - 22	29,524.97	28,780.41	0.00	0.00	28,780.41	97.48%	New	iX	Commercial	
219	Feb - 24	July - 21	22,645.52	15,726.06	0.00	0.00	15,726.06	69.44%	New	X6 Series	Commercial	
220	Feb - 24	Sept - 21	7,352.10	2,292.18	342.00	342.00	1,950.18	26.53%	New	i3 Series	Commercial	
221	Feb - 24	Oct - 21	4,541.23	1,975.06	0.00	0.00	1,975.06	43.49%	New	X1 Series	Commercial	
222	Feb - 24	Nov - 21	6,717.31	5,631.29	0.00	0.00	5,631.29	83.83%	New	5 Series	Private Individual	
223	Feb - 24	Nov - 21	5,888.39	3,192.48	0.00	0.00	3,192.48	54.22%	New	1 Series	Commercial	
224	Feb - 24	Jan - 22	34,024.83	25,811.51	0.00	0.00	25,811.51	75.86%	New	X3 Series	Commercial	
225	Feb - 24	Jan - 22	15,013.97	9,512.50	0.00	0.00	9,512.50	63.36%	New	3 Series	Commercial	
226	Feb - 24	May - 22	7,330.62	4,252.68	0.00	0.00	4,252.68	58.01%	New	1 Series	Commercial	
227	Feb - 24	May - 22	7,395.09	4,824.22	0.00	0.00	4,824.22	65.24%	New	1 Series	Commercial	
228	Feb - 24	June - 22	7,395.39	4,824.41	0.00	0.00	4,824.41	65.24%	New	1 Series	Commercial	









Reporting Date: Apr 11, 2024
Payment Date: Apr 22, 2024

Period No.: 18 Monthly Period: Mar, 2024

Interest Period:

Mar 20, 2024 to Apr 22, 2024

= 33 days

8a. Defaulted Amount & Recovery Amount - Lease Level Data*

	Month / Year of Default	Month / Year of Lease Origination	Discounted Lease Balance (Initial)	Discounted Lease Balance at Default **	Recovery (Current Period)	Recovery Total	Discounted Lease Balance End of Period	Net Loss in %	Vehicle Type (New / Used)	Vehicle Class	Customer Type	Out of Deal (Month / Year)
229	Feb - 24	June - 22	26,150.05	21,297.27	0.00	0.00	21,297.27	81.44%	New	X3 Series	Commercial	
230	Feb - 24	June - 22	7,269.05	2,604.82	610.84	610.84	1,993.98	27.43%	New	3 Series	Commercial	
231	Feb - 24	July - 22	15,875.17	11,083.41	0.00	0.00	11,083.41	69.82%	New	3 Series	Commercial	
232	Feb - 24	Aug - 22	8,027.61	5,434.49	0.00	0.00	5,434.49	67.70%	New	1 Series	Commercial	
233	Feb - 24	Aug - 22	8,027.61	4,921.00	0.00	0.00	4,921.00	61.30%	New	1 Series	Commercial	
234	Feb - 24	Aug - 22	13,884.87	10,523.67	0.00	0.00	10,523.67	75.79%	New	2 Series	Commercial	
235	Feb - 24	Sept - 22	48,866.42	47,044.01	0.00	0.00	47,044.01	96.27%	New	5 Series	Commercial	
236	Feb - 24	Oct - 22	10,241.76	9,684.13	0.00	0.00	9,684.13	94.56%	New	2 Series	Private Individual	
237	Feb - 24	Feb - 23	13,773.49	12,876.95	0.00	0.00	12,876.95	93.49%	New	MINI Hatch	Commercial	
238	Feb - 24	Mar - 23	57,609.83	55,934.76	0.00	0.00	55,934.76	97.09%	New	X7 Series	Commercial	
239	Mar - 24	Feb - 21	25,188.81	19,066.37	0.00	0.00	19,066.37	75.69%	New	X6 Series	Commercial	
240	Mar - 24	Apr - 21	23,616.02	14,937.31	0.00	0.00	14,937.31	63.25%	New	X5 Series	Commercial	
241	Mar - 24	Feb - 22	13,704.85	8,799.49	0.00	0.00	8,799.49	64.21%	New	X3 Series	Commercial	
242	Mar - 24	Feb - 22	33,465.01	22,961.47	0.00	0.00	22,961.47	68.61%	New	7 Series	Commercial	
243	Mar - 24	Apr - 22	43,107.23	32,545.58	0.00	0.00	32,545.58	75.50%	New	X7 Series	Commercial	
244	Mar - 24	May - 22	9,438.28	7,629.37	0.00	0.00	7,629.37	80.83%	New	i3 Series	Commercial	
245	Mar - 24	May - 22	7,330.62	4,270.18	0.00	0.00	4,270.18	58.25%	New	1 Series	Commercial	
246	Mar - 24	June - 22	25,698.50	17,883.36	0.00	0.00	17,883.36	69.59%	New	X5 Series	Commercial	-
247	Mar - 24	Sept - 22	43,759.91	32,531.53	0.00	0.00	32,531.53	74.34%	New	iX	Commercial	
248	Mar - 24	Nov - 22	21,936.57	17,341.64	0.00	0.00	17,341.64	79.05%	New	X2 Series	Commercial	

*Applicable only if leases have defaulted. Does not include defaulted amounts less than 10 EUR.

^{**}This amount mostly includes proceeds from vehicle sale.









Monthly Investor Report

Reporting Date: Apr 11, 2024 Payment Date: Apr 22, 2024

Period No.: 18 Monthly Period: Mai

Monthly Period: Mar, 2024 Interest Period: Mar 20, 2024 to Apr 22, 2024

= 33 days

8b. Defaulted Amount & Recovery Amount - Lease Level Data* (Out of Deal)

	Month / Year of Default	Month / Year of Lease Origination	Discounted Lease Balance (Initial)	Discounted Lease Balance at Default **	Recovery (Current Period)	Recovery Total	Discounted Lease Balance End of Period	Net Loss in %	Vehicle Type (New / Used)	Vehicle Class	Customer Type	Out of Deal (Month / Year)
209	Mar - 24	Feb - 21	2,887.44	26.68	0.00	0.00	26.68	0.92%	New	5 Series	Commercial	Mar - 24
211	Mar - 24	May - 21	3,542.29	247.31	0.00	0.00	247.31	6.98%	New	MINI Hatch	Private Individual	Mar - 24

^{*} Applicable only if leases have defaulted. Does not include defaulted amounts less than 10 EUR.

^{**} This amount mostly includes proceeds from vehicle sale.

^{***} Only contracts of the current reporting period and the previous period are displayed.









Monthly Investor Report

Reporting Date: Apr 11, 2024 Payment Date: Apr 22, 2024

Payment Date: Apr 22, 20 Period No.: 18

Period No.: 18 Monthly Period: Mar, 2024

Interest Period: Mar 20, 2024 to Apr 22, 2024

= 33 days

9. Outstanding Notes Balance

1. Note Balance	All Notes	Class A		Class B
Initial Note Information				
ISIN code		XS2537249	786	XS2537250792
Currency		EUR		EUR
Legal final maturity		Oct 2030	0	Oct 2030
Rating (Fitch Moody's S&P DBRS)		AAA I N/A I AA/	A I N/A	N/A N/A N/A N/A
Initial notes aggregate principal outstanding balance	844,200,000.00	780,000,00		64,200,000.00
Nominal amount per note (in EUR)		100,000.0	00	100,000.00
Initial number of notes per class (in EUR)		7,800		642
Current Note Information				
Notes aggregate principal outstanding balance - BoP (in EUR)	613,905,878.96	549,705,87	8.96	64,200,000.00
Available distribution amount (in EUR)	52,622,289.11			
Additional purchase price	0.00			
Redemption per class (in EUR)		42,623,624	1.92	0.00
Redemption per note (in EUR)		5,464.57	7	0.00
Notes aggregate principal outstanding balance - EoP (in EUR)	571,282,254.04	507,082,25	4.04	64,200,000.00
Current pool factor		0.65		1.00
2. Payments to Investor per Note		Class A	l	Class B
Interest Type		Floating Ra	ate	Fixed Rate
Reference Rate		1M_EURIB	OR	NONE
Actual Interest Rate		3.855%	1	NONE
Spread		0.500%)	0.00%
Coupon		4.355%	1	3.50%
Day count fraction		Actual/36		Actual/360
Interest days		33 days		33 days
Principal outstanding per note in EUR - BoP		70,475.1		100,000.00
Principal repayment per note in EUR		5,464.5		0.00
Principal outstanding per note in EUR - EoP		65,010.5		100,000.00
Interest payment per Note in EUR		281.34		320.83
3.Credit Enhancement	Initial Period	Initial CE	Current Period	Current CE
Class A	780,000,000.00	8.50%	507,082,254.04	14.00%
Class B	64,200,000.00	0.90%	64,200,000.00	2.95%
Cash Reserve (+ Overcollateralisation)	7,598,000.00	-	17,114,548.01	-

BMW Bank GmbH complies with the retention requirement of a material net economic interest in accordance with article 6 of the Securitisation Regulation. A minimum of 5.0% of the net economic interest will be retained on an ongoing basis in form of retention of the Class B Notes and Subordinated Loan.









Reporting Date: Apr 11, 2024 Payment Date: Apr 22, 2024

Period No.: 18

Monthly Period: Mar, 2024 Interest Period: Mar 20, 2024 to Apr 22, 2024

= 33 days

9. Outstanding Notes Balance (Cont')

Clean-up Call Option

If the current aggregate discounted outstanding lease balance is less than 10.00% of the initial aggregate discounted outstanding lease balance on the issue date or if all outstanding Class A notes are repaid in full, the seller will have the option under the lease receivables purchase agreement to demand from the issuer the resale of all outstanding purchased lease receivables.

Current aggregate discounted outstanding lease balance at end of period

580,798,802.05

Clean-up option exercisable

No









Reporting Date: Apr 11, 2024
Payment Date: Apr 22, 2024

Period No.: 18

Monthly Period: Mar, 2024 Interest Period: Mar 20, 2024 to Apr 22, 2024

= 33 days

10. Initial Aggregate Lease Balance

Initial Portfolio

Group in EUR	Initial Aggregate Lease	Initial Aggregate Lease	Number of	Number of
	Balance in EUR	Balance in %	Contracts	Contracts in %
0,00 - 5.000,00	32,967,542.37	2.15%	9,588	9.35%
5.000,01 - 10.000,00	228,436,321.86	14.92%	29,626	28.88%
10.000,01 - 15.000,00	301,822,579.42	19.72%	24,612	23.99%
15.000,01 - 20.000,00	258,718,779.33	16.90%	14,965	14.59%
20.000,01 - 25.000,00	206,479,359.97	13.49%	9,256	9.02%
25.000,01 - 30.000,00	159,218,187.05	10.40%	5,830	5.68%
30.000,01 - 35.000,00	112,097,138.34	7.32%	3,479	3.39%
35.000,01 - 40.000,00	83,099,729.43	5.43%	2,231	2.17%
40.000,01 - 45.000,00	53,811,580.80	3.52%	1,273	1.24%
45.000,01 - 50.000,00	35,392,002.56	2.31%	750	0.73%
50.000,01 - 55.000,00	20,473,446.00	1.34%	392	0.38%
55.000,01 - 60.000,00	13,686,984.59	0.89%	239	0.23%
> 60.000,00	24,633,477.56	1.61%	353	0.34%
Total	1,530,837,129.28	100.00%	102,594	100.00%

WA: 14,921.31 MIN: 203.10 MAX: 114,724.80









Reporting Date: Apr 11, 2024
Payment Date: Apr 22, 2024

Period No.: 18 Monthly Period: Mai

Monthly Period: Mar, 2024 Interest Period: Mar 20, 2024 to Apr 22, 2024

= 33 days

10. Initial Aggregate Lease Balance (Cont')

Current Portfolio:

Group in EUR	Initial Aggregate Lease Balance in EUR		Number of Contracts	Number of Contracts in %
< 0,00	0.00	0.00%	0	0.00%
0,00 - 5.000,00	22,988,766.71	1.43%	6,558	6.70%
5.000,01 - 10.000,00	190,257,843.71	11.81%	24,315	24.85%
10.000,01 - 15.000,00	293,815,518.41	18.24%	23,892	24.42%
15.000,01 - 20.000,00	262,875,391.01	16.32%	15,192	15.53%
20.000,01 - 25.000,00	229,434,224.70	14.24%	10,262	10.49%
25.000,01 - 30.000,00	191,412,457.72	11.88%	7,008	7.16%
30.000,01 - 35.000,00	137,185,938.26	8.52%	4,256	4.35%
35.000,01 - 40.000,00	101,095,439.74	6.28%	2,713	2.77%
40.000,01 - 45.000,00	62,427,198.55	3.87%	1,476	1.51%
45.000,01 - 50.000,00	43,593,223.94	2.71%	924	0.94%
50.000,01 - 55.000,00	25,097,663.76	1.56%	480	0.49%
55.000,01 - 60.000,00	18,029,148.75	1.12%	315	0.32%
> 60.000,00	32,840,361.90	2.04%	462	0.47%
Total	1,611,053,177.16	100.00%	97,853	100.00%

WA: 16,464.01 MIN: 594.96 MAX: 128,609.76









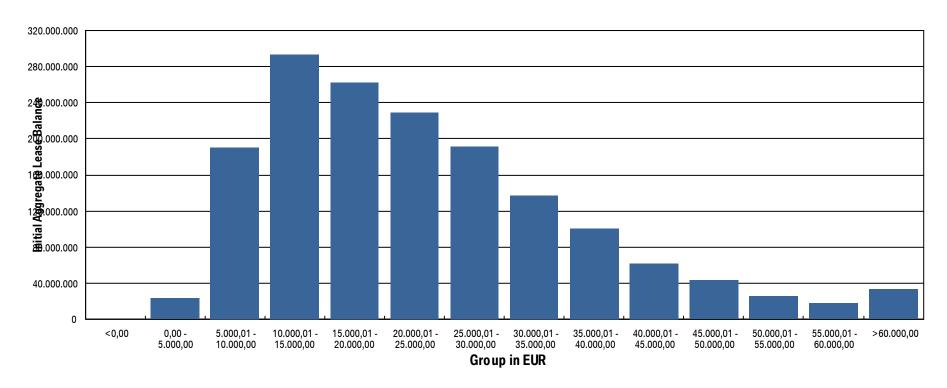
Reporting Date: Apr 11, 2024 Payment Date: Apr 22, 2024

Period No.: 18 Monthly Period: Mar, 2024

Interest Period: Mar 20, 2024 to Apr 22, 2024

= 33 days

10.a Initial Aggregate Lease Balance (Graph)











Reporting Date: Apr 11, 2024 Payment Date: Apr 22, 2024

Period No.: 18 Monthly Period: Mai

Monthly Period: Mar, 2024 Interest Period: Mar 20, 2024 to Apr 22, 2024

= 33 days

11. Aggregate Discounted Lease Balance

Initial Portfolio

Group in EUR	Current Aggregate Discounted Lease Balance in EUR	Current Aggregate Discounted Lease Balance in %	Number of Contracts	Number of Contracts in %
0,00 - 5.000,00	108,283,159.49	12.83%	42,874	41.79%
5.000,01 - 10.000,00	216,986,392.10	25.70%	30,097	29.34%
10.000,01 - 15.000,00	176,598,241.67	20.92%	14,446	14.08%
15.000,01 - 20.000,00	125,061,945.56	14.81%	7,242	7.06%
20.000,01 - 25.000,00	86,101,374.31	10.20%	3,872	3.77%
25.000,01 - 30.000,00	54,259,768.34	6.43%	1,991	1.94%
30.000,01 - 35.000,00	34,063,798.58	4.04%	1,057	1.03%
35.000,01 - 40.000,00	19,139,401.15	2.27%	515	0.50%
40.000,01 - 45.000,00	10,032,716.93	1.19%	238	0.23%
45.000,01 - 50.000,00	6,091,283.84	0.72%	129	0.13%
50.000,01 - 55.000,00	3,651,611.24	0.43%	70	0.07%
55.000,01 - 60.000,00	2,075,119.63	0.25%	36	0.04%
> 60.000,00	1,855,133.18	0.22%	27	0.03%
Total	844,199,946.02	100.00%	102,594	100.00%

WA: 8,228.55 MIN: 14.55 MAX: 84,639.53









Reporting Date: Apr 11, 2024 Payment Date: Apr 22, 2024

Period No.: 18 Monthly Period: Mar

Monthly Period: Mar, 2024 Interest Period: Mar 20, 2024 to Apr 22, 2024

= 33 days

11. Aggregate Discounted Lease Balance (Cont')

Current Portfolio:

55.000,01 - 60.000,00 > 60.000,00 Total	680,901.50 839,719.42		12 12 97,853	0.01% 0.01% 100.00 %
50.000,01 - 55.000,00	1,034,957.71	0.18%	20	0.02%
45.000,01 - 50.000,00	1,910,694.92	0.33%	41	0.04%
40.000,01 - 45.000,00	2,687,482.18	0.46%	64	0.07%
35.000,01 - 40.000,00	4,990,600.62	0.86%	134	0.14%
30.000,01 - 35.000,00	10,035,703.32	1.73%	311	0.32%
25.000,01 - 30.000,00	19,706,256.90	3.39%	729	0.74%
20.000,01 - 25.000,00	41,015,454.08	7.06%	1,853	1.89%
15.000,01 - 20.000,00	73,706,620.90	12.69%	4,306	4.40%
10.000,01 - 15.000,00	126,943,820.85	21.86%	10,440	10.67%
5.000,01 - 10.000,00	177,172,602.62	30.50%	24,839	25.38%
0,00 - 5.000,00	120,073,987.03	20.67%	55,092	56.30%
	Discounted Lease Balance in EUR	Discounted Lease Balance in %	Contracts	Contracts in %
Group in EUR	Current Aggregate	Current Aggregate	Number of	Number o

 WA:
 5,935.42

 MIN:
 0.00

 MAX:
 92,885.88









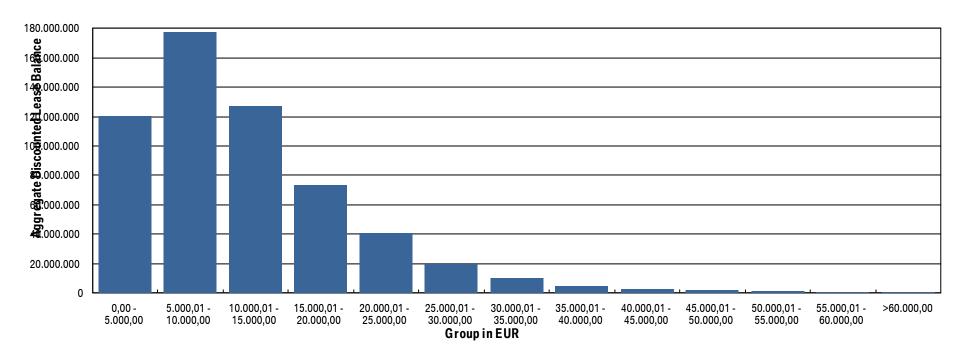
Reporting Date: Apr 11, 2024
Payment Date: Apr 22, 2024

Period No.: 18 Monthly Period: Mar, 2024

Interest Period: Mar 20, 2024 to Apr 22, 2024

= 33 days

11.a Aggregate Discounted Lease Balance (Graph)











Monthly Period: Mar, 2024 Interest Period: Mar 20, 2024 to Apr 22, 2024

18

Reporting Date:

Payment Date:

Period No.:

= 33 days

Apr 11, 2024

Apr 22, 2024

12. Lessee Concentration

Current Portfolio:

Lessee	Current Aggregate Discounted Lease Balance in EUR	Current Aggregate Discounted Lease Balance in %	Number of Contracts	
1	270,785.33	0.05%	28	0.03%
2	253,634.93	0.04%	79	0.08%
3	228,378.19	0.04%	16	0.02%
4	192,892.67	0.03%	26	0.03%
5	187,802.02	0.03%	10	0.01%
6	175,989.01	0.03%	52	0.05%
7	147,709.63	0.03%	34	0.03%
8	147,704.70	0.03%	13	0.01%
9	146,929.61	0.03%	13	0.01%
10	145,377.15	0.03%	23	0.02%
11	142,332.35	0.02%	13	0.01%
12	139,426.80	0.02%	22	0.02%
13	138,306.81	0.02%	24	0.02%
14	135,524.86	0.02%	15	0.02%
15	131,407.40	0.02%	23	0.02%
16	126,557.02	0.02%	12	0.01%
17	124,781.25	0.02%	24	0.02%
18	122,857.14	0.02%	17	0.02%
19	121,914.27	0.02%	10	0.01%
20	118,399.56	0.02%	19	0.02%
Total	3,198,710.70	0.55%	473	0.48%

Total Portfolio Balance: 580,798,802.05









Reporting Date: Apr 11, 2024
Payment Date: Apr 22, 2024

Period No.: 18

Interest Period:

Monthly Period: Mar, 2024

Mar 20, 2024 to Apr 22, 2024 = 33 days

13. Geographical Distribution

Initial Portfolio

Group in Region	Current Aggregate Discounted Lease Balance in EUR	Discounted Lease	Contracts	
Post Code Area 0	39,724,533.83	4.71%	4,538	4.42%
Post Code Area 1	44,627,113.54	5.29%	5,037	4.91%
Post Code Area 2	76,859,647.17	9.10%	8,934	8.71%
Post Code Area 3	81,416,910.10	9.64%	10,174	9.92%
Post Code Area 4	101,819,975.58	12.06%	12,224	11.91%
Post Code Area 5	92,810,527.29	10.99%	11,112	10.83%
Post Code Area 6	103,494,197.82	12.26%	13,350	13.01%
Post Code Area 7	103,197,603.33	12.22%	13,149	12.82%
Post Code Area 8	124,808,070.33	14.78%	14,792	14.42%
Post Code Area 9	75,441,367.03	8.94%	9,284	9.05%
Total	844,199,946.02	100.00%	102,594	100.00%









Reporting Date: Apr 11, 2024 Payment Date: Apr 22, 2024

Period No.: 18

Monthly Period: Mar, 2024

Interest Period: Mar 20, 2024 to Apr 22, 2024

= 33 days

13. Geographical Distribution (Cont')

Group in Region	Current Aggregate Discounted Lease Balance in EUR	Discounted Lease	Contracts	Number of Contracts in %
Post Code Area 0	27,880,738.40	4.80%	4,284	4.38%
Post Code Area 1	30,208,407.79	5.20%	4,773	4.88%
Post Code Area 2	52,908,036.48	9.11%	8,521	8.71%
Post Code Area 3	55,139,527.74	9.49%	9,640	9.85%
Post Code Area 4	69,009,345.65	11.88%	11,589	11.84%
Post Code Area 5	64,666,392.69	11.13%	10,890	11.13%
Post Code Area 6	71,511,148.66	12.31%	12,590	12.87%
Post Code Area 7	71,701,496.17	12.35%	12,398	12.67%
Post Code Area 8	84,994,329.06	14.63%	14,233	14.55%
Post Code Area 9	52,681,775.33	9.07%	8,919	9.11%
Post Code Area Others	97,604.08	0.02%	16	0.02%
Total	580,798,802.05	100.00%	97,853	100.00%









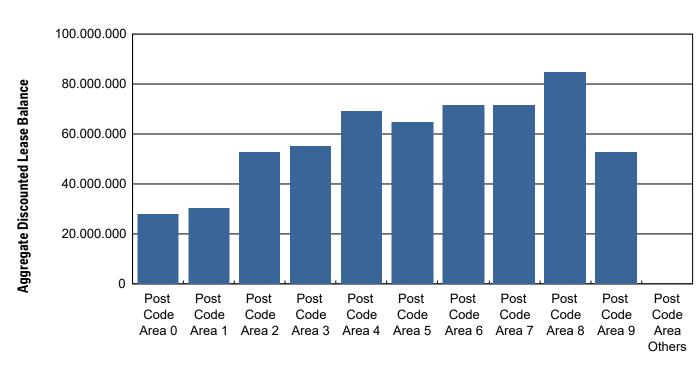
Reporting Date: Apr 11, 2024 Payment Date: Apr 22, 2024

Period No.: 18 Monthly Period: Mar, 2024

Interest Period: Mar 20, 2024 to Apr 22, 2024

= 33 days

13.a Geographical Distribution (Graph)





Group in Region









Monthly Investor Report

Reporting Date: Apr 11, 2024 Payment Date: Apr 22, 2024

Period No.: 18 Monthly Period: Mar, 2024

Interest Period: Mar 20, 2024 to Apr 22, 2024

= 33 days

14. Object Type

Initial Portfolio

Vehicle Type *	Current Aggregate Discounted Lease Balance in EUR	Discounted Lease	Contracts	Number of Contracts in %
New	830,418,833.34	98.37%	101,275	98.71%
Used	13,781,112.68	1.63%	1,319	1.29%
Total	844,199,946.02	100.00%	102,594	100.00%

^{*}New Car: include, for the avoidance of doubt, demonstration cars.

Customer Type **	Current Aggregate Discounted Lease Balance in EUR	Discounted Lease	Contracts	
Commercial	473,071,886.27	56.04%	44,251	43.13%
Private Individual	371,128,059.75	43.96%	58,343	56.87%
Total	844,199,946.02	100.00%	102,594	100.00%

^{**} Private: include, for the avoidance of doubt, self-employed individuals.









Monthly Investor Report

Reporting Date: Apr 11, 2024 Payment Date: Apr 22, 2024

Period No.: 18 Monthly Period: Mar, 2024

Interest Period: Mar 20, 2024 to Apr 22, 2024

= 33 days

14. Object Type (Cont')

Vehicle Type *	Current Aggregate Discounted Lease Balance in EUR	Discounted Lease	Contracts	
New	569,082,959.01	97.98%	96,071	98.18%
Used	11,715,843.04	2.02%	1,782	1.82%
Total	580,798,802.05	100.00%	97,853	100.00%

^{*}New Car: include, for the avoidance of doubt, demonstration cars.

Customer Type **	Current Aggregate Discounted Lease Balance in EUR	Discounted Lease	Contracts	
Commercial	337,987,185.21	58.19%	44,382	45.36%
Private Individual	242,811,616.84	41.81%	53,471	54.64%
Total	580,798,802.05	100.00%	97,853	100.00%

^{**} Private: include, for the avoidance of doubt, self-employed individuals.









Monthly Investor Report

Reporting Date: Apr 11, 2024 Payment Date: Apr 22, 2024

Period No.: 18 Monthly Period: Mar, 2024

Interest Period: Mar 20, 2024 to Apr 22, 2024

= 33 days

15. Fuel Type

Fuel Type	Current Aggregate Discounted Lease Balance in EUR	Discounted Lease	Contracts	
В	238,662,981.69	41.09%	44,473	45.45%
D	134,118,628.19	23.09%	18,009	18.40%
E	79,530,517.16	13.69%	17,237	17.62%
U	19,682.38	0.00%	1	0.00%
X	101,366,925.81	17.45%	14,367	14.68%
Υ	27,100,066.82	4.67%	3,766	3.85%
Total	580,798,802.05	100.00%	97,853	100.00%

B = Petrol; D = Diesel; E = Electric; G = LPG, H = Hydrogen; M = Methane; T = Ethanol; X = Hybrid-Petrol; Y = Hybrid-Diesel; Z= Hydrogen-Electric; U = Undefined.









Reporting Date: Apr 11, 2024 Payment Date: Apr 22, 2024

Period No.: 18

Monthly Period: Mar, 2024 Interest Period: Mar 20, 2024 to Apr 22, 2024

= 33 days

16. Delinquencies

Initial Portfolio

Days Past Due	Current Aggregate Discounted Lease Balance in EUR	Discounted Lease	Contracts	
1 - 30	0.00	0.00%	0	0.00%
31 - 60	0.00	0.00%	0	0.00%
61 - 90	0.00	0.00%	0	0.00%
91 - 120	0.00	0.00%	0	0.00%
> 120	0.00	0.00%	0	0.00%
Total	0.00	0.00%	0	0.00%

Days Past Due	Current Aggregate Discounted Lease Balance in EUR	Discounted Lease	Contracts	
1 - 30	1,766,031.93	0.30%	227	0.23%
31 - 60	970,510.23	0.17%	105	0.11%
61 - 90	487,278.14	0.08%	49	0.05%
91 - 120	403,440.60	0.07%	41	0.04%
>120	1,069,387.85	0.18%	93	0.10%
Total	4,696,648.75	0.81%	515	0.53%









Reporting Date: Apr 11, 2024 Payment Date: Apr 22, 2024

Period No.: 18 Monthly Period: Mar

Monthly Period: Mar, 2024 Interest Period: Mar 20, 2024 to Apr 22, 2024

= 33 days

16.a Delinquency Analysis

Monthly Period	Performing in EUR	Delinquencies			
		31-60 Days Past Due in EUR	61-90 Days Past Due in EUR	91-120 Days Past Due in EUR	>120 Days Past Due in EUR
Oct - 22	844,199,974.46	0.00	0.00	0.00	0.00
Nov - 22	843,664,170.24	535,800.01	0.00	0.00	0.00
Dec - 22	843,447,059.55	401,182.88	351,732.57	0.00	0.00
Jan - 23	843,257,057.61	470,547.17	207,410.03	264,949.50	0.00
Feb - 23	842,953,760.57	586,811.30	293,538.02	165,400.25	200,404.56
Mar - 23	842,982,421.17	497,581.93	306,849.35	178,402.84	234,623.11
Apr - 23	842,684,076.96	683,219.56	307,709.81	188,754.00	336,238.88
May - 23	842,510,608.32	578,516.70	478,325.53	296,313.16	336,066.88
June - 23	842,498,650.05	472,276.63	407,622.62	389,627.02	431,803.19
July - 23	842,630,574.92	385,498.39	318,199.32	317,983.14	547,654.96
Aug - 23	842,576,681.06	652,595.75	272,865.68	272,516.71	425,266.93
Sept - 23	842,415,089.23	804,639.02	305,919.23	242,926.92	431,378.02
Oct - 23	799,012,429.23	685,381.96	461,810.61	214,381.97	381,480.92
Nov - 23	755,414,566.95	780,810.31	505,163.08	389,695.82	367,119.34
Dec - 23	712,496,750.93	904,369.38	581,426.74	456,333.38	497,340.88
Jan - 24	661,441,746.25	619,029.21	573,173.82	479,427.72	703,389.40
Feb - 24	619,435,151.83	808,270.70	470,993.01	426,951.20	919,727.39
Mar - 24	577,868,185.23	970,510.23	487,278.14	403,440.60	1,069,387.85









Monthly Investor Report

Reporting Date: Apr 11, 2024
Payment Date: Apr 22, 2024
Period No.: 18

Monthly Period: Mar, 2024

Interest Period: Mar 20, 2024 to Apr 22, 2024

= 33 days

17. Seasoning

Initial Portfolio

Group in Months	Current Aggregate Discounted Lease Balance in EUR	Discounted Lease	Number of Contracts	
<= 6	356,639,631.59	42.25%	27,339	26.65%
> 6 - <= 12	252,470,683.11	29.91%	26,642	25.97%
> 12 - <= 24	170,239,583.65	20.17%	24,248	23.63%
> 24 - <= 36	54,239,653.46	6.42%	19,913	19.41%
> 36 - <= 42	9,418,609.11	1.12%	3,823	3.73%
> 42 - <= 48	1,024,762.22	0.12%	559	0.54%
> 48 - <= 53	143,028.46	0.02%	51	0.05%
> 53	23,994.42	0.00%	19	0.02%
Total	844,199,946.02	100.00%	102,594	100.00%

WA: 10.18 MIN: 2.00 MAX: 63.00









Monthly Investor Report

Reporting Date: Apr 11, 2024
Payment Date: Apr 22, 2024
Period No.: 18

Monthly Period: Mar, 2024

Interest Period: Mar 20, 2024 to Apr 22, 2024

= 33 days

17. Seasoning (Cont')

Current Portfolio

Group in Months	Current Aggregate Discounted Lease Balance in EUR	Discounted Lease		
<= 6	0.00	0.00%	0	0.00%
> 6 - <= 12	65,916,459.70	11.35%	5,011	5.12%
>12 - <= 24	389,884,783.92	67.13%	50,356	51.46%
> 24 - <= 36	121,650,248.98	20.95%	40,435	41.32%
> 36 - <= 42	2,395,140.01	0.41%	1,027	1.05%
> 42 - <= 48	856,546.83	0.15%	947	0.97%
> 48 - <= 53	52,276.80	0.01%	19	0.02%
> 53	43,345.81	0.01%	58	0.06%
Total	580,798,802.05	100.00%	97,853	100.00%

WA: 20.05 MIN: 8.00 MAX: 60.00









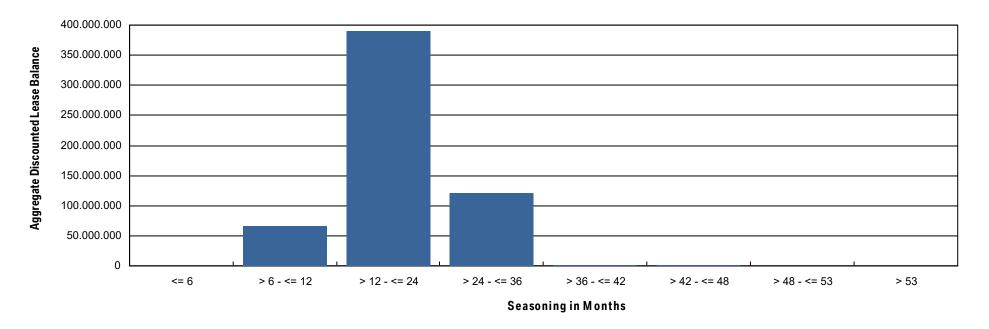
Reporting Date: Apr 11, 2024 Payment Date: Apr 22, 2024

Period No.: 18 Monthly Period: Mar, 2024

Interest Period: Mar 20, 2024 to Apr 22, 2024

= 33 days

17.a Seasoning (Graph)











Monthly Investor Report

Reporting Date: Apr 11, 2024 Payment Date: Apr 22, 2024

Period No.: 18 Monthly Period: Mar, 2024

Interest Period: Mar 20, 2024 to Apr 22, 2024

= 33 days

18. Remaining Term

Initial Portfolio

Group in Months	Current Aggregate Discounted Lease Balance in EUR	Discounted Lease	Contracts	
<= 6	18,297,871.46	2.17%	12,842	12.52%
> 6 - <= 12	40,960,626.76	4.85%	12,514	12.20%
> 12 - <= 24	196,985,091.65	23.33%	30,077	29.32%
> 24 - <= 36	447,753,404.88	53.04%	38,465	37.49%
> 36 - <= 42	66,787,582.43	7.91%	4,433	4.32%
> 42 - <= 48	71,823,444.60	8.51%	4,158	4.05%
> 48 - <= 53	461,667.20	0.05%	38	0.04%
> 53	1,130,257.04	0.13%	67	0.07%
Total	844,199,946.02	100.00%	102,594	100.00%

WA: 28.33 MIN: 3.00 MAX: 58.00









Monthly Investor Report

Reporting Date: Apr 11, 2024
Payment Date: Apr 22, 2024
Period No.: 18

Monthly Period: Mar, 2024

Interest Period: Mar 20, 2024 to Apr 22, 2024

= 33 days

18. Remaining Term (Cont')

Current Portfolio

Group in Months	Current Aggregate Discounted Lease Balance in EUR	Current Aggregate Discounted Lease Balance in %	Contracts	Number of Contracts in %
<= 6	23,626,569.29	4.07%	21,997	22.48%
> 6 - <= 12	85,594,133.21	14.74%	23,690	24.21%
> 12 - <= 24	295,289,639.90	50.84%	38,351	39.19%
> 24 - <= 36	157,774,820.73	27.17%	12,746	13.03%
> 36 - <= 42	17,831,453.03	3.07%	1,034	1.06%
> 42 - <= 48	523,501.31	0.09%	27	0.03%
> 48 - <= 53	158,684.58	0.03%	8	0.01%
>53	0.00	0.00%	0	0.00%
Total	580,798,802.05	100.00%	97,853	100.00%

WA: 20.16 MIN: 0.00 MAX: 51.00









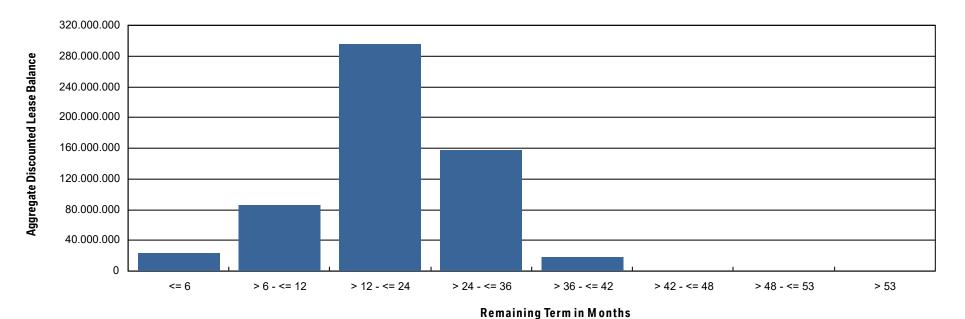
Reporting Date: Apr 11, 2024 Payment Date: Apr 22, 2024

Period No.: 18 Monthly Period: Mar, 2024

Interest Period: Mar 20, 2024 to Apr 22, 2024

= 33 days

18.a Remaining Term (Graph)











Monthly Investor Report

Reporting Date: Apr 11, 2024
Payment Date: Apr 22, 2024
Period No.: 18

Monthly Period: Mar, 2024 Interest Period: Mar 20, 2024 to Apr 22, 2024

= 33 days

19. Original Term

Initial Portfolio

Group in Months	Current Aggregate Discounted Lease Balance in EUR	Discounted Lease	Contracts	Number of Contracts in %
<= 6	11,445.83	0.00%	13	0.01%
> 6 - <= 12	289,461.77	0.03%	143	0.14%
> 12 - <= 24	30,072,820.92	3.56%	7,955	7.75%
> 24 - <= 36	580,585,974.05	68.77%	71,552	69.74%
> 36 - <= 42	43,233,451.17	5.12%	6,726	6.56%
> 42 - <= 48	186,916,375.90	22.14%	15,868	15.47%
> 48 - <= 53	51,966.46	0.01%	12	0.01%
>53	3,038,449.92	0.36%	325	0.32%
Total	844,199,946.02	100.00%	102,594	100.00%

WA: 38.51
MIN: 5.00
MAX: 66.00









Monthly Investor Report

Reporting Date: Apr 11, 2024
Payment Date: Apr 22, 2024
Period No.: 18

Monthly Period: Mar, 2024

Interest Period: Mar 20, 2024 to Apr 22, 2024

= 33 days

19. Original Term (Cont')

Current Portfolio

Group in Months	Current Aggregate Discounted Lease Balance in EUR	Discounted Lease	Contracts	
<= 6	0.00	0.00%	0	0.00%
> 6 - <= 12	17,563.23	0.00%	48	0.05%
>12 - <= 24	5,954,392.36	1.03%	4,677	4.78%
> 24 - <= 36	352,585,085.65	60.71%	69,344	70.87%
> 36 - <= 42	24,573,116.02	4.23%	4,266	4.36%
> 42 - <= 48	194,701,043.55	33.52%	19,197	19.62%
> 48 - <= 53	53,523.01	0.01%	4	0.00%
> 53	2,914,078.23	0.50%	317	0.32%
Total	580,798,802.05	100.00%	97,853	100.00%

WA: 40.21 MIN: 8.00 MAX: 60.00









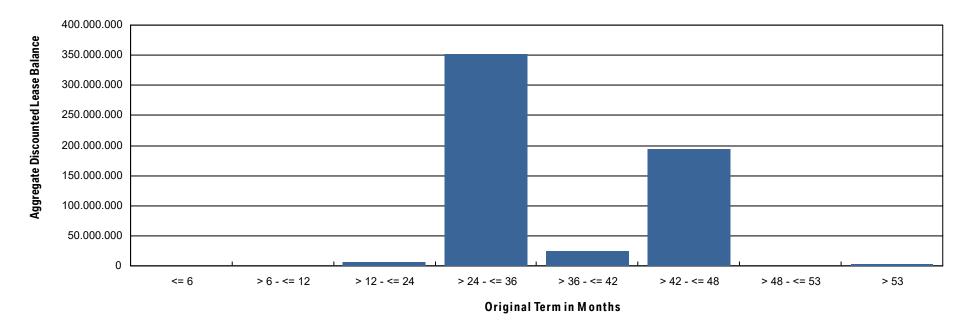
Reporting Date: Apr 11, 2024 Payment Date: Apr 22, 2024

Period No.: 18 Monthly Period: Mar, 2024

Interest Period: Mar 20, 2024 to Apr 22, 2024

= 33 days

19.a Original Term (Graph)











Reporting Date: Apr 11, 2024 Payment Date: Apr 22, 2024

Period No.: 18

Monthly Period: Mar, 2024 Interest Period: Mar 20, 2024 to Apr 22, 2024

= 33 days

20. Vehicle Class

Initial Portfolio

Group in Vehicle Class	Current Aggregate Discounted Lease Balance in EUR	Current Aggregate Discounted Lease Balance in %	Number of Contracts	Number of Contracts in %
BMW 1 Series	56,256,791.15	6.66%	11,651	11.36%
BMW 2 Series	38,203,328.52	4.53%	6,102	5.95%
BMW 3 Series	83,903,914.14	9.94%	9,207	8.97%
BMW 4 Series	54,080,547.01	6.41%	3,840	3.74%
BMW 5 Series	84,080,656.91	9.96%	7,637	7.44%
BMW 6 Series	3,482,180.28	0.41%	329	0.32%
BMW 7 Series	13,001,244.80	1.54%	873	0.85%
BMW 8 Series	14,260,399.43	1.69%	704	0.69%
BMW Group Others	9,181,406.24	1.09%	738	0.72%
BMW i3 Series	31,665,366.41	3.75%	7,856	7.66%
BMW i8 Series	873,403.39	0.10%	73	0.07%
BMW iX	11,263,958.71	1.33%	376	0.37%
BMW X1 Series	71,789,512.49	8.50%	10,878	10.60%
BMW X2 Series	22,348,446.89	2.65%	3,800	3.70%
BMW X3 Series	98,747,567.71	11.70%	9,439	9.20%
BMW X4 Series	18,450,737.33	2.19%	1,670	1.63%
BMW X5 Series	86,807,078.91	10.28%	4,903	4.78%
BMW X6 Series	18,480,318.17	2.19%	917	0.89%
BMW X7 Series	9,788,893.20	1.16%	486	0.47%
BMW Z4 Series	14,933,150.82	1.77%	1,517	1.48%
MINI Clubman	9,741,029.68	1.15%	1,878	1.83%
MINI Hatch	92,860,013.83	11.00%	17,720	17.27%
Total	844,199,946.02	100.00%	102,594	100.00%









Reporting Date: Apr 11, 2024 Payment Date: Apr 22, 2024

Period No.: 18 Monthly Period: Mar

Monthly Period: Mar, 2024 Interest Period: Mar 20, 2024 to Apr 22, 2024

= 33 days

20. Vehicle Class (Cont')

Group in Vehicle Class	Current Aggregate	Current Aggregate	Number of	Number of
	Discounted Lease Balance in EUR	Discounted Lease Balance in %	Contracts	Contracts in %
	Balance in EUR	Balance in %		
BMW 1 Series	35,030,105.61	6.03%	10,200	10.42%
BMW 2 Series	30,226,425.70	5.20%	5,769	5.90%
BMW 3 Series	56,232,285.25	9.68%	8,734	8.93%
BMW 4 Series	47,599,533.92	8.20%	4,818	4.92%
BMW 5 Series	53,015,911.90	9.13%	6,517	6.66%
BMW 6 Series	1,620,400.13	0.28%	192	0.20%
BMW 7 Series	5,711,858.67	0.98%	576	0.59%
BMW 8 Series	8,743,559.36	1.51%	566	0.58%
BMW Group Others	6,393,104.36	1.10%	775	0.79%
BMW i3 Series	13,876,637.12	2.39%	6,523	6.67%
BMW i8 Series	185,257.81	0.03%	29	0.03%
BMW iX	10,758,094.42	1.85%	578	0.59%
BMW X1 Series	47,710,965.30	8.21%	9,616	9.83%
BMW X2 Series	13,826,585.02	2.38%	3,006	3.07%
BMW X3 Series	67,654,790.21	11.65%	9,336	9.54%
BMW X4 Series	11,358,030.81	1.96%	1,363	1.39%
BMW X5 Series	63,224,296.74	10.89%	5,185	5.30%
BMW X6 Series	11,871,861.03	2.04%	897	0.92%
BMW X7 Series	7,044,126.02	1.21%	475	0.49%
BMW Z4 Series	9,540,427.82	1.64%	1,488	1.52%
MINI Clubman	6,086,707.01	1.05%	1,493	1.53%
MINI Hatch	73,087,837.84	12.58%	19,717	20.15%
Total	580,798,802.05	100.00%	97,853	100.00%









Reporting Date: Apr 11, 2024 Payment Date: Apr 22, 2024

Period No.: 18 Monthly Period: Mar, 2024

Interest Period: Mar 20, 2024 to Apr 22, 2024

= 33 days

21. Payment Type

Initial Portfolio

Group in Payment Type	Current Aggregate Discounted Lease Balance in EUR	Discounted Lease	Contracts	
Direct Debit	842,005,097.19	99.74%	102,354	99.77%
Self Payment	2,194,848.83	0.26%	240	0.23%
Total	844,199,946.02	100.00%	102,594	100.00%

Group in Payment Type	Current Aggregate Discounted Lease Balance in EUR	Discounted Lease	Contracts	
Direct Debit	577,081,241.53	99.36%	97,340	99.48%
Self Payment	3,717,560.52	0.64%	513	0.52%
Total	580,798,802.05	100.00%	97,853	100.00%









Reporting Date: Apr 11, 2024 Payment Date: Apr 22, 2024

Period No.: 18

Monthly Period: Mar, 2024 Interest Period: Mar 20, 2024 to Apr 22, 2024

= 33 days

22. Contracts Per Lessee

Initial Portfolio

Number of Contracts	Current Aggregate Discounted Lease Balance in EUR	Discounted Lease	Contracts	
1	699,502,096.64	82.86%	88,135	85.91%
2 - 4	120,537,579.76	14.28%	11,553	11.26%
5 - 7	10,764,456.81	1.28%	1,153	1.12%
8 - 10	3,285,675.12	0.39%	361	0.35%
>10	10,110,137.69	1.20%	1,392	1.36%
Total	844,199,946.02	100.00%	102,594	100.00%

Number of Contracts	Current Aggregate Discounted Lease Balance in EUR	Discounted Lease	Contracts	
1	476,799,622.76	82.09%	83,020	84.84%
2 - 4	88,187,137.65	15.18%	12,137	12.40%
5 - 7	8,168,932.82	1.41%	1,240	1.27%
8 - 10	2,638,535.45	0.45%	392	0.40%
>10	5,004,573.37	0.86%	1,064	1.09%
Total	580,798,802.05	100.00%	97,853	100.00%









Reporting Date: Apr 11, 2024 Payment Date: Apr 22, 2024

Period No.: 18

Monthly Period: Mar, 2024 Interest Period: Mar 20, 20

Mar 20, 2024 to Apr 22, 2024 = 33 days

23. Amortisation

Initial Portfolio

Period	Month / Year	Principal Balance in EUR
0	Sept, 2022	844,199,946.02
1	Oct, 2022	807,698,828.55
2	Nov, 2022	771,015,201.13
3	Dec, 2022	735,189,464.60
4	Jan, 2023	700,563,632.20
5	Feb, 2023	666,740,621.12
6	Mar, 2023	633,721,336.43
7	Apr, 2023	601,447,077.62
8	May, 2023	569,731,012.03
9	June, 2023	538,640,056.59
10	July, 2023	508,369,925.57
11	Aug, 2023	478,713,810.08
12	Sept, 2023	449,579,739.95
13	Oct, 2023	421,008,924.83
14	Nov, 2023	393,004,852.10
15	Dec, 2023	365,846,616.23
16	Jan, 2024	339,275,454.57
17	Feb, 2024	313,140,371.54
18	Mar, 2024	287,503,462.71
19	Apr, 2024	262,471,476.20
20	May, 2024	238,196,639.80
21	June, 2024	215,076,558.91
22	July, 2024	193,199,007.46
23	Aug, 2024	172,330,635.11
24	Sept, 2024	152,401,190.67
25	Oct, 2024	133,629,942.28
26	Nov, 2024	116,126,207.75
27	Dec, 2024	100,137,840.46
28	Jan, 2025	85,422,909.62
29	Feb, 2025	71,900,277.56
30	Mar, 2025	59,743,709.34

Period	Month / Year	Principal Balance in EUR	Reduction in EUR
18	Mar, 2024	580,798,802.05	
19	Apr, 2024	542,139,251.47	38,659,550.58
20	May, 2024	504,811,233.55	37,328,017.92
21	June, 2024	468,609,985.41	36,201,248.14
22	July, 2024	433,645,990.00	34,963,995.41
23	Aug, 2024	399,761,153.94	33,884,836.06
24	Sept, 2024	366,926,666.49	32,834,487.45
25	Oct, 2024	335,340,258.61	31,586,407.88
26	Nov, 2024	305,128,371.48	30,211,887.13
27	Dec, 2024	276,561,604.28	28,566,767.20
28	Jan, 2025	249,347,155.33	27,214,448.95
29	Feb, 2025	223,391,189.32	25,955,966.01
30	Mar, 2025	198,874,150.02	24,517,039.30
31	Apr, 2025	176,193,635.82	22,680,514.20
32	May, 2025	155,236,131.68	20,957,504.14
33	June, 2025	136,331,091.43	18,905,040.25
34	July, 2025	119,472,946.57	16,858,144.86
35	Aug, 2025	104,280,217.93	15,192,728.64
36	Sept, 2025	90,403,509.05	13,876,708.88
37	Oct, 2025	77,829,349.26	12,574,159.79
38	Nov, 2025	66,679,396.86	11,149,952.40
39	Dec, 2025	57,172,902.57	9,506,494.29
40	Jan, 2026	48,750,370.61	8,422,531.96
41	Feb, 2026	41,079,317.45	7,671,053.16
42	Mar, 2026	34,197,642.92	6,881,674.53
43	Apr, 2026	28,237,514.39	5,960,128.53
44	May, 2026	23,040,634.68	5,196,879.71
45	June, 2026	18,671,281.69	4,369,352.99
46	July, 2026	15,080,228.31	3,591,053.38
47	Aug, 2026	11,994,684.38	3,085,543.93
48	Sept, 2026	9,297,215.03	2,697,469.35









Reporting Date: Apr 11, 2024 Payment Date: Apr 22, 2024

Period No.: 18

Monthly Period: Mar, 2024

Interest Period: Mar 20, 2024 to Apr 22, 2024

= 33 days

23. Amortisation

Initial Portfolio

Period	Month / Year	Principal Balance in EUR
31	Apr, 2025	49,307,049.40
32	May, 2025	40,506,736.61
33	June, 2025	33,651,491.51
34	July, 2025	28,739,656.54
35	Aug, 2025	24,789,922.77
36	Sept, 2025	21,027,441.93
37	Oct, 2025	17,505,452.07
38	Nov, 2025	14,240,700.17
39	Dec, 2025	11,301,778.73
40	Jan, 2026	8,668,364.35
41	Feb, 2026	6,307,071.81
42	Mar, 2026	4,231,260.96
43	Apr, 2026	2,561,225.69
44	May, 2026	1,288,209.94
45	June, 2026	529,198.65
46	July, 2026	268,489.84
47	Aug, 2026	233,931.77
48	Sept, 2026	200,735.23
49	Oct, 2026	168,657.99
50	Nov, 2026	137,550.21
51	Dec, 2026	109,490.06
52	Jan, 2027	84,135.08
53	Feb, 2027	60,708.98
54	Mar, 2027	40,055.29
55	Apr, 2027	24,517.18
56	May, 2027	12,753.10
57	June, 2027	3,890.11
58	July, 2027	0.00

Period	Month / Year	Principal Balance in EUR	Reduction in EUR
49	Oct, 2026	6,989,782.09	2,307,432.94
50	Nov, 2026	5,113,880.56	1,875,901.53
51	Dec, 2026	3,743,141.39	1,370,739.17
52	Jan, 2027	2,684,201.80	1,058,939.59
53	Feb, 2027	1,800,342.91	883,858.89
54	Mar, 2027	1,117,856.59	682,486.32
55	Apr, 2027	662,985.40	454,871.19
56	May, 2027	346,399.30	316,586.10
57	June, 2027	171,451.95	174,947.35
58	July, 2027	106,639.49	64,812.46
59	Aug, 2027	81,565.07	25,074.42
60	Sept, 2027	61,227.37	20,337.70
61	Oct, 2027	45,714.49	15,512.88
62	Nov, 2027	32,521.79	13,192.70
63	Dec, 2027	22,630.88	9,890.91
64	Jan, 2028	15,244.35	7,386.53
65	Feb, 2028	9,381.65	5,862.70
66	Mar, 2028	4,562.73	4,818.92
67	Apr, 2028	1,956.84	2,605.89
68	May, 2028	531.85	1,424.99
69	June, 2028	0.00	531.85
70	July, 2028	0.00	0.00
71	Aug, 2028	0.00	0.00
72	Sept, 2028	0.00	0.00
73	Oct, 2028	0.00	0.00
74	Nov, 2028	0.00	0.00
75	Dec, 2028	0.00	0.00
76	Jan, 2029	0.00	0.00









Monthly Investor Report

24. Priority of Payments

All amounts in EUR

Available Distribution Amount	+	52,622,289.11
Taxes	-	0.00
Trustee Payment	-	0.00
Senior Expenses	-	239.33
Swap Net Payment	-	0.00
Class A Interest	-	2,194,452.00
Class B Interest	-	205,972.86
Cash Reserve	-	7,598,000.00
Replenishment Amount	-	0.00
Class A Principal	-	42,623,624.92
Class B Principal	-	0.00
Swap Termination Event	-	0.00
Subordinated Loan Interest	-	0.00
Subordinated Loan Principal	-	0.00
Seller	-	0.00

Reporting Date: Apr 11, 2024 Payment Date: Apr 22, 2024

Period No.: 18 Monthly Period: Mar, 2024

Interest Period: Mar 20, 2024 to Apr 22, 2024

= 33 days









Reporting Date: Apr 11, 2024 Payment Date: Apr 22, 2024

Period No.: 18

Monthly Period: Mar, 2024 Interest Period: Mar 20, 2024 to Apr 22, 2024

= 33 days

25. Transaction Costs

Transaction Costs (in EUR)	Class A	Class B	Subordinated Loan	Total
Senior Expenses				239.33
Interest accrued for the Period	2,194,452.00	205,972.86	40,779.10	2,441,203.96
Interest payments for the Period	2,194,452.00	205,972.86	0.00	2,400,424.86
Cumulative Interest Payments	39,502,632.00	3,432,908.82	355,176.12	43,290,716.94
Unpaid Interest for the Period	0.00	0.00	40,779.10	40,779.10
Cumulative Unpaid Interest	0.00	0.00	228,840.36	228,840.36









Reporting Date: Apr 11, 2024 Payment Date: Apr 22, 2024

Period No.: 18

Monthly Period:

Mar, 2024 Interest Period: Mar 20, 2024 to Apr 22, 2024

= 33 days

26. Ratings

	Fitch	S&P	Moodys	DBRS
Notes - current ratings				
Class A	AAA	AAA	N/A	N/A
Class B	N/A	N/A	N/A	N/A

			Fitch	S&P	Moodys	DBRS	Trigger Breached
Transaction Parties	s - current ratings						
	BMW AG	Long Term	N/A	Α	A2	A high	
		Short Term	N/A	A-1	P-1	N/A	
Issuer Account Bank	The Bank of New York Mellon	Long Term	AA	AA-	N/A	N/A	no
		Short Term	F1+	A-1+	N/A	N/A	no
Swap Counterparty	DZ BANK AG	Long Term	AA-	A+	N/A	N/A	no
		Short Term	F1+	A-1	N/A	N/A	no

			Fitch	S&P	Moodys	DBRS
Transaction Parties	- required ratings					
Issuer Account Bank	The Bank of New York Mellon	Long Term	Α	Α	N/A	N/A
		Short Term	F1	A-1	N/A	N/A
Swap Counterparty	DZ BANK AG	Long Term	A-	A-	N/A	N/A
		Short Term	F1	A-1	N/A	N/A









Monthly Investor Report

Reporting Date: Apr 11, 2024 Payment Date: Apr 22, 2024

Period No.: 18

Monthly Period: Mar, 2024

Interest Period: Mar 20, 2024 to Apr 22, 2024

= 33 days

27. Swap Information

Swap Counterparty	
Swap Counterparty	DZ Bank
Swap Termination Event	No

Swap data	
Swap type	Fixed floating interest rate swap
Notional amount in EUR	549,705,878.96
Fix leg	
Fixed rate	2.445%
Payment in EUR (Bavarian Sky S.A., Compartment German Auto Leases 7 to DZ Bank)	1,120,025.73
Floating leg	
Floating rate (Euribor)	3.855%
Payment in EUR (DZ Bank to Bavarian Sky S.A., Compartment German Auto Leases 7)	1,942,523.15
Net swap payment (in EUR)	822,497.42
- = from Bavarian Sky S.A., Compartment German Auto Leases 7 to DZ Bank	

^{+ =} from DZ Bank to Bavarian Sky S.A., Compartment German Auto Leases 7)