

Monthly Investor Report - November 2023









Monthly Investor Report

Index

- 1. Contact Information
- 2. Reporting Contact Details
- 3. Counterparty History
- 4. Overview Dates
- 5. Portfolio Information
- 6. Replenishment Fund / Reserves
- 7. Performance Data
- 8. Defaulted Amount & Recovery Amount
- 8.a Defaulted Amount & Recovery Amount -Lease Level Data
- 8.b Defaulted Amount & Recovery Amount -Lease Level Data (Out of Deal)
- 9. Outstanding Notes Balance
- 10. Initial Aggregate Lease Balance
- 11. Aggregate Discounted Lease Balance
- 12. Lessee Concentration
- 13. Geographical Distribution
- 14. Object Type
- 15. Delinquencies
- 16. Seasoning
- 17. Remaining Term
- 18. Original Term
- 19. Vehicle Class
- 20. Payment Type
- 21. Contracts per Lessee
- 22. Amortisation
- 23. Priority of Payments
- 24. Transaction Costs
- 25. Ratings
- 26. Swap Information

Reporting Date: Dec 11, 2023
Payment Date: Dec 20, 2023

Period No.: 14

Monthly Period: Nov, 2023

Interest Period: Nov 20, 2023 to Dec 20, 2023









Monthly Investor Report

1. Contact Information

Bavarian Sky S.A. **Issuer:**

Acting in respect of its Compartment German Auto Leases 7

287-289 route d'Arlon L-1150 Luxembourg

Grand Duchy of Luxembourg

Attn.: The Directors

LU-BavarianSky@intertrustgroup.com

+352 26 56 31 71

Corporate Administrator: Intertrust (Luxembourg) S.à r.l.

> 6, Rue Eugène Ruppert L-2453 Luxembourg

Luxembourg

Attn.: BUO - Capital Markets

LU-BavarianSky@intertrustgroup.com

+352 26 44 91

Originator/Servicer: BMW Bank GmbH

> Lilienthalallee 26 80939 Munich Germany

Attn.: ABS Servicing Team abs.bmwgroup@bmw.de

Calculation Agent: The Bank of New York Mellon

160 Queen Victoria Street

EC4V 4AL London **United Kingdom**

Attn.: BNYM Structured Finance Team 8

BNYM.Structured.Finance.Team.8@bnymellon.com

Reporting Date: Dec 11, 2023 Payment Date: Dec 20, 2023

Period No.: 14

Monthly Period: Nov, 2023

Nov 20, 2023 to Dec 20, 2023 Interest Period:



Paying Agent:







Bavarian Sky S.A., Compartment German Auto Leases 7

Monthly Investor Report

1. Contact Information

The Bank of New York Mellon

160 Queen Victoria Street

EC4V 4AL London **United Kingdom**

Attn.: BNYM Structured Finance Team 8

BNYM.Structured.Finance.Team.8@bnymellon.com

Reporting Date:

Payment Date:

Monthly Period:

Interest Period:

Period No.:

Dec 11, 2023

Dec 20, 2023

Nov 20, 2023 to Dec 20, 2023

Nov, 2023

= 30 days

14

The Bank of New York Mellon **Issuer Account Bank:**

Friedrich-Ebert-Anlage 49, Messeturm

60327 Frankfurt am Main

Germany

Attn.: BNYM Structured Finance Team 8

BNYM.Structured.Finance.Team.8@bnymellon.com

Trustee: BNY MELLON CORPORATE TRUSTEE SERVICES LIMITED

160 Queen Victoria Street

EC4V 4AL London **United Kingdom**

Attn.: BNYM Structured Finance Team 8

BNYM.Structured.Finance.Team.8@bnymellon.com

Data Trustee: The Bank of New York Mellon

Friedrich-Ebert-Anlage 49, Messeturm

60327 Frankfurt am Main

Germany

Attn.: BNYM Structured Finance Team 8

BNYM.Structured.Finance.Team.8@bnymellon.com









Monthly Investor Report

1. Contact Information

Swap Counterparty:

DZ BANK AG

Deutsche Zentral-Genossenschaftsbank 60265 Frankfurt am Main Germany confirmations.otcderivatives@dzbank.de Reporting Date: Dec 11, 2023 Payment Date: Dec 20, 2023

Period No.: 14

Monthly Period: Nov, 2023

Interest Period: Nov 20, 2023 to Dec 20, 2023









Monthly Investor Report

2. Reporting Contact Details

Contact for Investor Reporting:

BMW Bank GmbH

Lilienthalallee 26 80939 Munich Germany

Attn.: BMW Bank - ABS Servicing Team

abs.bmwgroup@bmw.de +49-89-382-42480/-53070 Reporting Date: Dec 11, 2023 Payment Date: Dec 20, 2023

Period No.: 14

Monthly Period: Nov, 2023 Interest Period: Nov 20, 2023 to Dec 20, 2023









3. Counterparty History

Replacement Party to be added if applicable

Reporting Date: Dec 11, 2023 Payment Date: Dec 20, 2023

Period No.: 14

Monthly Period: Nov, 2023 Interest Period: Nov 20, 2023 to Dec 20, 2023









Reporting Date: Dec 11, 2023 Payment Date: Dec 20, 2023

Period No.: 14

Monthly Period: Nov, 2023 Interest Period: Nov 20, 2023 to Dec 20, 2023

= 30 days

4. Overview Dates

Initial Cut-Off Date: Issue Date:	Sept 30, 2022 Oct 20, 2022	Revolving Period End Date (including): Legal Maturity Date:	Oct 20, 2023 Oct 21, 2030
Reporting Date:	Dec 11, 2023		
Investor Reporting Date:	Dec 18, 2023		
Interest Determination Date:	Nov 16, 2023		
Reporting Frequency:	monthly		
Monthly Period No.:	14	(since Issue Date)	
Payment Date:	Dec 20, 2023		
Next Payment Date:	Jan 22, 2024		
Monthly Period:	Nov 01, 2023 unt	il Nov 30, 2023	









Monthly Investor Report

Reporting Date: Dec 11, 2023 Payment Date: Dec 20, 2023

Period No.: 14

Monthly Period: Nov, 2023 Interest Period: Nov 20, 2023 to Dec 20, 2023

= 30 days

5. Portfolio Information

current period prior period

		h h
Outstanding receivables (in EUR)	Aggregate Discounted Lease Balance	Aggregate Discounted Lease Balance
Beginning of period	800,755,484.69	844,199,952.42
Scheduled Principal payments	39,720,447.11	40,550,772.72
Repurchases* principal	3,587,239.85	2,945,305.96
Repurchases* number of contracts	1,605	1,367
Total principal collections	43,307,686.96	43,496,078.68
Total interest collections	3,642,690.73	3,865,215.12
Jnpaid Interest	307,731.87	315,855.03
Defaulted Amounts	298,174.10	264,244.08
Recoveries	11,150.93	3,154.45
Additional Lease Receivables amount	0.00	0.00
End of Period	757,457,355.50	800,755,484.69
Current repurchase rate (annualised)	5.25%	4.11%

Repurchases include all contracts repurchased due to early terminations or financial changes









Monthly Investor Report

6. Replenishment Fund / Reserves

Replenishment Fund	in EUR
Outstanding replenishment fund beginning of period	0.00
Interest on replenishment fund - previous period	0.00
Additional Lease Receivables	0.00
Outstanding replenishment fund end of period	0.00

Cash Reserve	in % in	EUR
Outstanding cash reserve beginning of period	7,598,00	0.00
Interest on cash reserve - previous period		0.00
Required cash reserve	7,598,00	0.00
Outstanding cash reserve end of period	7,598,00	0.00

Reporting Date: Dec 11, 2023 Payment Date: Dec 20, 2023

Period No.: 14

Monthly Period: Nov, 2023 Interest Period: Nov 20, 2023 to Dec 20, 2023









Reporting Date: Dec 11, 2023 Payment Date: Dec 20, 2023

Period No.: 14

Monthly Period: Nov, 2023

Interest Period: Nov 20, 2023 to Dec 20, 2023

= 30 days

6. Replenishment Fund / Reserves (Cont')

Additional Reserves Triggers*											
Reserves	Current ratio	Trigger		Required Rating BMW AG							
				Fitch	S&P	Moody's	DBRS				
Commingling Reserve	N/A	N/A	Long Term	BBB	BBB	N/A	N/A	no			
			Short Term	F2	N/A	N/A	N/A				
Tax Reserve	N/A	N/A	Long Term	N/A	BBB	N/A	N/A	no			

Additional Reserves	in EUR
Outstanding Commingling Reserve end of period	0.00
Outstanding Tax Reserve end of period	0.00

^{*} Breach of this trigger in conjunction with any other event as set out in the Servicing Agreement and/or the Lease Receivables Purchase Agreement will oblige BMW Bank GmbH to post additional cash collateral. The Reserves will be adjusted on a monthly basis and shall be deposited in the Issuer Account and exclusively reserved to cover risks.









Monthly Investor Report

Reporting Date: Dec 11, 2023 Payment Date: Dec 20, 2023

Period No.: 14

Monthly Period: Nov, 2023

Interest Period: Nov 20, 2023 to Dec 20, 2023

= 30 days

7. Performance Data

Aggregate outstanding notes balance

 Beginning of period in EUR
 798,944,213.00

 End of period in EUR
 753,949,063.85

Ratios	in EUR	in %
31- 60 days past due		
31-60 days past due period before previous period	804,639.02	0.10
31- 60 days past due previous period	685,381.96	0.09
31- 60 days past due current period	780,810.31	0.10
61-90 days past due		
61- 90 days past due period before previous period	305,919.23	0.04
61- 90 days past due previous period	461,810.61	0.06
61- 90 days past due current period	505,163.08	0.07

Performance data		
Number of contracts being 31 - 60 days delinquent	96	
Number of contracts being 61 - 90 days delinquent	49	
Balance in EUR of contracts being 31 - 60 days delinquent	780,810.31	
Balance in EUR of contracts being 61 - 90 days delinquent	505,163.08	
Defaulted amounts in EUR	298,174.10	
Cumulative defaulted amounts in EUR	2,067,530.12	
Recoveries in EUR	11,150.93	
Cumulative recoveries in EUR	24,595.86	









Reporting Date: Dec 11, 2023 Payment Date: Dec 20, 2023

Period No.: 14

Monthly Period: Nov, 2023

Interest Period: Nov 20, 2023 to Dec 20, 2023

= 30 days

8. Defaulted Amount & Recovery Amount

Collection Period		Number of Defaulted Agreements in Collection Period	Defaulted Amount in Collection Period	Aggregate Defaulted Amount Since Initial Cut-Off Date	Number of Tolerance Write-Off's*	Tolerance Write-Off Amount*	Aggregate Tolerance Write-Off Amount Since Initial Cut-Off Date *	Purchased Amount of New Receiveables	Aggregate Amount of Purchased Receivables	Cum. Default Ratio (in % of Aggr. Amount of Purch. Rec.)	Recovery	Recovery Total	Recovery Total (in % of Aggr. Defaulted Amount)
Sept - 22	1	0	n/a	n/a	n/a	n/a	n/a	844,199,946.02	844,199,946.02	n/a	n/a	n/a	n/a
Oct - 22	2	0	0.00	0.00	0	0.00	0.00	38,904,759.93	883,104,705.95	0.00%	0.00	0.00	0.00%
Nov - 22	3	0	0.00	0.00	0	0.00	0.00	40,498,482.59	923,603,188.54	0.00%	0.00	0.00	0.00%
Dec - 22	4	44	37.32	37.32	44	37.32	37.32	41,108,803.28	964,711,991.82	0.00%	0.00	0.00	0.00%
Jan - 23	5	55	4,994.25	5,031.57	33	57.80	95.12	41,238,155.17	1,005,950,146.99	0.00%	0.00	0.00	0.00%
Feb - 23	6	43	59,791.48	64,823.05	21	32.84	127.96	41,349,977.44	1,047,300,124.43	0.01%	0.00	0.00	0.00%
Mar - 23	7	51	97,777.00	162,600.05	32	38.11	166.07	41,971,248.29	1,089,271,372.72	0.01%	0.00	0.00	0.00%
Apr - 23	8	65	59,239.39	221,839.44	21	20.53	186.60	41,449,591.15	1,130,720,963.87	0.02%	1,576.14	1,576.14	0.71%
May - 23	9	43	217,190.13	439,029.57	14	3.66	190.26	42,194,729.15	1,172,915,693.02	0.04%	1,502.57	3,078.71	0.70%
June - 23	10	55	196,483.21	635,512.78	35	26.47	216.73	43,261,566.70	1,216,177,259.72	0.05%	215.19	3,293.90	0.52%
July - 23	11	52	241,426.09	876,938.87	22	0.22	216.95	43,091,358.86	1,259,268,618.58	0.07%	538.70	3,832.60	0.44%
Aug - 23	12	58	389,553.13	1,266,492.00	14	0.14	217.09	43,560,741.07	1,302,829,359.65	0.10%	4,618.84	8,451.44	0.67%
Sept - 23	13	53	238,619.94	1,505,111.94	23	10.20	227.29	44,072,682.55	1,346,902,042.20	0.11%	1,839.04	10,290.48	0.68%
Oct - 23	14	59	264,244.08	1,769,356.02	20	0.20	227.49	0.00	1,346,902,042.20	0.13%	3,154.45	13,444.93	0.76%
Nov - 23	15	65	298,174.10	2,067,530.12	22	9.94	237.43	0.00	1,346,902,042.20	0.15%	11,150.93	24,595.86	1.19%

^{*} tolerance write-off amount <=10 EUR









Reporting Date: Dec 11, 2023 Payment Date: Dec 20, 2023

Period No.: 14

Monthly Period: Nov, 2023

Interest Period: Nov 20, 2023 to Dec 20, 2023

= 30 days

8a. Defaulted Amount & Recovery Amount - Lease Level Data*

	Month / Year of Default	Month / Year of Lease Origination	Discounted Lease Balance (Initial)	Discounted Lease Balance at Default **	Recovery (Current Period)	Recovery Total	Discounted Lease Balance End of Period	Net Loss in %	Vehicle Type (New / Used)	Vehicle Class	Customer Type	Out of Deal (Month / Year)
96	Sept - 23	Dec - 20	3,263.78	1,705.71	0.00	0.00	1,705.71	52.26%	New	1 Series	Commercial	
97	Sept - 23	Dec - 20	16,081.13	10,882.67	0.00	0.00	10,882.67	67.67%	New	X7 Series	Commercial	
98	Sept - 23	Mar - 21	5,442.83	3,672.78	510.78	510.78	3,162.00	58.09%	New	MINI Hatch	Commercial	
99	Sept - 23	Mar - 21	2,824.76	1,480.76	322.01	322.01	1,158.75	41.02%	New	MINI Hatch	Private Individual	
100	Sept - 23	Mar - 21	17,433.27	11,905.58	0.00	0.00	11,905.58	68.29%	New	X5 Series	Commercial	
101	Sept - 23	Apr - 21	7,482.18	3,366.99	0.00	0.00	3,366.99	45.00%	New	1 Series	Commercial	
102	Sept - 23	June - 21	6,166.64	4,169.80	733.39	733.39	3,436.41	55.73%	New	MINI Hatch	Commercial	
103	Sept - 23	July - 21	10,944.03	9,058.82	0.00	0.00	9,058.82	82.77%	New	X4 Series	Private Individual	
104	Sept - 23	Sept - 21	14,839.68	11,926.80	0.00	0.00	11,926.80	80.37%	New	X3 Series	Commercial	
105	Sept - 23	Nov - 21	42,360.49	33,243.48	0.00	0.00	33,243.48	78.48%	Used	8 Series	Commercial	
106	Sept - 23	Dec - 21	12,398.10	9,966.59	0.00	0.00	9,966.59	80.39%	New	X3 Series	Private Individual	
107	Sept - 23	Jan - 22	17,535.16	13,348.95	0.00	0.00	13,348.95	76.13%	New	4 Series	Commercial	
108	Sept - 23	Jan - 22	8,461.79	6,482.21	0.00	0.00	6,482.21	76.61%	New	MINI Hatch	Commercial	
109	Sept - 23	Mar - 22	8,366.53	6,964.98	1,683.31	1,683.31	5,281.67	63.13%	New	2 Series	Private Individual	
110	Sept - 23	June - 22	17,278.02	15,077.99	1,594.23	1,594.23	13,483.76	78.04%	New	MINI Hatch	Commercial	
111	Sept - 23	June - 22	18,944.05	14,132.40	0.00	0.00	14,132.40	74.60%	New	X3 Series	Commercial	
112	Sept - 23	Aug - 22	26,649.73	24,697.55	1,256.19	1,256.19	23,441.36	87.96%	New	5 Series	Commercial	
113	Sept - 23	Aug - 22	50,863.76	44,845.77	0.00	0.00	44,845.77	88.17%	New	7 Series	Commercial	
114	Oct - 23	July - 20	13,574.91	9,498.86	0.00	0.00	9,498.86	69.97%	New	X5 Series	Commercial	
115	Oct - 23	Sept - 20	6,293.23	2,291.80	0.00	0.00	2,291.80	36.42%	New	X3 Series	Private Individual	
116	Oct - 23	Mar - 21	22,275.06	11,340.70	0.00	0.00	11,340.70	50.91%	New	X7 Series	Commercial	
117	Oct - 23	May - 21	24,421.27	19,780.50	0.00	0.00	19,780.50	81.00%	New	5 Series	Commercial	
118	Oct - 23	May - 21	6,193.09	3,510.63	0.00	0.00	3,510.63	56.69%	New	X1 Series	Private Individual	
119	Oct - 23	June - 21	10,740.16	4,649.24	-132.52	-132.52	4,781.76	44.52%	New	X3 Series	Private Individual	
120	Oct - 23	July - 21	20,069.62	11,885.74	0.00	0.00	11,885.74	59.22%	New	7 Series	Commercial	
121	Oct - 23	Sept - 21	11,393.89	9,527.92	0.00	0.00	9,527.92	83.62%	New	3 Series	Commercial	
122	Oct - 23	Oct - 21	21,327.97	16,602.65	0.00	0.00	16,602.65	77.84%	New	X6 Series	Commercial	
123	Oct - 23	Oct - 21	2,200.03	967.78	0.00	0.00	967.78	43.99%	New	MINI Hatch	Commercial	
124	Oct - 23	Nov - 21	5,270.88	4,633.42	0.00	0.00	4,633.42	87.91%	New	1 Series	Commercial	
125	Oct - 23	Dec - 21	9,868.02	5,183.54	5,183.54	5,183.54	0.00	0.00%	New	X3 Series	Commercial	
126	Oct - 23	Dec - 21	8,654.89	7,408.31	0.00	0.00	7,408.31	85.60%	New	X1 Series	Commercial	
127	Oct - 23	Dec - 21	14,655.87	11,223.63	0.00	0.00	11,223.63	76.58%	New	4 Series	Commercial	









Reporting Date: Dec 11, 2023 Payment Date: Dec 20, 2023

Period No.: 14

Monthly Period: Nov, 2023 Interest Period: Nov 20, 2023 to Dec 20, 2023

= 30 days

8a. Defaulted Amount & Recovery Amount - Lease Level Data*

	Month / Year of Default	Month / Year of Lease Origination	Discounted Lease Balance (Initial)	Discounted Lease Balance at Default **	Recovery (Current Period)	Recovery Total	Discounted Lease Balance End of Period	Net Loss in %	Vehicle Type (New / Used)	Vehicle Class	Customer Type	Out of Deal (Month / Year)
128	Oct - 23	Jan - 22	4,191.37	3,545.08	0.00	0.00	3,545.08	84.58%	Used	MINI Hatch	Commercial	
129	Oct - 23	Mar - 22	11,578.54	9,148.52	0.00	0.00	9,148.52	79.01%	New	3 Series	Commercial	
130	Oct - 23	Apr - 22	16,596.72	13,247.68	0.00	0.00	13,247.68	79.82%	New	5 Series	Commercial	
131	Oct - 23	Apr - 22	10,749.55	8,749.54	0.00	0.00	8,749.54	81.39%	New	1 Series	Private Individual	
132	Oct - 23	May - 22	37,987.05	29,218.58	0.00	0.00	29,218.58	76.92%	New	X7 Series	Commercial	
133	Oct - 23	May - 22	5,488.95	4,634.04	0.00	0.00	4,634.04	84.42%	New	MINI Hatch	Commercial	
134	Oct - 23	June - 22	5,456.98	4,600.10	0.00	0.00	4,600.10	84.30%	New	MINI Hatch	Commercial	
135	Oct - 23	June - 22	15,565.17	11,843.22	0.00	0.00	11,843.22	76.09%	New	X3 Series	Commercial	
136	Oct - 23	July - 22	14,485.95	11,380.40	0.00	0.00	11,380.40	78.56%	New	4 Series	Commercial	
137	Oct - 23	July - 22	8,854.39	6,960.72	0.00	0.00	6,960.72	78.61%	New	MINI Hatch	Private Individual	
138	Oct - 23	July - 22	10,700.97	8,773.12	0.00	0.00	8,773.12	81.98%	New	MINI Clubman	Commercial	
139	Oct - 23	Aug - 22	13,485.39	11,237.84	0.00	0.00	11,237.84	83.33%	New	MINI Hatch	Commercial	
140	Oct - 23	Sept - 22	16,405.74	16,350.22	0.00	0.00	16,350.22	99.66%	New	5 Series	Commercial	
141	Nov - 23	Nov - 20	8,878.25	6,247.30	0.00	0.00	6,247.30	70.37%	New	X1 Series	Commercial	
142	Nov - 23	Dec - 20	5,350.91	3,269.66	0.00	0.00	3,269.66	61.10%	New	MINI Hatch	Private Individual	
143	Nov - 23	Mar - 21	11,368.17	7,698.76	0.00	0.00	7,698.76	67.72%	New	4 Series	Commercial	
144	Nov - 23	June - 21	13,264.53	8,922.99	0.00	0.00	8,922.99	67.27%	New	3 Series	Commercial	
145	Nov - 23	July - 21	5,068.10	2,685.24	0.00	0.00	2,685.24	52.98%	New	1 Series	Private Individual	
146	Nov - 23	Aug - 21	12,210.50	7,679.50	0.00	0.00	7,679.50	62.89%	New	3 Series	Commercial	
147	Nov - 23	Sept - 21	8,048.89	4,550.01	0.00	0.00	4,550.01	56.53%	New	3 Series	Private Individual	
148	Nov - 23	Sept - 21	12,465.08	7,978.91	0.00	0.00	7,978.91	64.01%	New	X3 Series	Commercial	
149	Nov - 23	Oct - 21	9,119.83	6,004.29	0.00	0.00	6,004.29	65.84%	New	X1 Series	Commercial	
150	Nov - 23	Dec - 21	22,344.81	17,723.19	0.00	0.00	17,723.19	79.32%	New	Z4 Series	Commercial	
151	Nov - 23	Dec - 21	14,105.60	12,018.89	0.00	0.00	12,018.89	85.21%	New	MINI Hatch	Private Individual	
152	Nov - 23	Dec - 21	2,974.18	1,539.53	0.00	0.00	1,539.53	51.76%	New	i3 Series	Commercial	
153	Nov - 23	Dec - 21	16,864.67	11,534.78	0.00	0.00	11,534.78	68.40%	New	3 Series	Commercial	
154	Nov - 23	Jan - 22	11,428.46	7,883.03	0.00	0.00	7,883.03	68.98%	New	3 Series	Commercial	
155	Nov - 23	Jan - 22	3,361.19	1,939.57	0.00	0.00	1,939.57	57.70%	New	X1 Series	Private Individual	
156	Nov - 23	Jan - 22	3,212.14	1,793.42	0.00	0.00	1,793.42	55.83%	New	i3 Series	Commercial	
157	Nov - 23	Feb - 22	3,089.09	1,823.89	0.00	0.00	1,823.89	59.04%	New	i3 Series	Commercial	
158	Nov - 23	Feb - 22	2,877.44	1,698.92	0.00	0.00	1,698.92	59.04%	New	i3 Series	Commercial	
159	Nov - 23	Feb - 22	2,881.38	1,703.95	0.00	0.00	1,703.95	59.14%	New	i3 Series	Commercial	









Reporting Date: Dec 11, 2023 Payment Date: Dec 20, 2023

Period No.: 14

Monthly Period: Nov, 2023

Interest Period: Nov 20, 2023 to Dec 20, 2023 = 30 days

8a. Defaulted Amount & Recovery Amount - Lease Level Data*

	Month / Year of Default	Month / Year of Lease Origination	Discounted Lease Balance (Initial)	Discounted Lease Balance at Default **	Recovery (Current Period)	Recovery Total	Discounted Lease Balance End of Period	Net Loss in %	Vehicle Type (New / Used)	Vehicle Class	Customer Type	Out of Deal (Month / Year)
160	Nov - 23	Mar - 22	17,717.12	3,695.58	0.00	0.00	3,695.58	20.86%	New	X4 Series	Private Individual	
161	Nov - 23	May - 22	6,989.02	4,370.28	0.00	0.00	4,370.28	62.53%	New	X1 Series	Private Individual	
162	Nov - 23	May - 22	10,287.43	7,222.96	0.00	0.00	7,222.96	70.21%	New	3 Series	Commercial	
163	Nov - 23	June - 22	27,825.43	18,930.89	0.00	0.00	18,930.89	68.03%	New	X5 Series	Commercial	
164	Nov - 23	June - 22	33,444.58	26,003.97	0.00	0.00	26,003.97	77.75%	New	X6 Series	Private Individual	
165	Nov - 23	June - 22	6,730.44	5,138.74	0.00	0.00	5,138.74	76.35%	New	Group Others	Commercial	
166	Nov - 23	June - 22	19,000.58	15,781.48	0.00	0.00	15,781.48	83.06%	New	2 Series	Commercial	
167	Nov - 23	June - 22	13,061.49	9,438.90	0.00	0.00	9,438.90	72.27%	New	X1 Series	Commercial	
168	Nov - 23	July - 22	9,545.80	7,022.53	0.00	0.00	7,022.53	73.57%	New	MINI Clubman	Commercial	
169	Nov - 23	Aug - 22	38,025.40	30,574.87	0.00	0.00	30,574.87	80.41%	New	3 Series	Commercial	
170	Nov - 23	Sept - 22	17,104.82	14,318.24	0.00	0.00	14,318.24	83.71%	New	X4 Series	Private Individual	
171	Nov - 23	Sept - 22	3,906.63	3,406.78	0.00	0.00	3,406.78	87.21%	New	i3 Series	Commercial	
172	Nov - 23	Dec - 22	31,652.69	29,259.86	0.00	0.00	29,259.86	92.44%	New	5 Series	Private Individual	

*Applicable only if leases have defaulted. Does not include defaulted amounts less than 10 EUR.

^{**}This amount mostly includes proceeds from vehicle sale.









Reporting Date: Dec 11, 2023 Payment Date: Dec 20, 2023

Period No.: 14

Monthly Period: Nov, 2023 Interest Period: Nov 20, 2023 to Dec 20, 2023

= 30 days

8b. Defaulted Amount & Recovery Amount - Lease Level Data* (Out of Deal)

	Month / Year of Default	Month / Year of Lease Origination	Discounted Lease Balance (Initial)	Discounted Lease Balance at Default **	Recovery (Current Period)	Recovery Total	Discounted Lease Balance End of Period	Net Loss in %	Vehicle Type (New / Used)	Vehicle Class	Customer Type	Out of Deal (Month / Year)
148	Oct - 23	Mar - 20	2,721.89	1,251.29	0.00	0.00	1,251.29	45.97%	New	4 Series	Private Individual	Oct - 23
149	Oct - 23	Mar - 20	1,706.64	236.56	0.00	0.00	236.56	13.86%	New	1 Series	Private Individual	Oct - 23
150	Oct - 23	Sept - 20	5,275.40	1,923.71	0.00	0.00	1,923.71	36.47%	New	X3 Series	Commercial	Oct - 23
151	Oct - 23	Sept - 20	4,771.76	484.89	0.00	0.00	484.89	10.16%	New	1 Series	Commercial	Oct - 23
152	Oct - 23	Sept - 20	2,060.73	37.74	0.00	0.00	37.74	1.83%	New	2 Series	Commercial	Oct - 23
153	Oct - 23	Sept - 20	1,835.20	16.96	0.00	0.00	16.96	0.92%	New	3 Series	Commercial	Oct - 23
154	Oct - 23	Sept - 20	795.61	148.30	0.00	0.00	148.30	18.64%	New	MINI Hatch	Private Individual	Oct - 23
155	Oct - 23	Sept - 20	3,814.49	439.93	0.00	0.00	439.93	11.53%	New	5 Series	Commercial	Oct - 23
156	Oct - 23	Sept - 20	6,774.07	302.32	0.00	0.00	302.32	4.46%	New	5 Series	Private Individual	Oct - 23
157	Oct - 23	Oct - 20	2,889.56	128.96	0.00	0.00	128.96	4.46%	New	MINI Clubman	Commercial	Oct - 23
158	Oct - 23	Oct - 20	1,480.45	24.71	0.00	0.00	24.71	1.67%	New	MINI Hatch	Private Individual	Oct - 23
159	Oct - 23	May - 22	5,133.58	1,054.73	0.00	0.00	1,054.73	20.55%	Used	7 Series	Commercial	Oct - 23
160	Nov - 23	Oct - 19	3,797.59	316.81	0.00	0.00	316.81	8.34%	New	1 Series	Private Individual	Nov - 23
161	Nov - 23	Sept - 20	5,886.29	393.92	0.00	0.00	393.92	6.69%	New	4 Series	Commercial	Nov - 23
162	Nov - 23	Sept - 20	5,543.82	866.74	0.00	0.00	866.74	15.63%	New	2 Series	Private Individual	Nov - 23
163	Nov - 23	Oct - 20	13,275.06	260.37	0.00	0.00	260.37	1.96%	New	5 Series	Commercial	Nov - 23
164	Nov - 23	Oct - 20	9,051.23	378.07	0.00	0.00	378.07	4.18%	New	X5 Series	Commercial	Nov - 23
165	Nov - 23	Oct - 20	2,193.65	375.72	0.00	0.00	375.72	17.13%	New	MINI Clubman	Private Individual	Nov - 23
166	Nov - 23	Nov - 20	3,948.61	1,972.26	0.00	0.00	1,972.26	49.95%	New	X5 Series	Commercial	Nov - 23
167	Nov - 23	Mar - 21	6,149.20	2,273.06	0.00	0.00	2,273.06	36.97%	New	8 Series	Private Individual	Nov - 23
168	Nov - 23	Sept - 21	2,226.68	392.84	0.00	0.00	392.84	17.64%	New	Group Others	Private Individual	Nov - 23
169	Nov - 23	Sept - 21	6,753.19	1,007.67	0.00	0.00	1,007.67	14.92%	New	3 Series	Commercial	Nov - 23
170	Nov - 23	Oct - 21	5,823.56	65.79	0.00	0.00	65.79	1.13%	New	X3 Series	Commercial	Nov - 23

^{*}Applicable only if leases have defaulted. Does not include defaulted amounts less than 10 EUR.

^{**}This amount mostly includes proceeds from vehicle sale.









Monthly Investor Report

Reporting Date: Dec 11, 2023 Dec 20, 2023

Payment Date:

Period No.: 14 Monthly Period: Nov, 2023

Nov 20, 2023 to Dec 20, 2023 Interest Period:

= 30 days

9. Outstanding Notes Balance

1. Note Balance	All Notes	Class A		Class B
Initial Note Information				
ISIN code		XS25372497	786	XS2537250792
Currency		EUR		EUR
Legal final maturity		Oct 2030		Oct 2030
Rating (Fitch Moody's S&P DBRS)		AAA I N/A I AAA	A I N/A	N/A N/A N/A N/A
Initial notes aggregate principal outstanding balance	844,200,000.00	780,000,000		64,200,000.00
Nominal amount per note (in EUR)		100,000.0	0	100,000.00
Initial number of notes per class (in EUR)		7,800		642
Current Note Information				
Notes aggregate principal outstanding balance - BoP (in EUR)	798,944,213.00	734,744,213	3.00	64,200,000.00
Available distribution amount (in EUR)	55,437,722.92			
Additional purchase price	0.00			
Redemption per class (in EUR)		44,995,149	.15	0.00
Redemption per note (in EUR)		5,768.61		0.00
Notes aggregate principal outstanding balance - EoP (in EUR)	753,949,063.85	689,749,063	3.85	64,200,000.00
Current pool factor		0.88		1.00
2. Payments to Investor per Note		Class A		Class B
Interest Type		Floating Rate		Fixed Rate
Reference Rate		1M_EURIB	OR	NONE
Actual Interest Rate		3.839%		NONE
Spread		0.500%		0.00%
Coupon		4.339%		3.50%
Day count fraction		Actual/360		Actual/360
Interest days		30 days		30 days
Principal outstanding per note in EUR - BoP Principal repayment per note in EUR		94,197.9		100,000.00 0.00
Principal outstanding per note in EUR - EoP		5,768.61 88,429.37		100,000.00
Interest payment per Note in EUR		340.60		291.67
3.Credit Enhancement	Initial Period	Initial CE	Current Period	Current CE
Class A	780,000,000.00	8.50%	689,749,063.85	9.94%
Class B	64,200,000.00	0.90%	64,200,000.00	1.47%
Cash Reserve (+ Overcollateralisation)	7,598,000.00	-	11,106,291.65	-

BMW Bank GmbH complies with the retention requirement of a material net economic interest in accordance with article 6 of the Securitisation Regulation. A minimum of 5.0% of the net economic interest will be retained on an ongoing basis in form of retention of the Class B Notes and Subordinated Loan.









Reporting Date: Dec 11, 2023 Payment Date: Dec 20, 2023

Period No.: 14

Monthly Period: Nov, 2023

Interest Period: Nov 20, 2023 to Dec 20, 2023

= 30 days

9. Outstanding Notes Balance (Cont')

Clean-up Call Option

If the current aggregate discounted outstanding lease balance is less than 10.00% of the initial aggregate discounted outstanding lease balance on the issue date or if all outstanding Class A notes are repaid in full, the seller will have the option under the lease receivables purchase agreement to demand from the issuer the resale of all outstanding purchased lease receivables.

Current aggregate discounted outstanding lease balance at end of period

757,457,355.50

Clean-up option exercisable

No









Reporting Date: Dec 11, 2023
Payment Date: Dec 20, 2023

Period No.: 14

Monthly Period: Nov, 2023

Interest Period: Nov 20, 2023 to Dec 20, 2023

= 30 days

10. Initial Aggregate Lease Balance

Initial Portfolio

Group in EUR	Initial Aggregate Lease Balance in EUR	Initial Aggregate Lease Balance in %	Number of Contracts	Number of Contracts in %
	Dalalice III LON	Dalance III 70	Contracts	Contracts III 70
0,00 - 5.000,00	32,967,542.37	2.15%	9,588	9.35%
5.000,01 - 10.000,00	228,436,321.86	14.92%	29,626	28.88%
10.000,01 - 15.000,00	301,822,579.42	19.72%	24,612	23.99%
15.000,01 - 20.000,00	258,718,779.33	16.90%	14,965	14.59%
20.000,01 - 25.000,00	206,479,359.97	13.49%	9,256	9.02%
25.000,01 - 30.000,00	159,218,187.05	10.40%	5,830	5.68%
30.000,01 - 35.000,00	112,097,138.34	7.32%	3,479	3.39%
35.000,01 - 40.000,00	83,099,729.43	5.43%	2,231	2.17%
40.000,01 - 45.000,00	53,811,580.80	3.52%	1,273	1.24%
45.000,01 - 50.000,00	35,392,002.56	2.31%	750	0.73%
50.000,01 - 55.000,00	20,473,446.00	1.34%	392	0.38%
55.000,01 - 60.000,00	13,686,984.59	0.89%	239	0.23%
> 60.000,00	24,633,477.56	1.61%	353	0.34%
Total	1,530,837,129.28	100.00%	102,594	100.00%

WA: 14,921.31 MIN: 203.10 MAX: 114,724.80









Reporting Date: Dec 11, 2023
Payment Date: Dec 20, 2023

Period No.: 14

Monthly Period: Nov, 2023 Interest Period: Nov 20, 2023 to Dec 20, 2023

= 30 days

10. Initial Aggregate Lease Balance (Cont')

Current Portfolio:

Group in EUR	Initial Aggregate Lease			Number of
	Balance in EUR	Lease Balance in %	Contracts	Contracts in %
< 0,00	0.00	0.00%	0	0.00%
0,00 - 5.000,00	30,802,230.73	1.75%	8,955	8.20%
5.000,01 - 10.000,00	214,750,472.09	12.23%	27,573	25.25%
10.000,01 - 15.000,00	322,522,916.03	18.37%	26,247	24.04%
15.000,01 - 20.000,00	285,009,186.23	16.23%	16,473	15.09%
20.000,01 - 25.000,00	246,627,822.69	14.04%	11,035	10.11%
25.000,01 - 30.000,00	205,088,516.61	11.68%	7,508	6.88%
30.000,01 - 35.000,00	147,300,082.73	8.39%	4,570	4.19%
35.000,01 - 40.000,00	107,494,471.00	6.12%	2,885	2.64%
40.000,01 - 45.000,00	67,547,121.63	3.85%	1,597	1.46%
45.000,01 - 50.000,00	46,767,383.83	2.66%	991	0.91%
50.000,01 - 55.000,00	27,073,215.00	1.54%	518	0.47%
55.000,01 - 60.000,00	19,293,047.67	1.10%	337	0.31%
> 60.000,00	35,810,588.42	2.04%	503	0.46%
Total	1,756,087,054.66	100.00%	109,192	100.00%

WA: 16,082.56 MIN: 443.69 MAX: 128,609.76









Reporting Date: Dec 11, 2023 Payment Date: Dec 20, 2023

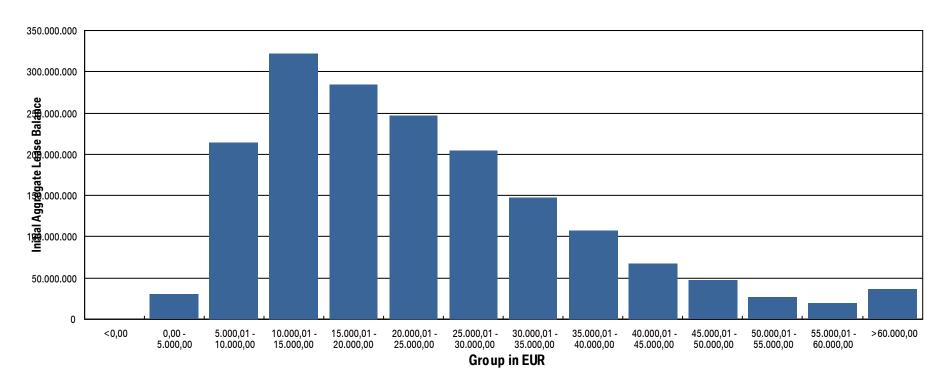
Period No.: 14

Monthly Period: Nov, 2023 Interest Period: Nov 20, 2023 to Dec 20, 2023

= 30 days

10.a Initial Aggregate Lease Balance (Graph)

Current Portfolio:











Reporting Date: Dec 11, 2023 Payment Date: Dec 20, 2023

Period No.: 14

Monthly Period: Nov, 2023 Interest Period: Nov 20, 20

Nov 20, 2023 to Dec 20, 2023 = 30 days

11. Aggregate Discounted Lease Balance

Initial Portfolio

Group in EUR	Current Aggregate Discounted Lease Balance in EUR	Discounted Lease	Contracts	Number of Contracts in %
0,00 - 5.000,00	108,283,159.49	12.83%	42,874	41.79%
5.000,01 - 10.000,00	216,986,392.10	25.70%	30,097	29.34%
10.000,01 - 15.000,00	176,598,241.67	20.92%	14,446	14.08%
15.000,01 - 20.000,00	125,061,945.56	14.81%	7,242	7.06%
20.000,01 - 25.000,00	86,101,374.31	10.20%	3,872	3.77%
25.000,01 - 30.000,00	54,259,768.34	6.43%	1,991	1.94%
30.000,01 - 35.000,00	34,063,798.58	4.04%	1,057	1.03%
35.000,01 - 40.000,00	19,139,401.15	2.27%	515	0.50%
40.000,01 - 45.000,00	10,032,716.93	1.19%	238	0.23%
45.000,01 - 50.000,00	6,091,283.84	0.72%	129	0.13%
50.000,01 - 55.000,00	3,651,611.24	0.43%	70	0.07%
55.000,01 - 60.000,00	2,075,119.63	0.25%	36	0.04%
> 60.000,00	1,855,133.18	0.22%	27	0.03%
Total	844,199,946.02	100.00%	102,594	100.00%

WA: 8,228.55 MIN: 14.55 MAX: 84,639.53









Reporting Date: Dec 11, 2023
Payment Date: Dec 20, 2023

Period No.: 14

Monthly Period: Nov, 2023 Interest Period: Nov 20, 20

Nov 20, 2023 to Dec 20, 2023 = 30 days

11. Aggregate Discounted Lease Balance (Cont')

Current Portfolio:

Group in EUR	Current Aggregate Discounted Lease Balance in EUR	Current Aggregate Discounted Lease Balance in %	Number of Contracts	Number of Contracts in %
0,00 - 5.000,00	124,922,529.97	16.49%	54,824	50.21%
5.000,01 - 10.000,00	208,880,356.07	27.58%	29,047	26.60%
10.000,01 - 15.000,00	161,947,002.91	21.38%	13,268	12.15%
15.000,01 - 20.000,00	111,129,024.80	14.67%	6,464	5.92%
20.000,01 - 25.000,00	65,285,417.28	8.62%	2,944	2.70%
25.000,01 - 30.000,00	38,709,710.14	5.11%	1,423	1.30%
30.000,01 - 35.000,00	19,262,666.24	2.54%	599	0.55%
35.000,01 - 40.000,00	10,334,503.99	1.36%	277	0.25%
40.000,01 - 45.000,00	6,603,810.42	0.87%	157	0.14%
45.000,01 - 50.000,00	3,618,566.98	0.48%	76	0.07%
50.000,01 - 55.000,00	2,613,346.81	0.35%	50	0.05%
55.000,01 - 60.000,00	1,200,519.34	0.16%	21	0.02%
> 60.000,00	2,949,900.55	0.39%	42	0.04%
Total	757,457,355.50	100.00%	109,192	100.00%

WA: 6,936.93 MIN: 0.00 MAX: 109,634.11









Reporting Date: Dec 11, 2023 Payment Date: Dec 20, 2023

Period No.: 14

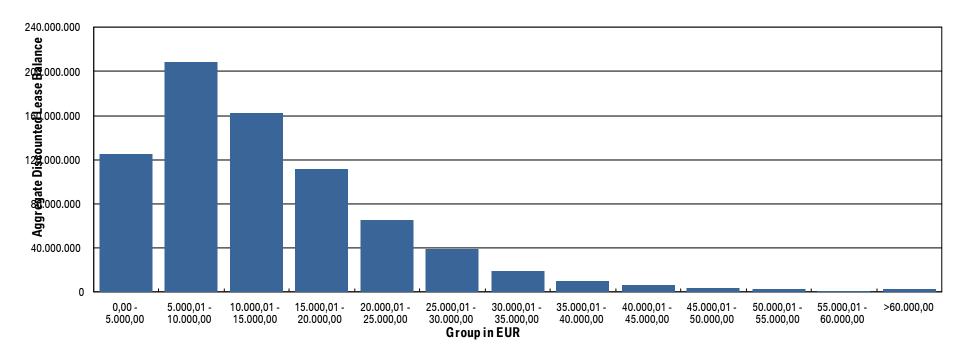
Monthly Period: Nov, 2023

Interest Period: Nov 20, 2023 to Dec 20, 2023

= 30 days

11. a Aggregate Discounted Lease Balance (Graph)

Current Portfolio:











Reporting Date: Dec 11, 2023
Payment Date: Dec 20, 2023

Period No.: 14

Monthly Period: Nov, 2023 Interest Period: Nov 20, 20

Nov 20, 2023 to Dec 20, 2023 = 30 days

12. Lessee Concentration

Current Portfolio:

Lessee	Current Aggregate Discounted Lease	Current Aggregate Discounted Lease	Number of Contracts	Number of Contracts in %
	Balance in EUR			Contracts III 70
	Balance in Eon	Dalance III 70		
1	435,046.19	0.06%	94	0.09%
2	353,696.82	0.05%	81	0.07%
3	348,148.76	0.05%	34	0.03%
4	279,640.63	0.04%	19	0.02%
5	262,322.72	0.03%	34	0.03%
6	253,897.48	0.03%	55	0.05%
7	251,850.77	0.03%	27	0.02%
8	228,653.81	0.03%	10	0.01%
9	212,816.40	0.03%	25	0.02%
10	201,649.54	0.03%	34	0.03%
11	187,800.38	0.02%	23	0.02%
12	185,925.55	0.02%	24	0.02%
13	184,723.05	0.02%	13	0.01%
14	178,895.39	0.02%	18	0.02%
15	178,001.45	0.02%	13	0.01%
16	176,632.83	0.02%	13	0.01%
17	174,317.12	0.02%	31	0.03%
18	168,022.77	0.02%	22	0.02%
19	162,503.19	0.02%	17	0.02%
20	159,852.06	0.02%	14	0.01%
Total	4,584,396.91	0.61%	601	0.55%

Total Portfolio Balance: 757,457,355.50









Reporting Date: Dec 11, 2023
Payment Date: Dec 20, 2023

Period No.: 14

Monthly Period: Nov, 2023 Interest Period: Nov 20, 2023 to Dec 20, 2023

= 30 days

13. Geographical Distribution

Initial Portfolio

Group in Region	Current Aggregate Discounted Lease Balance in EUR	Discounted Lease	Contracts	Number of Contracts in %
Post Code Area 0	39,724,533.83	4.71%	4,538	4.42%
Post Code Area 1	44,627,113.54	5.29%	5,037	4.91%
Post Code Area 2	76,859,647.17	9.10%	8,934	8.71%
Post Code Area 3	81,416,910.10	9.64%	10,174	9.92%
Post Code Area 4	101,819,975.58	12.06%	12,224	11.91%
Post Code Area 5	92,810,527.29	10.99%	11,112	10.83%
Post Code Area 6	103,494,197.82	12.26%	13,350	13.01%
Post Code Area 7	103,197,603.33	12.22%	13,149	12.82%
Post Code Area 8	124,808,070.33	14.78%	14,792	14.42%
Post Code Area 9	75,441,367.03	8.94%	9,284	9.05%
Total	844,199,946.02	100.00%	102,594	100.00%









Reporting Date: Dec 11, 2023
Payment Date: Dec 20, 2023

Period No.: 14

Monthly Period: Nov, 2023

Interest Period: Nov 20, 2023 to Dec 20, 2023 = 30 days

- 30

13. Geographical Distribution (Cont')

Current Portfolio:

Group in Region	Current Aggregate Discounted Lease Balance in EUR	Discounted Lease		Number of Contracts in %
Post Code Area 0	35,855,885.49	4.73%	4,789	4.39%
Post Code Area 1	39,487,674.70	5.21%	5,405	4.95%
Post Code Area 2	69,315,004.66	9.15%	9,680	8.87%
Post Code Area 3	71,806,179.43	9.48%	10,776	9.87%
Post Code Area 4	89,844,201.51	11.86%	12,870	11.79%
Post Code Area 5	84,256,874.93	11.12%	11,957	10.95%
Post Code Area 6	93,148,039.44	12.30%	14,128	12.94%
Post Code Area 7	93,666,432.88	12.37%	13,936	12.76%
Post Code Area 8	111,415,056.24	14.71%	15,708	14.39%
Post Code Area 9	68,574,181.49	9.05%	9,930	9.09%
Post Code Area Others	87,824.73	0.01%	13	0.01%
Total	757,457,355.50	100.00%	109,192	100.00%









Reporting Date: Dec 11, 2023 Payment Date: Dec 20, 2023

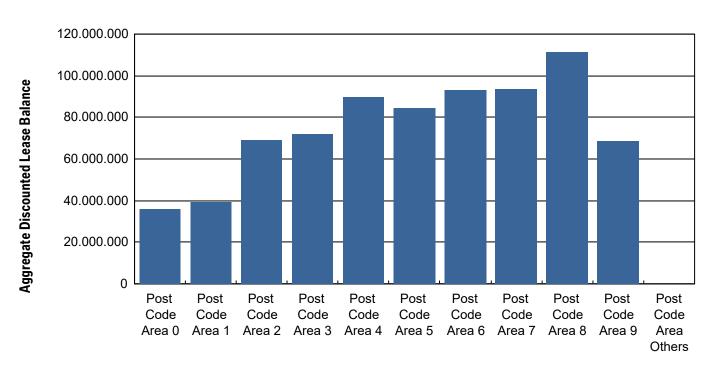
Period No.: 14 Monthly Period: Nov, 2023

Interest Period: Nov 20, 2023 to Dec 20, 2023

= 30 days

13.a Geographical Distribution (Graph)

Current Portfolio:





Group in Region









Reporting Date: Dec 11, 2023 Payment Date: Dec 20, 2023

Period No.: 14

Monthly Period: Nov, 2023 Interest Period: Nov 20, 2023 to Dec 20, 2023

= 30 days

14. Object Type

Initial Portfolio

Vehicle Type *	Current Aggregate Discounted Lease Balance in EUR	Discounted Lease	Contracts	
New	830,418,833.34	98.37%	101,275	98.71%
Used	13,781,112.68	1.63%	1,319	1.29%
Total	844,199,946.02	100.00%	102,594	100.00%

^{*}New Car: include, for the avoidance of doubt, demonstration cars.

Customer Type **	Current Aggregate Discounted Lease Balance in EUR	Discounted Lease	Contracts	
Commercial	473,071,886.27	56.04%	44,251	43.13%
Private Individual	371,128,059.75	43.96%	58,343	56.87%
Total	844,199,946.02	100.00%	102,594	100.00%

^{**} Private: include, for the avoidance of doubt, self-employed individuals.









Monthly Investor Report

Reporting Date: Dec 11, 2023 Payment Date: Dec 20, 2023

Period No.: 14

Monthly Period: Nov, 2023

Interest Period: Nov 20, 2023 to Dec 20, 2023

= 30 days

14. Object Type (Cont')

Current Portfolio

Vehicle Type *	Current Aggregate Discounted Lease Balance in EUR	Discounted Lease	Contracts	
New	742,384,683.94	98.01%	107,273	98.24%
Used	15,072,671.56	1.99%	1,919	1.76%
Total	757,457,355.50	100.00%	109,192	100.00%

^{*}New Car: include, for the avoidance of doubt, demonstration cars.

Customer Type **	Current Aggregate Discounted Lease Balance in EUR	Discounted Lease	Contracts	
Commercial	442,872,729.00	58.47%	49,650	45.47%
Private Individual	314,584,626.50	41.53%	59,542	54.53%
Total	757,457,355.50	100.00%	109,192	100.00%

^{**} Private: include, for the avoidance of doubt, self-employed individuals.









Monthly Investor Report

Reporting Date: Dec 11, 2023 Payment Date: Dec 20, 2023

Period No.: 14 Monthly Period: Nov

Monthly Period: Nov, 2023 Interest Period: Nov 20, 2023 to Dec 20, 2023

= 30 days

15. Delinquencies

Initial Portfolio

Days Past Due	Current Aggregate Discounted Lease Balance in EUR	Discounted Lease	Contracts	
1 - 30	0.00	0.00%	0	0.00%
31 - 60	0.00	0.00%	0	0.00%
61 - 90	0.00	0.00%	0	0.00%
91 - 120	0.00	0.00%	0	0.00%
> 120	0.00	0.00%	0	0.00%
Total	0.00	0.00%	0	0.00%

Current Portfolio

Days Past Due	Current Aggregate Discounted Lease Balance in EUR	Discounted Lease	Contracts	
1 - 30	2,045,716.13	0.27%	225	0.21%
31 - 60	780,810.31	0.10%	96	0.09%
61 - 90	505,163.08	0.07%	49	0.04%
91 - 120	389,695.82	0.05%	29	0.03%
>120	367,119.34	0.05%	37	0.03%
Total	4,088,504.68	0.54%	436	0.40%









Reporting Date: Dec 11, 2023
Payment Date: Dec 20, 2023

Period No.: 14

Monthly Period: Nov, 2023 Interest Period: Nov 20, 2023 to Dec 20, 2023

= 30 days

15. a Delinquency Analysis

Monthly Period	Performing in EUR	Delinquencies			
		31-60 Days Past Due in EUR	61-90 Days Past Due in EUR	91-120 Days Past Due in EUR	>120 Days Past Due in EUR
Oct - 22	844,199,974.46	0.00	0.00	0.00	0.00
Nov - 22	843,664,170.24	535,800.01	0.00	0.00	0.00
Dec - 22	843,447,059.55	401,182.88	351,732.57	0.00	0.00
Jan - 23	843,257,057.61	470,547.17	207,410.03	264,949.50	0.00
Feb - 23	842,953,760.57	586,811.30	293,538.02	165,400.25	200,404.56
Mar - 23	842,982,421.17	497,581.93	306,849.35	178,402.84	234,623.11
Apr - 23	842,684,076.96	683,219.56	307,709.81	188,754.00	336,238.88
May - 23	842,510,608.32	578,516.70	478,325.53	296,313.16	336,066.88
June - 23	842,498,650.05	472,276.63	407,622.62	389,627.02	431,803.19
July - 23	842,630,574.92	385,498.39	318,199.32	317,983.14	547,654.96
Aug - 23	842,576,681.06	652,595.75	272,865.68	272,516.71	425,266.93
Sept - 23	842,415,089.23	804,639.02	305,919.23	242,926.92	431,378.02
Oct - 23	799,012,429.23	685,381.96	461,810.61	214,381.97	381,480.92
Nov - 23	755,414,566.95	780,810.31	505,163.08	389,695.82	367,119.34









Monthly Investor Report

Reporting Date: Dec 11, 2023
Payment Date: Dec 20, 2023

Period No.: 14 Monthly Period: Nov

Monthly Period: Nov, 2023 Interest Period: Nov 20, 2023 to Dec 20, 2023

= 30 days

16. Seasoning

Initial Portfolio

Group in Months	Current Aggregate Discounted Lease Balance in EUR	Discounted Lease	Number of Contracts	
<= 6	356,639,631.59	42.25%	27,339	26.65%
> 6 - <= 12	252,470,683.11	29.91%	26,642	25.97%
> 12 - <= 24	170,239,583.65	20.17%	24,248	23.63%
> 24 - <= 36	54,239,653.46	6.42%	19,913	19.41%
> 36 - <= 42	9,418,609.11	1.12%	3,823	3.73%
> 42 - <= 48	1,024,762.22	0.12%	559	0.54%
> 48 - <= 53	143,028.46	0.02%	51	0.05%
>53	23,994.42	0.00%	19	0.02%
Total	844,199,946.02	100.00%	102,594	100.00%

WA: 10.18 MIN: 2.00 MAX: 63.00









Monthly Investor Report

 Payment Date:
 Dec 20, 2023

 Period No.:
 14

 Monthly Period:
 Nov, 2023

 Interest Period:
 Nov 20, 2023 to Dec 20, 2023

Dec 11, 2023

Reporting Date:

= 30 days

16. Seasoning (Cont')

Current Portfolio

Group in Months	Current Aggregate Discounted Lease Balance in EUR	Current Aggregate Discounted Lease Balance in %	Number of Contracts	
<= 6	38,035,368.01	5.02%	2,193	2.01%
> 6 - <= 12	177,637,541.97	23.45%	13,112	12.01%
>12 - <= 24	447,880,698.27	59.13%	61,430	56.26%
> 24 - <= 36	89,845,124.49	11.86%	29,514	27.03%
> 36 - <= 42	2,931,516.79	0.39%	1,324	1.21%
> 42 - <= 48	987,322.48	0.13%	1,519	1.39%
> 48 - <= 53	100,263.45	0.01%	42	0.04%
>53	39,520.04	0.01%	58	0.05%
Total	757,457,355.50	100.00%	109,192	100.00%

WA: 16.74 MIN: 4.00 MAX: 60.00









Reporting Date: Dec 11, 2023 Payment Date: Dec 20, 2023

Period No.: 14

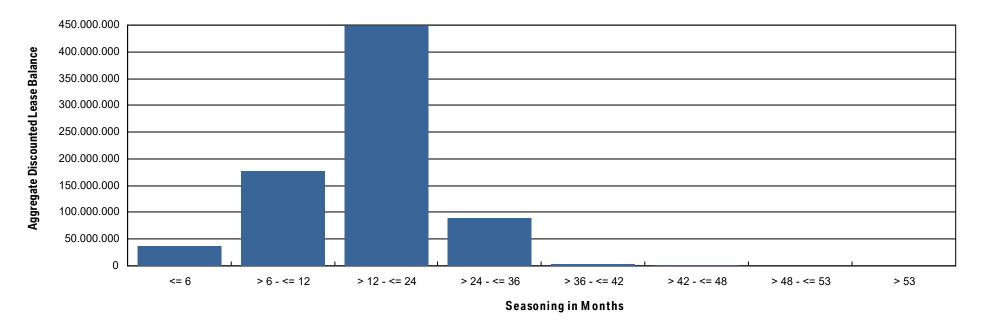
Monthly Period: Nov, 2023

Interest Period: Nov 20, 2023 to Dec 20, 2023

= 30 days

16.a Seasoning (Graph)

Current Portfolio











Monthly Investor Report

Reporting Date: Dec 11, 2023 Payment Date: Dec 20, 2023

Period No.: 14 Monthly Period: Nov

Monthly Period: Nov, 2023 Interest Period: Nov 20, 2023 to Dec 20, 2023

= 30 days

17. Remaining Term

Initial Portfolio

Group in Months	Current Aggregate Discounted Lease Balance in EUR	Discounted Lease	Contracts	
<= 6	18,297,871.46	2.17%	12,842	12.52%
> 6 - <= 12	40,960,626.76	4.85%	12,514	12.20%
> 12 - <= 24	196,985,091.65	23.33%	30,077	29.32%
> 24 - <= 36	447,753,404.88	53.04%	38,465	37.49%
> 36 - <= 42	66,787,582.43	7.91%	4,433	4.32%
> 42 - <= 48	71,823,444.60	8.51%	4,158	4.05%
> 48 - <= 53	461,667.20	0.05%	38	0.04%
> 53	1,130,257.04	0.13%	67	0.07%
Total	844,199,946.02	100.00%	102,594	100.00%

WA: 28.33 MIN: 3.00 MAX: 58.00









Monthly Investor Report

Reporting Date: Dec 11, 2023 Payment Date: Dec 20, 2023

Period No.: 14 Monthly Period: Nov

Monthly Period: Nov, 2023 Interest Period: Nov 20, 2023 to Dec 20, 2023

= 30 days

17. Remaining Term (Cont')

Current Portfolio

Group in Months	Current Aggregate Discounted Lease Balance in EUR	Discounted Lease	Contracts	
<= 6	15,984,669.80	2.11%	17,773	16.28%
> 6 - <= 12	76,357,833.96	10.08%	22,443	20.55%
>12 - <= 24	354,260,016.89	46.77%	46,373	42.47%
> 24 - <= 36	249,669,226.68	32.96%	19,179	17.56%
> 36 - <= 42	51,721,272.65	6.83%	2,966	2.72%
> 42 - <= 48	8,950,438.61	1.18%	436	0.40%
> 48 - <= 53	430,785.91	0.06%	19	0.02%
> 53	83,111.00	0.01%	3	0.00%
Total	757,457,355.50	100.00%	109,192	100.00%

WA: 22.97 MIN: 0.00 MAX: 55.00









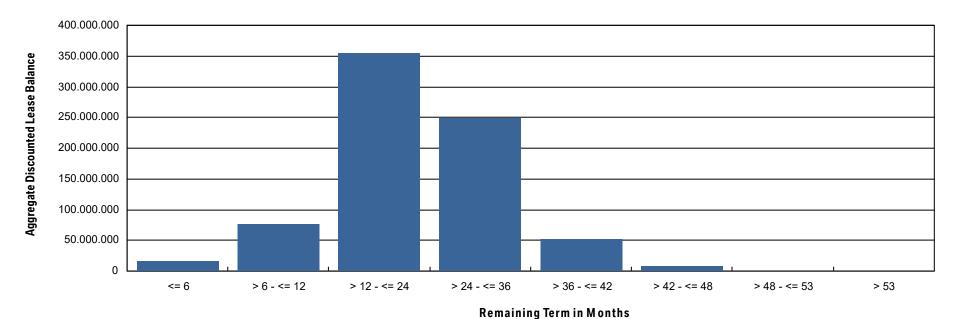
Reporting Date: Dec 11, 2023 Payment Date: Dec 20, 2023

Period No.: 14

Monthly Period: Nov, 2023 Interest Period: Nov 20, 2023 to Dec 20, 2023

= 30 days

17.a Remaining Term (Graph)











Monthly Investor Report

Reporting Date: Dec 11, 2023
Payment Date: Dec 20, 2023
Paying No. 14

Period No.: 14 Monthly Period: Nov, 2023

Interest Period: Nov 20, 2023 to Dec 20, 2023

= 30 days

18. Original Term

Initial Portfolio

Group in Months	Current Aggregate Discounted Lease Balance in EUR	Discounted Lease	Contracts	Number of Contracts in %
<= 6	11,445.83	0.00%	13	0.01%
> 6 - <= 12	289,461.77	0.03%	143	0.14%
> 12 - <= 24	30,072,820.92	3.56%	7,955	7.75%
> 24 - <= 36	580,585,974.05	68.77%	71,552	69.74%
> 36 - <= 42	43,233,451.17	5.12%	6,726	6.56%
> 42 - <= 48	186,916,375.90	22.14%	15,868	15.47%
> 48 - <= 53	51,966.46	0.01%	12	0.01%
>53	3,038,449.92	0.36%	325	0.32%
Total	844,199,946.02	100.00%	102,594	100.00%

WA: 38.51
MIN: 5.00
MAX: 66.00









Monthly Investor Report

Reporting Date: Dec 11, 2023 Payment Date: Dec 20, 2023

Period No.: 14

Monthly Period: Nov, 2023 Interest Period: Nov 20, 20

eriod: Nov 20, 2023 to Dec 20, 2023

= 30 days

18. Original Term (Cont')

Current Portfolio

Group in Months	Current Aggregate Discounted Lease Balance in EUR	Current Aggregate Discounted Lease Balance in %	Contracts	Number of Contracts in %
<= 6	0.00	0.00%	3	0.00%
> 6 - <= 12	142,983.38	0.02%	115	0.11%
> 12 - <= 24	12,852,283.47	1.70%	7,864	7.20%
> 24 - <= 36	479,721,808.00	63.33%	75,562	69.20%
> 36 - <= 42	31,198,255.14	4.12%	4,724	4.33%
> 42 - <= 48	230,096,961.40	30.38%	20,563	18.83%
> 48 - <= 53	60,558.38	0.01%	7	0.01%
>53	3,384,505.73	0.45%	354	0.32%
Total	757,457,355.50	100.00%	109,192	100.00%

WA: 39.71 MIN: 6.00 MAX: 60.00









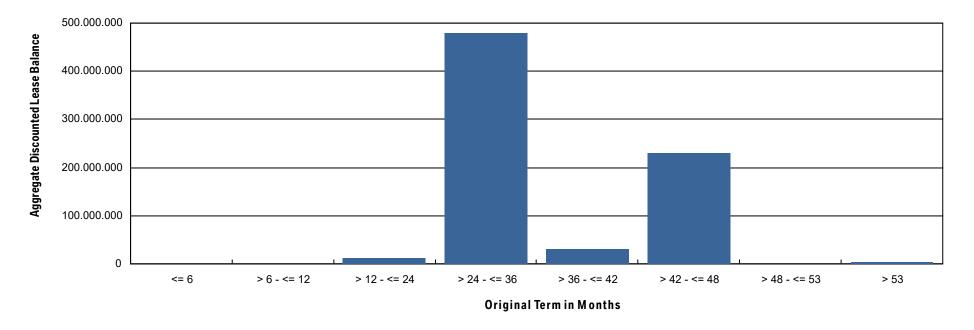
Reporting Date: Dec 11, 2023 Payment Date: Dec 20, 2023

Period No.: 14 Monthly Period: Nov

Monthly Period: Nov, 2023 Interest Period: Nov 20, 2023 to Dec 20, 2023

= 30 days

18.a Original Term (Graph)











Reporting Date: Dec 11, 2023 Payment Date: Dec 20, 2023

Period No.: 14

Monthly Period: Nov, 2023 Interest Period: Nov 20, 2023 to Dec 20, 2023

= 30 days

19. Vehicle Class

Initial Portfolio

Group in Vehicle Class	Current Aggregate Discounted Lease Balance in EUR	Current Aggregate Discounted Lease Balance in %	Number of Contracts	Number of Contracts in %
BMW 1 Series	56,256,791.15	6.66%	11,651	11.36%
BMW 2 Series	38,203,328.52	4.53%	6,102	5.95%
BMW 3 Series	83,903,914.14	9.94%	9,207	8.97%
BMW 4 Series	54,080,547.01	6.41%	3,840	3.74%
BMW 5 Series	84,080,656.91	9.96%	7,637	7.44%
BMW 6 Series	3,482,180.28	0.41%	329	0.32%
BMW 7 Series	13,001,244.80	1.54%	873	0.85%
BMW 8 Series	14,260,399.43	1.69%	704	0.69%
BMW Group Others	9,181,406.24	1.09%	738	0.72%
BMW i3 Series	31,665,366.41	3.75%	7,856	7.66%
BMW i8 Series	873,403.39	0.10%	73	0.07%
BMW iX	11,263,958.71	1.33%	376	0.37%
BMW X1 Series	71,789,512.49	8.50%	10,878	10.60%
BMW X2 Series	22,348,446.89	2.65%	3,800	3.70%
BMW X3 Series	98,747,567.71	11.70%	9,439	9.20%
BMW X4 Series	18,450,737.33	2.19%	1,670	1.63%
BMW X5 Series	86,807,078.91	10.28%	4,903	4.78%
BMW X6 Series	18,480,318.17	2.19%	917	0.89%
BMW X7 Series	9,788,893.20	1.16%	486	0.47%
BMW Z4 Series	14,933,150.82	1.77%	1,517	1.48%
MINI Clubman	9,741,029.68	1.15%	1,878	1.83%
MINI Hatch	92,860,013.83	11.00%	17,720	17.27%
Total	844,199,946.02	100.00%	102,594	100.00%









Reporting Date: Dec 11, 2023
Payment Date: Dec 20, 2023

Period No.: 14

Interest Period:

Monthly Period: Nov, 2023

l: Nov 20, 2023 to Dec 20, 2023 = 30 days

19. Vehicle Class (Cont')

Group in Vehicle Class	Current Aggregate	Current Aggregate	Number of	Number of
	Discounted Lease Balance in EUR	Discounted Lease Balance in %	Contracts	Contracts in %
	Dalatice III EUR	Dalatice III %		
BMW 1 Series	46,131,768.81	6.09%	11,544	10.57%
BMW 2 Series	38,623,530.86	5.10%	6,483	5.94%
BMW 3 Series	73,496,752.52	9.70%	9,655	8.84%
BMW 4 Series	60,369,961.39	7.97%	5,065	4.64%
BMW 5 Series	70,367,697.20	9.29%	7,269	6.66%
BMW 6 Series	2,245,047.83	0.30%	232	0.21%
BMW 7 Series	8,194,201.62	1.08%	675	0.62%
BMW 8 Series	11,606,273.38	1.53%	654	0.60%
BMW Group Others	8,410,614.27	1.11%	879	0.81%
BMW i3 Series	19,625,425.00	2.59%	8,512	7.80%
BMW i8 Series	277,411.92	0.04%	34	0.03%
BMW iX	13,911,695.56	1.84%	618	0.57%
BMW X1 Series	61,650,169.76	8.14%	10,875	9.96%
BMW X2 Series	17,934,871.98	2.37%	3,398	3.11%
BMW X3 Series	88,038,987.95	11.62%	10,133	9.28%
BMW X4 Series	14,962,087.70	1.98%	1,534	1.40%
BMW X5 Series	82,218,035.39	10.85%	5,670	5.19%
BMW X6 Series	15,641,143.86	2.06%	979	0.90%
BMW X7 Series	9,397,418.94	1.24%	525	0.48%
BMW Z4 Series	12,320,866.98	1.63%	1,574	1.44%
MINI Clubman	7,973,463.41	1.05%	1,658	1.52%
MINI Hatch	94,059,929.17	12.42%	21,226	19.44%
Total	757,457,355.50	100.00%	109,192	100.00%









Reporting Date: Dec 11, 2023
Payment Date: Dec 20, 2023

Period No.: 14

Monthly Period: Nov, 2023

Interest Period: Nov 20, 2023 to Dec 20, 2023

= 30 days

20. Payment Type

Initial Portfolio

Group in Payment Type	Current Aggregate Discounted Lease Balance in EUR	Discounted Lease	Contracts	
Direct Debit	842,005,097.19	99.74%	102,354	99.77%
Self Payment	2,194,848.83	0.26%	240	0.23%
Total	844,199,946.02	100.00%	102,594	100.00%

Group in Payment Type	Current Aggregate Discounted Lease Balance in EUR	Discounted Lease	Contracts	
Direct Debit	753,621,235.41	99.49%	108,700	99.55%
Self Payment	3,836,120.09	0.51%	492	0.45%
Total	757,457,355.50	100.00%	109,192	100.00%









Reporting Date: Dec 11, 2023
Payment Date: Dec 20, 2023

Period No.: 14

Monthly Period: Nov, 2023

Interest Period: Nov 20, 2023 to Dec 20, 2023

= 30 days

21. Contracts Per Lessee

Initial Portfolio

Number of Contracts	Current Aggregate Discounted Lease Balance in EUR	Discounted Lease	Contracts	
1	699,502,096.64	82.86%	88,135	85.91%
2 - 4	120,537,579.76	14.28%	11,553	11.26%
5 - 7	10,764,456.81	1.28%	1,153	1.12%
8 - 10	3,285,675.12	0.39%	361	0.35%
>10	10,110,137.69	1.20%	1,392	1.36%
Total	844,199,946.02	100.00%	102,594	100.00%

Number of Contracts	Current Aggregate Discounted Lease Balance in EUR	Discounted Lease	Contracts	
1	619,997,820.81	81.85%	92,344	84.57%
2 - 4	115,649,427.65	15.27%	13,412	12.28%
5 - 7	10,871,641.80	1.44%	1,373	1.26%
8 - 10	3,513,867.99	0.46%	459	0.42%
>10	7,424,597.25	0.98%	1,604	1.47%
Total	757,457,355.50	100.00%	109,192	100.00%









Reporting Date: Dec 11, 2023 Payment Date: Dec 20, 2023

Period No.: 14

Monthly Period: Nov, 2023

Interest Period: Nov 20, 2023 to Dec 20, 2023

= 30 days

22. Amortisation

Initial Portfolio

Period	Month / Year	Principal Balance in EUR
0	Sept, 2022	844,199,946.02
1	Oct, 2022	807,698,828.55
2	Nov, 2022	771,015,201.13
3	Dec, 2022	735,189,464.60
4	Jan, 2023	700,563,632.20
5	Feb, 2023	666,740,621.12
6	Mar, 2023	633,721,336.43
7	Apr, 2023	601,447,077.62
8	May, 2023	569,731,012.03
9	June, 2023	538,640,056.59
10	July, 2023	508,369,925.57
11	Aug, 2023	478,713,810.08
12	Sept, 2023	449,579,739.95
13	Oct, 2023	421,008,924.83
14	Nov, 2023	393,004,852.10
15	Dec, 2023	365,846,616.23
16	Jan, 2024	339,275,454.57
17	Feb, 2024	313,140,371.54
18	Mar, 2024	287,503,462.71
19	Apr, 2024	262,471,476.20
20	May, 2024	238,196,639.80
21	June, 2024	215,076,558.91
22	July, 2024	193,199,007.46
23	Aug, 2024	172,330,635.11
24	Sept, 2024	152,401,190.67
25	Oct, 2024	133,629,942.28
26	Nov, 2024	116,126,207.75
27	Dec, 2024	100,137,840.46
28	Jan, 2025	85,422,909.62
29	Feb, 2025	71,900,277.56
30	Mar, 2025	59,743,709.34

Period	Month / Year	Principal Balance in EUR	Reduction in EUR
14	Nov, 2023	757,457,355.50	
15	Dec, 2023	709,822,823.17	47,634,532.33
16	Jan, 2024	669,528,038.57	40,294,784.60
17	Feb, 2024	629,630,278.35	39,897,760.22
18	Mar, 2024	590,206,267.66	39,424,010.69
19	Apr., 2024	551,374,031.67	38,832,235.99
20	May, 2024	513,317,064.62	38,056,967.05
21	June, 2024	476,458,878.90	36,858,185.72
22	July, 2024	440,884,625.98	35,574,252.92
23	Aug, 2024	406,415,618.94	34,469,007.04
24	Sept, 2024	373,019,042.50	33,396,576.44
25	Oct, 2024	340,898,832.90	32,120,209.60
26	Nov, 2024	310,176,280.61	30,722,552.29
27	Dec, 2024	281,129,106.40	29,047,174.21
28	Jan, 2025	253,460,859.46	27,668,246.94
29	Feb, 2025	227,073,577.73	26,387,281.73
30	Mar, 2025	202,151,408.88	24,922,168.85
31	Apr, 2025	179,100,217.37	23,051,191.51
32	May, 2025	157,800,922.77	21,299,294.60
33	June, 2025	138,584,689.97	19,216,232.80
34	July, 2025	121,450,026.24	17,134,663.73
35	Aug, 2025	106,009,481.96	15,440,544.28
36	Sept, 2025	91,905,110.20	14,104,371.76
37	Oct, 2025	79,122,211.27	12,782,898.93
38	Nov, 2025	67,782,735.25	11,339,476.02
39	Dec, 2025	58,109,294.32	9,673,440.93
40	Jan, 2026	49,542,904.21	8,566,390.11
41	Feb, 2026	41,742,671.75	7,800,232.46
42	Mar, 2026	34,747,600.14	6,995,071.61
43	Apr, 2026	28,691,741.67	6,055,858.47
44	May, 2026	23,413,036.52	5,278,705.15









Reporting Date: Dec 11, 2023 Payment Date: Dec 20, 2023

Period No.: 14

Monthly Period: Nov, 2023

Interest Period: Nov 20, 2023 to Dec 20, 2023

= 30 days

22. Amortisation

Initial Portfolio

Period	Month / Year	Principal Balance in EUR
31	Apr, 2025	49,307,049.40
32	May, 2025	40,506,736.61
33	June, 2025	33,651,491.51
34	July, 2025	28,739,656.54
35	Aug, 2025	24,789,922.77
36	Sept, 2025	21,027,441.93
37	Oct, 2025	17,505,452.07
38	Nov, 2025	14,240,700.17
39	Dec, 2025	11,301,778.73
40	Jan, 2026	8,668,364.35
41	Feb, 2026	6,307,071.81
42	Mar, 2026	4,231,260.96
43	Apr, 2026	2,561,225.69
44	May, 2026	1,288,209.94
45	June, 2026	529,198.65
46	July, 2026	268,489.84
47	Aug, 2026	233,931.77
48	Sept, 2026	200,735.23
49	Oct, 2026	168,657.99
50	Nov, 2026	137,550.21
51	Dec, 2026	109,490.06
52	Jan, 2027	84,135.08
53	Feb, 2027	60,708.98
54	Mar, 2027	40,055.29
55	Apr, 2027	24,517.18
56	May, 2027	12,753.10
57	June, 2027	3,890.11
58	July, 2027	0.00

Period	Month / Year	Principal Balance in EUR	Reduction in EUR
45	June, 2026	18,972,549.92	4,440,486.60
46	July, 2026	15,320,552.37	3,651,997.55
47	Aug, 2026	12,183,501.87	3,137,050.50
48	Sept, 2026	9,440,372.04	2,743,129.83
49	Oct, 2026	7,095,091.55	2,345,280.49
50	Nov, 2026	5,187,725.63	1,907,365.92
51	Dec, 2026	3,792,292.76	1,395,432.87
52	Jan, 2027	2,717,371.66	1,074,921.10
53	Feb, 2027	1,822,217.28	895,154.38
54	Mar, 2027	1,131,700.82	690,516.46
55	Apr, 2027	671,036.64	460,664.18
56	May, 2027	350,805.60	320,231.04
57	June, 2027	174,594.79	176,210.81
58	July, 2027	108,512.54	66,082.25
59	Aug, 2027	82,161.99	26,350.55
60	Sept, 2027	61,227.37	20,934.62
61	Oct, 2027	45,714.49	15,512.88
62	Nov, 2027	32,521.79	13,192.70
63	Dec, 2027	22,630.88	9,890.91
64	Jan, 2028	15,244.35	7,386.53
65	Feb, 2028	9,381.65	5,862.70
66	Mar, 2028	4,562.73	4,818.92
67	Apr, 2028	1,956.84	2,605.89
68	May, 2028	531.85	1,424.99
69	June, 2028	0.00	531.85
70	July, 2028	0.00	0.00
71	Aug, 2028	0.00	0.00
72	Sept, 2028	0.00	0.00









Monthly Investor Report

23. Priority of Payments

All amounts in EUR

Available Distribution Amount	+	55,437,722.92
Taxes	-	0.00
Trustee Payment	-	0.00
Senior Expenses	-	641.63
Swap Net Payment	-	0.00
Class A Interest	-	2,656,680.00
Class B Interest	-	187,252.14
Cash Reserve	-	7,598,000.00
Replenishment Amount	-	0.00
Principal Class A	-	44,995,149.15
Principal Class B	-	0.00
Swap Termination Event	-	0.00
Subordinated Loan Interest	-	0.00
Subordinated Loan Principal	-	0.00
Seller	-	0.00

Reporting Date: Dec 11, 2023 Payment Date: Dec 20, 2023

Period No.: 14

Monthly Period: Nov, 2023 Interest Period: Nov 20, 2023 to Dec 20, 2023

= 30 days









Reporting Date: Dec 11, 2023 Payment Date: Dec 20, 2023

Period No.: 14

Monthly Period: Nov, 2023 Interest Period: Nov 20, 2023 to Dec 20, 2023

= 30 days

24. Transaction Costs

Transaction Costs (in EUR)	Class A	Class B	Subordinated Loan	Total
Senior Expenses				641.63
Interest accrued for the Period	2,656,680.00	187,252.14	36,970.60	2,880,902.74
Interest payments for the Period	2,656,680.00	187,252.14	0.00	2,843,932.14
Cumulative Interest Payments	30,187,248.00	2,658,952.14	355,176.12	33,201,376.26
Unpaid Interest for the Period	0.00	0.00	36,970.60	36,970.60
Cumulative Unpaid Interest	0.00	0.00	75,337.12	75,337.12









Reporting Date: Dec 11, 2023 Payment Date:

Dec 20, 2023

Period No.: 14 Monthly Period: Nov, 2023

Nov 20, 2023 to Dec 20, 2023 Interest Period:

= 30 days

25. Ratings

	Fitch	S&P	Moodys	DBRS
Notes - current ratings				
Class A	AAA	AAA	N/A	N/A
Class B	N/A	N/A	N/A	N/A

			Fitch	S&P	Moodys	DBRS	Trigger Breached
Transaction Parties	s - current ratings						
	BMW AG	Long Term	N/A	Α	A2	A high	
		Short Term	N/A	A-1	P-1	N/A	
Issuer Account Bank	The Bank of New York Mellon	Long Term	AA	AA-	N/A	N/A	no
		Short Term	F1+	A-1+	N/A	N/A	no
Swap Counterparty	DZ BANK AG	Long Term	AA-	A+	N/A	N/A	no
		Short Term	F1+	A-1	N/A	N/A	no

			Fitch	S&P	Moodys	DBRS
Transaction Parties	- required ratings					
Issuer Account Bank	The Bank of New York Mellon	Long Term	Α	Α	N/A	N/A
		Short Term	F1	A-1	N/A	N/A
Swap Counterparty	DZ BANK AG	Long Term	A-	A-	N/A	N/A
		Short Term	F1	A-1	N/A	N/A









Monthly Investor Report

Reporting Date: Dec 11, 2023 Payment Date: Dec 20, 2023

Period No.: 14

Monthly Period: Nov, 2023

Interest Period: Nov 20, 2023 to Dec 20, 2023

= 30 days

26. Swap Information

Swap Counterparty	
Swap Counterparty	DZ Bank
Swap Termination Event	No

Swap data	
Swap type	Fixed floating interest rate swap
Notional amount in EUR	734,744,213.00
Fix leg	
Fixed rate	2.445%
Payment in EUR (Bavarian Sky S.A., Compartment German Auto Leases 7 to DZ Bank)	1,497,041.33
Floating leg	
Floating rate (Euribor)	3.839%
Payment in EUR (DZ Bank to Bavarian Sky S.A., Compartment German Auto Leases 7)	2,350,569.19
Net swap payment (in EUR)	853,527.86
- = from Bavarian Sky S.A., Compartment German Auto Leases 7 to DZ Bank + = from DZ Bank to Bavarian Sky S.A., Compartment German Auto Leases 7)	