









## **Monthly Investor Report**

#### Index

- 1. Contact Information
- 2. Reporting Contact Details
- 3. Counterparty History
- 4. Overview Dates
- 5. Deal Level Tests & Triggers
- 6. Portfolio Information
- 7. Replenishment Fund / Reserves
- 8. Performance Data
- 9. Defaulted Amount & Recovery Amount
- 9.a Defaulted Amount & Recovery Amount Lease Level Data
- 9.b Defaulted Amount & Recovery Amount Lease Level Data (Out of Deal)
- 10. Outstanding Notes Balance
- 11. Initial Aggregate Lease Balance
- 11.a Initial Aggregate Lease Balance (Graph)
- 12. Aggregate Lease Balance
- 12.a Aggregate Lease Balance (Graph)
- 13. Borrower Concentration
- 14. Geographical Distribution
- 14.a Geographical Distribution (Graph)
- 15. Object Type
- 16. Delinguencies
- 16.a. Delinquency Analysis
- 17. Seasoning
- 17.a Seasoning (Graph)
- 18. Remaining Term
- 18.a Remaining Term (Graph)
- 19. Original Term
- 19.a Original Term (Graph)
- 20. Vehicle Class
- 21. Payment Type
- 22. Contracts per Customer
- 23. Replenishment Conditions
- 24. Amortisation
- 25. Priority of Payments
- 26. Transaction Costs
- 27. Ratings
- 28. Swap Information

Reporting Date: Oct 11, 2023 Payment Date: Oct 20, 2023

Period No.: 12

Monthly Period: Sept, 2023

Interest Period: Sept 20, 2023 to Oct 20, 2023 = 30 days









## **Monthly Investor Report**

1. Contact Information

Bavarian Sky S.A. **Issuer:** 

Acting in respect of its Compartment German Auto Leases 7

287-289 route d'Arlon L-1150 Luxembourg

Grand Duchy of Luxembourg

Attn.: The Directors

LU-BavarianSky@intertrustgroup.com

+352 26 56 31 71

**Corporate Administrator:** Intertrust (Luxembourg) S.à r.l.

> 6, Rue Eugène Ruppert L-2453 Luxembourg

Luxembourg

Attn.: BUO - Capital Markets

LU-BavarianSky@intertrustgroup.com

+352 26 44 91

**Originator/Servicer: BMW Bank GmbH** 

> Lilienthalallee 26 80939 Munich Germany

Attn.: ABS Servicing Team abs.bmwgroup@bmw.de

**Calculation Agent:** The Bank of New York Mellon

160 Queen Victoria Street

EC4V 4AL London **United Kingdom** 

Attn.: BNYM Structured Finance Team 8

BNYM.Structured.Finance.Team.8@bnymellon.com

Period No.: 12

Monthly Period: Sept, 2023

Sept 20, 2023 to Oct 20, 2023 Interest Period:

= 30 days



**Paying Agent:** 







## **Bavarian Sky S.A., Compartment German Auto Leases 7**

## **Monthly Investor Report**

1. Contact Information

The Bank of New York Mellon

160 Queen Victoria Street

EC4V 4AL London United Kingdom

Attn.: BNYM Structured Finance Team 8

BNYM.Structured.Finance.Team.8@bnymellon.com

Reporting Date:

Payment Date:

Monthly Period:

Interest Period:

Period No.:

Oct 11, 2023

Oct 20, 2023

Sept, 2023

= 30 days

Sept 20, 2023 to Oct 20, 2023

12

Issuer Account Bank: The Bank of New York Mellon

Friedrich-Ebert-Anlage 49, Messeturm

60327 Frankfurt am Main

Germany

Attn.: BNYM Structured Finance Team 8

BNYM.Structured.Finance.Team.8@bnymellon.com

Trustee: BNY MELLON CORPORATE TRUSTEE SERVICES LIMITED

160 Queen Victoria Street

EC4V 4AL London United Kingdom

Attn.: BNYM Structured Finance Team 8

BNYM. Structured. Finance. Team. 8@bnymellon.com

Data Trustee: The Bank of New York Mellon

Friedrich-Ebert-Anlage 49, Messeturm

60327 Frankfurt am Main

Germany

Attn.: BNYM Structured Finance Team 8

BNYM.Structured.Finance.Team.8@bnymellon.com









**Monthly Investor Report** 

#### 1. Contact Information

**Swap Counterparty:** 

**DZ BANK AG** 

Deutsche Zentral-Genossenschaftsbank 60265 Frankfurt am Main Germany confirmations.otcderivatives@dzbank.de Reporting Date: Oct 11, 2023 Payment Date: Oct 20, 2023

Period No.: 12

Monthly Period: Sept, 2023

Interest Period: Sept 20, 2023 to Oct 20, 2023

= 30 days









**Monthly Investor Report** 

### 2. Reporting Contact Details

**Contact for Investor Reporting:** 

**BMW Bank GmbH** 

Lilienthalallee 26 80939 Munich Germany

Attn.: BMW Bank - ABS Servicing Team

abs.bmwgroup@bmw.de +49-89-382-42480/-53070 Reporting Date: Oct 11, 2023 Payment Date: Oct 20, 2023

Period No.: 12

Monthly Period: Sept, 2023

Interest Period: Sept 20, 2023 to Oct 20, 2023

= 30 days









Reporting Date: Oct 11, 2023 Payment Date: Oct 20, 2023

Period No.: 12

Monthly Period: Sept, 2023

Interest Period: Sept 20, 2023 to Oct 20, 2023

= 30 days

## 3. Counterparty History

Replacement Party to be added if applicable









Reporting Date: Oct 11, 2023 Payment Date: Oct 20, 2023

Period No.: 12

Monthly Period: Sept, 2023

Interest Period: Sept 20, 2023 to Oct 20, 2023

= 30 days

### 4. Overview Dates

Initial Cut-Off Date: Issue Date:	Sept 30, 2022 Oct 20, 2022	Revolving Period End Date (including): Legal Maturity Date:	Oct 20, 2023 Oct 21, 2030
Reporting Date:	Oct 11, 2023		
Investor Reporting Date:	Oct 18, 2023		
Interest Determination Date:	Sept 18, 2023		
Reporting Frequency:	monthly		
Monthly Period No.:	12	(since Issue Date)	
Payment Date:	Oct 20, 2023		
Next Payment Date:	Nov 20, 2023		
Monthly Period:	Sept 01, 2023 unt	il Sept 30, 2023	









## **Monthly Investor Report**

Reporting Date: Oct 11, 2023 Payment Date: Oct 20, 2023

Period No.: 12

Monthly Period: Sept, 2023

Interest Period: Sept 20, 2023 to Oct 20, 2023

= 30 days

## 5. Deal Level Tests & Triggers

"Early Am	ortization Event" means the occurrence of any of the following events during the Revolving Period:	Trigger Value	Actual Value	Trigger Breached
(i)	as at any Cut-Off Date, the Cumulative Gross Loss Ratio exceeds 2.75% for any Payment Date;	2.75%	0.17%	no
(ii)	as at any Payment Date, the 3 Month Rolling Average Delinquency Percentage exceeds 1.5%;	1.50%	0.20%	no
(iii)	if after application of the Available Distribution Amount in accordance with the Pre-Enforcement Priority of Payments, the Excess Collection Amount paid to the Replenishment Ledger under item eighth of the Pre-Enforcement Priority of Payments on any Payment Date (when aggregated with any Additional Purchase Price paid on such Payment Date) would be lower than the Replenishment Available Amount; on two consecutive Cut-Off Dates, the amount standing to the credit of the Replenishment Ledger exceeds 10% of the Initial Aggregate Discounted Outstanding Lease Balance;	yes 10.00%	no 0.00%	no
(v)	the occurrence of an Issuer Event of Default; or	yes	no	no
(vi)	the occurrence of a Servicer Termination Event.	yes	no	no









## **Monthly Investor Report**

Reporting Date: Oct 11, 2023 Payment Date: Oct 20, 2023

Period No.: 12

Monthly Period: Sept, 2023 Interest Period: Sept 20, 2023 to Oct 20, 2023

= 30 days

### **6. Portfolio Information**

current period prior period

		p p
Outstanding receivables (in EUR)	Aggregate Discounted Lease Balance	Aggregate Discounted Lease Balance
Beginning of period	844,199,926.13	844,199,910.73
Scheduled Principal payments	40,562,153.55	40,445,876.42
Repurchases* principal	3,482,234.67	2,847,285.10
Repurchases* number of contracts	1,313	1,359
Total principal collections	44,044,388.22	43,293,161.52
Total interest collections	3,978,231.87	4,075,545.16
Jnpaid Interest	210,351.90	121,988.98
Defaulted Amounts	238,619.94	389,553.13
Recoveries	1,839.04	4,618.84
Additional Lease Receivables amount	44,072,682.55	43,560,741.07
End of Period	844,199,952.42	844,199,926.13
Current repurchase rate (annualised)	4.84%	3.97%

Repurchases include all contracts repurchased due to early terminations or financial changes









## **Monthly Investor Report**

## 7. Replenishment Fund / Reserves

Replenishment Fund	in EUR
Outstanding replenishment fund beginning of period	73.87
Interest on replenishment fund - previous period	0.00
Additional Lease Receivables	44,072,682.55
Outstanding replenishment fund end of period	47.58

Cash Reserve	in %	in EUR
Outstanding cash reserve beginning of period		7,598,000.00
Interest on cash reserve - previous period		0.00
Required cash reserve		7,598,000.00
Outstanding cash reserve end of period		7,598,000.00

Reporting Date: Oct 11, 2023 Payment Date: Oct 20, 2023

Period No.: 12

Monthly Period: Sept, 2023

Interest Period: Sept 20, 2023 to Oct 20, 2023

= 30 days









Reporting Date: Oct 11, 2023 Payment Date: Oct 20, 2023

Period No.: 12

Monthly Period: Sept, 2023

Interest Period: Sept 20, 2023 to Oct 20, 2023

= 30 days

### 7. Replenishment Fund / Reserves (Cont')

Additional Reserves Triggers*												
Reserves	Current ratio	Trigger		Required Rating BMW AG								
				Fitch	S&P	Moody's	DBRS					
Commingling Reserve	N/A	N/A	Long Term	BBB	BBB	N/A	N/A	no				
Tax Reserve	N/A	N/A	Short Term Long Term	F2 N/A	N/A BBB	N/A N/A	N/A N/A	no				

Additional Reserves	in EUR
Outstanding Commingling Reserve end of period	0.00
Outstanding Tax Reserve end of period	0.00

<sup>\*</sup> Breach of this trigger in conjunction with any other event as set out in the Servicing Agreement and/or the Lease Receivables Purchase Agreement will oblige BMW Bank GmbH to post additional cash collateral. The Reserves will be adjusted on a monthly basis and shall be deposited in the Issuer Account and exclusively reserved to cover risks.









## **Monthly Investor Report**

Reporting Date: Oct 11, 2023 Payment Date: Oct 20, 2023

Period No.: 12

Monthly Period: Sept, 2023

Interest Period: Sept 20, 2023 to Oct 20, 2023

= 30 days

#### 8. Performance Data

#### Aggregate outstanding notes balance

 Beginning of period in EUR
 844,200,000.00

 End of period in EUR
 844,200,000.00

Ratios	in EUR	in %
31- 60 days past due		
31-60 days past due period before previous period	385,498.39	0.05
31- 60 days past due previous period	652,595.75	0.08
31- 60 days past due current period	804,639.02	0.10
61- 90 days past due		
61- 90 days past due period before previous period	318,199.32	0.04
61- 90 days past due previous period	272,865.68	0.03
61- 90 days past due current period	305,919.23	0.04

Performance data		
Number of contracts being 31 - 60 days delinquent	77	
Number of contracts being 61 - 90 days delinquent	39	
Balance in EUR of contracts being 31 - 60 days delinquent	804,639.02	
Balance in EUR of contracts being 61 - 90 days delinquent	305,919.23	
Defaulted amounts in EUR	238,619.94	
Cumulative defaulted amounts in EUR	1,505,111.94	
Recoveries in EUR	1,839.04	
Cumulative recoveries in EUR	10,290.48	









Reporting Date: Oct 11, 2023 Payment Date: Oct 20, 2023

Period No.: 12

Monthly Period: Sept, 2023

Interest Period: Sept 20, 2023 to Oct 20, 2023

= 30 days

## 9. Defaulted Amount & Recovery Amount

Collection Period		Number of Defaulted Agreements in Collection Period	Defaulted Amount in Collection Period	Aggregate Defaulted Amount Since Initial Cut-Off Date	Number of Tolerance Write-Off's*	Tolerance Write-Off Amount*	Aggregate Tolerance Write-Off Amount Since Initial Cut-Off Date *	Purchased Amount of New Receiveables	Aggregate Amount of Purchased Receivables	Cum. Default Ratio (in % of Aggr. Amount of Purch. Rec.)	Recovery	Recovery Total	Recovery Total (in % of Aggr. Defaulted Amount)
Sept - 22	1	0	n/a	n/a	n/a	n/a	n/a	844,199,946.02	844,199,946.02	n/a	n/a	n/a	n/a
Oct - 22	2	0	0.00	0.00	0	0.00	0.00	38,904,759.93	883,104,705.95	0.00%	0.00	0.00	0.00%
Nov - 22	3	0	0.00	0.00	0	0.00	0.00	40,498,482.59	923,603,188.54	0.00%	0.00	0.00	0.00%
Dec - 22	4	44	37.32	37.32	44	37.32	37.32	41,108,803.28	964,711,991.82	0.00%	0.00	0.00	0.00%
Jan - 23	5	55	4,994.25	5,031.57	33	57.80	95.12	41,238,155.17	1,005,950,146.99	0.00%	0.00	0.00	0.00%
Feb - 23	6	43	59,791.48	64,823.05	21	32.84	127.96	41,349,977.44	1,047,300,124.43	0.01%	0.00	0.00	0.00%
Mar - 23	7	51	97,777.00	162,600.05	32	38.11	166.07	41,971,248.29	1,089,271,372.72	0.01%	0.00	0.00	0.00%
Apr - 23	8	65	59,239.39	221,839.44	21	20.53	186.60	41,449,591.15	1,130,720,963.87	0.02%	1,576.14	1,576.14	0.71%
May - 23	9	43	217,190.13	439,029.57	14	3.66	190.26	42,194,729.15	1,172,915,693.02	0.04%	1,502.57	3,078.71	0.70%
June - 23	10	55	196,483.21	635,512.78	35	26.47	216.73	43,261,566.70	1,216,177,259.72	0.05%	215.19	3,293.90	0.52%
July - 23	11	52	241,426.09	876,938.87	22	0.22	216.95	43,091,358.86	1,259,268,618.58	0.07%	538.70	3,832.60	0.44%
Aug - 23	12	58	389,553.13	1,266,492.00	14	0.14	217.09	43,560,741.07	1,302,829,359.65	0.10%	4,618.84	8,451.44	0.67%
Sept - 23	13	53	238,619.94	1,505,111.94	23	10.20	227.29	44,072,682.55	1,346,902,042.20	0.11%	1,839.04	10,290.48	0.68%

<sup>\*</sup> tolerance write-off amount <=10 EUR









Reporting Date: Oct 11, 2023 Payment Date: Oct 20, 2023

Period No.: 12

Monthly Period: Sept, 2023

Interest Period: Sept 20, 2023 to Oct 20, 2023

= 30 days

## 9a. Defaulted Amount & Recovery Amount - Lease Level Data\*

	Month / Year of Default	Month / Year of Lease Origination	Discounted Lease Balance (Initial)	Discounted Lease Balance at Default **	Recovery (Current Period)	Recovery Total	Discounted Lease Balance End of Period	Net Loss in %	Vehicle Type (New / Used)	Vehicle Class	Customer Type	Out of Deal (Month / Year)
47	July - 23	Oct - 20	9,156.13	7,760.78	0.00	0.00	7,760.78	84.76%	New	7 Series	Commercial	
48	July - 23	Feb - 21	4,093.52	2,350.60	0.00	0.00	2,350.60	57.42%	New	X3 Series	Commercial	
49	July - 23	Mar - 21	11,339.16	9,688.81	0.00	0.00	9,688.81	85.45%	New	3 Series	Commercial	
50	July - 23	May - 21	3,770.54	3,280.33	0.00	0.00	3,280.33	87.00%	New	2 Series	Private Individual	
51	July - 23	May - 21	17,917.03	16,582.53	0.00	0.00	16,582.53	92.55%	New	X5 Series	Commercial	
52	July - 23	Sept - 21	12,851.55	10,855.03	0.00	0.00	10,855.03	84.46%	New	Z4 Series	Private Individual	
53	July - 23	Oct - 21	6,354.18	4,630.98	0.00	65.37	4,565.61	71.85%	New	2 Series	Commercial	
54	July - 23	Dec - 21	21,846.52	16,405.42	0.00	0.00	16,405.42	75.09%	New	X5 Series	Commercial	
55	July - 23	Dec - 21	8,096.74	6,755.34	0.00	0.00	6,755.34	83.43%	New	X1 Series	Commercial	
56	July - 23	Dec - 21	30,724.35	27,557.15	0.00	0.00	27,557.15	89.69%	New	X5 Series	Commercial	
57	July - 23	Jan - 22	14,418.38	13,582.28	0.00	0.00	13,582.28	94.20%	New	1 Series	Commercial	
58	July - 23	Mar - 22	14,424.89	13,192.82	0.00	0.00	13,192.82	91.46%	New	1 Series	Commercial	
59	July - 23	May - 22	25,456.36	17,742.09	881.51	1,763.02	15,979.07	62.77%	New	7 Series	Commercial	
60	July - 23	May - 22	6,159.95	4,720.11	0.00	0.00	4,720.11	76.63%	Used	X1 Series	Private Individual	
61	July - 23	June - 22	16,254.76	15,233.10	0.00	0.00	15,233.10	93.71%	New	X3 Series	Commercial	
62	July - 23	June - 22	4,800.72	3,859.74	0.00	0.00	3,859.74	80.40%	New	2 Series	Commercial	
63	July - 23	June - 22	11,734.35	10,680.80	957.53	957.53	9,723.27	82.86%	New	X1 Series	Private Individual	
64	July - 23	July - 22	13,538.99	12,040.13	0.00	0.00	12,040.13	88.93%	New	X2 Series	Commercial	
65	July - 23	July - 22	16,066.60	13,943.51	0.00	0.00	13,943.51	86.79%	New	MINI Hatch	Commercial	
66	July - 23	Aug - 22	10,936.60	10,602.32	0.00	0.00	10,602.32	96.94%	New	MINI Clubman	Commercial	
67	July - 23	Sept - 22	11,850.52	11,829.77	0.00	0.00	11,829.77	99.82%	New	MINI Hatch	Commercial	
68	July - 23	Jan - 23	7,707.45	7,069.89	0.00	0.00	7,069.89	91.73%	New	1 Series	Private Individual	
69	Aug - 23	Sept - 20	3,519.17	1,657.82	0.00	0.00	1,657.82	47.11%	New	i3 Series	Private Individual	
70	Aug - 23	Oct - 20	5,361.49	4,887.19	0.00	0.00	4,887.19	91.15%	New	X3 Series	Commercial	
71	Aug - 23	May - 21	8,334.67	5,985.07	0.00	0.00	5,985.07	71.81%	New	3 Series	Commercial	
72	Aug - 23	June - 21	3,940.64	2,871.59	0.00	0.00	2,871.59	72.87%	New	1 Series	Private Individual	
73	Aug - 23	June - 21	5,805.16	3,932.19	0.00	0.00	3,932.19	67.74%	New	1 Series	Commercial	
74	Aug - 23	July - 21	23,101.81	21,054.37	0.00	0.00	21,054.37	91.14%	New	4 Series	Commercial	
75	Aug - 23	Aug - 21	13,069.56	10,233.05	0.00	0.00	10,233.05	78.30%	New	X3 Series	Commercial	
76	Aug - 23	Sept - 21	7,899.06	6,411.98	0.00	0.00	6,411.98	81.17%	New	X3 Series	Commercial	
77	Aug - 23	Oct - 21	15,835.80	13,672.75	0.00	0.00	13,672.75	86.34%	New	5 Series	Commercial	
78	Aug - 23	Nov - 21	14,277.68	11,875.49	0.00	0.00	11,875.49	83.18%	New	5 Series	Commercial	









Reporting Date: Oct 11, 2023 Payment Date: Oct 20, 2023

Period No.: 12

Monthly Period: Sept, 2023

Interest Period: Sept 20, 2023 to Oct 20, 2023

= 30 days

## 9a. Defaulted Amount & Recovery Amount - Lease Level Data\*

	Month / Year of Default	Month / Year of Lease Origination	Discounted Lease Balance (Initial)	Discounted Lease Balance at Default **	Recovery (Current Period)	Recovery Total	Discounted Lease Balance End of Period	Net Loss in %	Vehicle Type (New / Used)	Vehicle Class	Customer Type	Out of Deal (Month / Year)
79	Aug - 23	Nov - 21	16,085.42	16,053.99	0.00	0.00	16,053.99	99.80%	New	X3 Series	Commercial	
80	Aug - 23	Dec - 21	19,768.08	18,111.74	0.00	0.00	18,111.74	91.62%	New	X4 Series	Private Individual	
81	Aug - 23	Jan - 22	10,275.74	8,681.06	0.00	0.00	8,681.06	84.48%	New	X1 Series	Commercial	
82	Aug - 23	Feb - 22	13,186.88	11,658.56	0.00	0.00	11,658.56	88.41%	New	3 Series	Commercial	
83	Aug - 23	Feb - 22	20,602.67	17,532.03	0.00	0.00	17,532.03	85.10%	New	X5 Series	Commercial	
84	Aug - 23	Mar - 22	7,031.29	5,216.95	0.00	0.00	5,216.95	74.20%	New	MINI Clubman	Commercial	
85	Aug - 23	Apr - 22	12,316.68	12,077.87	0.00	0.00	12,077.87	98.06%	New	2 Series	Commercial	
86	Aug - 23	May - 22	2,579.63	1,817.23	0.00	0.00	1,817.23	70.45%	New	i3 Series	Commercial	
87	Aug - 23	May - 22	7,374.71	6,402.43	0.00	0.00	6,402.43	86.82%	New	MINI Clubman	Commercial	
88	Aug - 23	June - 22	13,530.95	10,963.60	0.00	0.00	10,963.60	81.03%	New	3 Series	Commercial	
89	Aug - 23	July - 22	13,936.37	11,377.95	0.00	0.00	11,377.95	81.64%	New	X1 Series	Commercial	
90	Aug - 23	July - 22	13,703.70	11,187.99	0.00	0.00	11,187.99	81.64%	New	X1 Series	Commercial	
91	Aug - 23	Aug - 22	11,829.95	9,977.67	0.00	0.00	9,977.67	84.34%	New	MINI Hatch	Commercial	
92	Aug - 23	Aug - 22	43,528.11	40,979.14	0.00	0.00	40,979.14	94.14%	New	4 Series	Commercial	
93	Aug - 23	Sept - 22	81,345.57	74,699.36	0.00	0.00	74,699.36	91.83%	New	X6 Series	Commercial	
94	Aug - 23	Oct - 22	24,086.13	23,586.78	0.00	0.00	23,586.78	97.93%	New	5 Series	Commercial	
95	Aug - 23	Nov - 22	14,288.81	13,718.62	0.00	0.00	13,718.62	96.01%	New	1 Series	Commercial	
96	Sept - 23	Dec - 20	3,263.78	1,705.71	0.00	0.00	1,705.71	52.26%	New	1 Series	Commercial	
97	Sept - 23	Dec - 20	16,081.13	10,882.67	0.00	0.00	10,882.67	67.67%	New	X7 Series	Commercial	
98	Sept - 23	Mar - 21	5,442.83	3,672.78	0.00	0.00	3,672.78	67.48%	New	MINI Hatch	Commercial	
99	Sept - 23	Mar - 21	2,824.76	1,480.76	0.00	0.00	1,480.76	52.42%	New	MINI Hatch	Private Individual	
100	Sept - 23	Mar - 21	17,433.27	11,905.58	0.00	0.00	11,905.58	68.29%	New	X5 Series	Commercial	
101	Sept - 23	Apr - 21	7,482.18	3,366.99	0.00	0.00	3,366.99	45.00%	New	1 Series	Commercial	
102	Sept - 23	June - 21	6,166.64	4,169.80	0.00	0.00	4,169.80	67.62%	New	MINI Hatch	Commercial	
103	Sept - 23	July - 21	10,944.03	9,058.82	0.00	0.00	9,058.82	82.77%	New	X4 Series	Private Individual	
104	Sept - 23	Sept - 21	14,839.68	11,926.80	0.00	0.00	11,926.80	80.37%	New	X3 Series	Commercial	
105	Sept - 23	Nov - 21	42,360.49	33,243.48	0.00	0.00	33,243.48	78.48%	Used	8 Series	Commercial	
106	Sept - 23	Dec - 21	12,398.10	9,966.59	0.00	0.00	9,966.59	80.39%	New	X3 Series	Private Individual	
107	Sept - 23	Jan - 22	17,535.16	13,348.95	0.00	0.00	13,348.95	76.13%	New	4 Series	Commercial	
108	Sept - 23	Jan - 22	8,461.79	6,482.21	0.00	0.00	6,482.21	76.61%	New	MINI Hatch	Commercial	
109	Sept - 23	Mar - 22	8,366.53	6,964.98	0.00	0.00	6,964.98	83.25%	New	2 Series	Private Individual	
110	Sept - 23	June - 22	17,278.02	15,077.99	0.00	0.00	15,077.99	87.27%	New	MINI Hatch	Commercial	









Reporting Date: Oct 11, 2023 Payment Date: Oct 20, 2023

Period No.: 12

Monthly Period: Sept, 2023

Interest Period: Sept 20, 2023 to Oct 20, 2023

= 30 days

### 9a. Defaulted Amount & Recovery Amount - Lease Level Data\*

	Month / Year of Default	Month / Year of Lease Origination	Discounted Lease Balance (Initial)	Discounted Lease Balance at Default **	Recovery (Current Period)	Recovery Total	Discounted Lease Balance End of Period	Net Loss in %	Vehicle Type (New / Used)	Vehicle Class	Customer Type	Out of Deal (Month / Year)
111	Sept - 23	June - 22	18,944.05	14,132.40	0.00	0.00	14,132.40	74.60%	New	X3 Series	Commercial	
112	Sept - 23	Aug - 22	26,649.73	24,697.55	0.00	0.00	24,697.55	92.67%	New	5 Series	Commercial	
113	Sept - 23	Aug - 22	50,863.76	44,845.77	0.00	0.00	44,845.77	88.17%	New	7 Series	Commercial	

<sup>\*</sup>Applicable only if leases have defaulted. Does not include defaulted amounts less than 10 EUR.

<sup>\*\*</sup>This amount mostly includes proceeds from vehicle sale.









Reporting Date: Oct 11, 2023 Payment Date: Oct 20, 2023

Period No.: 12

Monthly Period: Sept, 2023

Interest Period: Sept 20, 2023 to Oct 20, 2023

= 30 days

### 9b. Defaulted Amount & Recovery Amount - Lease Level Data\* (Out of Deal)

					_		1	1	T = 1		1 .	0 : (5 :
	Month / Year of Default	Month / Year of Lease Origination	Discounted Lease Balance (Initial)	Discounted Lease Balance at Default **	Recovery (Current Period)	Recovery Total	Discounted Lease Balance End of Period	Net Loss in %	Vehicle Type (New / Used)	Vehicle Class	Customer Type	Out of Deal (Month / Year)
119	Aug - 23	July - 19	8,956.91	101.95	0.00	0.00	101.95	1.14%	New	8 Series	Commercial	Aug - 23
120	Aug - 23	July - 19	2,699.21	17.18	0.00	0.00	17.18	0.64%	New	1 Series	Commercial	Aug - 23
121	Aug - 23	July - 19	2,658.68	22.36	0.00	0.00	22.36	0.84%	New	Z4 Series	Private Individual	Aug - 23
122	Aug - 23	July - 19	8,136.42	1,336.77	0.00	0.00	1,336.77	16.43%	New	X5 Series	Private Individual	Aug - 23
123	Aug - 23	July - 19	3,821.95	125.35	0.00	0.00	125.35	3.28%	New	4 Series	Private Individual	Aug - 23
124	Aug - 23	July - 20	5,555.61	80.89	0.00	0.00	80.89	1.46%	New	3 Series	Commercial	Aug - 23
125	Aug - 23	July - 20	3,383.57	14.33	0.00	0.00	14.33	0.42%	New	X1 Series	Private Individual	Aug - 23
126	Aug - 23	July - 20	4,872.38	38.87	0.00	0.00	38.87	0.80%	New	3 Series	Commercial	Aug - 23
127	Aug - 23	July - 20	2,302.76	131.59	0.00	0.00	131.59	5.71%	New	1 Series	Commercial	Aug - 23
128	Aug - 23	July - 20	2,299.20	252.83	0.00	0.00	252.83	11.00%	New	X1 Series	Private Individual	Aug - 23
129	Aug - 23	July - 20	4,042.27	110.24	0.00	0.00	110.24	2.73%	New	3 Series	Private Individual	Aug - 23
130	Aug - 23	July - 20	5,638.18	3,946.92	0.00	0.00	3,946.92	70.00%	New	3 Series	Commercial	Aug - 23
131	Aug - 23	Aug - 20	6,786.36	4,774.57	0.00	0.00	4,774.57	70.36%	New	i8 Series	Commercial	Aug - 23
132	Aug - 23	Aug - 20	1,764.49	151.04	0.00	0.00	151.04	8.56%	New	1 Series	Private Individual	Aug - 23
133	Aug - 23	Sept - 20	893.84	25.21	0.00	0.00	25.21	2.82%	New	1 Series	Private Individual	Aug - 23
134	Aug - 23	Feb - 21	3,828.92	1,359.25	0.00	0.00	1,359.25	35.50%	New	X1 Series	Commercial	Aug - 23
135	Aug - 23	July - 21	3,975.08	439.17	0.00	0.00	439.17	11.05%	New	3 Series	Commercial	Aug - 23
136	Sept - 23	Aug - 19	3,662.23	419.00	0.00	0.00	419.00	11.44%	New	2 Series	Commercial	Sept - 23
137	Sept - 23	Feb - 20	2,435.08	810.05	0.00	0.00	810.05	33.27%	New	X3 Series	Commercial	Sept - 23
138	Sept - 23	Apr - 20	4,458.69	913.90	0.00	0.00	913.90	20.50%	New	X5 Series	Commercial	Sept - 23
139	Sept - 23	July - 20	2,616.71	326.07	0.00	0.00	326.07	12.46%	New	3 Series	Private Individual	Sept - 23
140	Sept - 23	July - 20	768.32	250.50	0.00	0.00	250.50	32.60%	New	2 Series	Commercial	Sept - 23
141	Sept - 23	Aug - 20	5,176.56	35.06	0.00	0.00	35.06	0.68%	New	X1 Series	Commercial	Sept - 23
142	Sept - 23	Aug - 20	4,347.15	3,063.41	0.00	0.00	3,063.41	70.47%	New	3 Series	Commercial	Sept - 23
143	Sept - 23	Aug - 20	10,870.81	73.63	0.00	0.00	73.63	0.68%	New	X5 Series	Commercial	Sept - 23
144	Sept - 23	Nov - 20	453.76	63.58	0.00	0.00	63.58	14.01%	New	MINI Hatch	Commercial	Sept - 23
145	Sept - 23	Aug - 21	9,813.14	4,971.39	0.00	0.00	4,971.39	50.66%	New	7 Series	Commercial	Sept - 23
146	Sept - 23	Aug - 21	1,038.08	179.00	0.00	0.00	179.00	17.24%	New	i3 Series	Commercial	Sept - 23
147	Sept - 23	Aug - 21	1,886.97	574.32	0.00	0.00	574.32	30.44%	New	i3 Series	Commercial	Sept - 23

<sup>\*</sup>Applicable only if leases have defaulted. Does not include defaulted amounts less than 10 EUR.

<sup>\*\*</sup>This amount mostly includes proceeds from vehicle sale.









## **Monthly Investor Report**

Reporting Date: Oct 11, 2023 Payment Date: Oct 20, 2023

Period No.: 12

Interest Period:

Monthly Period: Sept, 2023

Sept 20, 2023 to Oct 20, 2023 = 30 days

#### 10. Outstanding Notes Balance

1. Note Balance	All Notes	Class A		Class B
Initial Note Information				
ISIN code		XS2537249	786	XS2537250792
Currency		EUR		EUR
Legal final maturity		Oct 2030	)	Oct 2030
Rating (Fitch   Moody's   S&P   DBRS)		AAA I N/A I AA	A I N/A	N/A   N/A   N/A   N/A
Initial notes aggregate principal outstanding balance	844,200,000.00	780,000,00	0.00	64,200,000.00
Nominal amount per note (in EUR)		100,000.0	00	100,000.00
Initial number of notes per class (in EUR)		7,800		642
Current Note Information				
Notes aggregate principal outstanding balance - BoP (in EUR)	844,200,000.00	780,000,00	0.00	64,200,000.00
Available distribution amount (in EUR)	56,501,297.28			
Additional purchase price	44,072,682.55			
Redemption per class (in EUR)		0.00		0.00
Redemption per note (in EUR)		0.00		0.00
Notes aggregate principal outstanding balance - EoP (in EUR)	844,200,000.00	780,000,00	0.00	64,200,000.00
Current pool factor		1.00		1.00
2. Payments to Investor per Note		Class A	ı	Class B
Interest Type		Floating Ra	ate	Fixed Rate
Reference Rate		1M_EURIB	OR	NONE
Actual Interest Rate		3.762%		NONE
Spread		0.500%		0.00%
Coupon		4.262%		3.50%
Day count fraction		Actual/36		Actual/360
Interest days		30 days		30 days
Principal outstanding per note in EUR - BoP		100,000.0	00	100,000.00
Principal repayment per note in EUR		0.00		0.00
ncipal outstanding per note in EUR - EoP 100,000.00		100,000.00		
Interest payment per Note in EUR		355.17		291.67
3.Credit Enhancement	Initial Period	Initial CE	Current Period	Current CE
Class A	780,000,000.00	8.50%	780,000,000.00	8.50%
Class B	64,200,000.00	0.90%	64,200,000.00	0.90%
Cash Reserve (+ Overcollateralisation)	7,598,000.00	-	7,598,000.00	-

BMW Bank GmbH complies with the retention requirement of a material net economic interest in accordance with article 6 of the Securitisation Regulation. A minimum of 5.0% of the net economic interest will be retained on an ongoing basis in form of retention of the Class B Notes and Subordinated Loan.









Reporting Date: Oct 11, 2023 Payment Date: Oct 20, 2023

Period No.: 12

Monthly Period: Sept, 2023

Interest Period: Sept 20, 2023 to Oct 20, 2023

= 30 days

#### 10. Outstanding Notes Balance (Cont')

## **Clean-up Call Option**

If the current aggregate discounted outstanding lease balance is less than 10.00% of the initial aggregate discounted outstanding lease balance on the issue date or if all outstanding Class A notes are repaid in full, the seller will have the option under the lease receivables purchase agreement to demand from the issuer the resale of all outstanding purchased lease receivables.

Current aggregate discounted outstanding lease balance at end of period

844,199,952.42

Clean-up option exercisable

No









Reporting Date: Oct 11, 2023
Payment Date: Oct 20, 2023

Period No.: 12

Monthly Period: Sept, 2023

Interest Period: Sept 20, 2023 to Oct 20, 2023

= 30 days

## 11. Initial Aggregate Lease Balance

#### **Initial Portfolio**

Group in EUR	Initial Aggregate Lease	55 5		Number of
	Balance in EUR	Balance in %	Contracts	Contracts in %
0,00 - 5.000,00	32,967,542.37	2.15%	9,588	9.35%
5.000,01 - 10.000,00	228,436,321.86	14.92%	29,626	28.88%
10.000,01 - 15.000,00	301,822,579.42	19.72%	24,612	23.99%
15.000,01 - 20.000,00	258,718,779.33	16.90%	14,965	14.59%
20.000,01 - 25.000,00	206,479,359.97	13.49%	9,256	9.02%
25.000,01 - 30.000,00	159,218,187.05	10.40%	5,830	5.68%
30.000,01 - 35.000,00	112,097,138.34	7.32%	3,479	3.39%
35.000,01 - 40.000,00	83,099,729.43	5.43%	2,231	2.17%
40.000,01 - 45.000,00	53,811,580.80	3.52%	1,273	1.24%
45.000,01 - 50.000,00	35,392,002.56	2.31%	750	0.73%
50.000,01 - 55.000,00	20,473,446.00	1.34%	392	0.38%
55.000,01 - 60.000,00	13,686,984.59	0.89%	239	0.23%
> 60.000,00	24,633,477.56	1.61%	353	0.34%
Total	1,530,837,129.28	100.00%	102,594	100.00%

WA: 14,921.31 MIN: 203.10 MAX: 114,724.80









Reporting Date: Oct 11, 2023
Payment Date: Oct 20, 2023

Period No.: 12

Monthly Period: Sept, 2023 Interest Period: Sept 20, 2023 to Oct 20, 2023

= 30 days

## 11. Initial Aggregate Lease Balance (Cont')

#### **Current Portfolio:**

Group in EUR	Initial Aggregate Lease	Initial Aggregate Lease		Number of
	Balance in EUR	Balance in %	Contracts	Contracts in %
0,00 - 5.000,00	33,501,928.15	1.83%	9,763	8.53%
5.000,01 - 10.000,00	226,483,279.32	12.39%	29,130	25.46%
10.000,01 - 15.000,00	335,972,225.80	18.38%	27,344	23.90%
15.000,01 - 20.000,00	296,551,351.23	16.22%	17,142	14.98%
20.000,01 - 25.000,00	255,273,489.52	13.96%	11,423	9.99%
25.000,01 - 30.000,00	212,005,741.38	11.60%	7,762	6.78%
30.000,01 - 35.000,00	153,022,711.40	8.37%	4,747	4.15%
35.000,01 - 40.000,00	111,350,816.92	6.09%	2,989	2.61%
40.000,01 - 45.000,00	70,380,585.35	3.85%	1,664	1.45%
45.000,01 - 50.000,00	48,272,512.39	2.64%	1,023	0.89%
50.000,01 - 55.000,00	28,530,797.52	1.56%	546	0.48%
55.000,01 - 60.000,00	19,748,154.39	1.08%	345	0.30%
> 60.000,00	37,261,478.84	2.04%	523	0.46%
Total	1,828,355,072.21	100.00	114,401	100.00%

WA: 15,981.99
MIN: 443.69
MAX: 128,609.76









Reporting Date: Oct 11, 2023 Payment Date: Oct 20, 2023

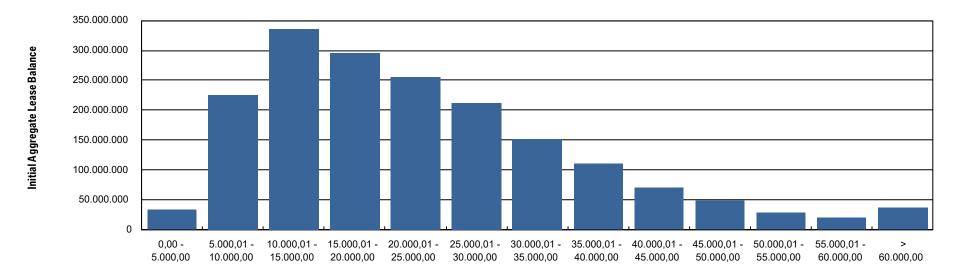
Period No.: 12

Monthly Period: Sept, 2023 Interest Period: Sept 20, 2023 to Oct 20, 2023

= 30 days

#### 11.a Initial Aggregate Lease Balance (Graph)

#### **Current Portfolio:**



Group in EUR









Reporting Date: Oct 11, 2023 Payment Date: Oct 20, 2023

Period No.: 12

Monthly Period: Sept, 2023

Interest Period: Sept 20, 2023 to Oct 20, 2023

= 30 days

## 12. Aggregate Discounted Lease Balance

#### **Initial Portfolio**

Group in EUR	Current Aggregate Discounted Lease Balance in EUR	Current Aggregate Discounted Lease Balance in %	Number of Contracts	Number of Contracts in %
0,00 - 5.000,00	108,283,159.49	12.83%	42,874	41.79%
5.000,01 - 10.000,00	216,986,392.10	25.70%	30,097	29.34%
10.000,01 - 15.000,00	176,598,241.67	20.92%	14,446	14.08%
15.000,01 - 20.000,00	125,061,945.56	14.81%	7,242	7.06%
20.000,01 - 25.000,00	86,101,374.31	10.20%	3,872	3.77%
25.000,01 - 30.000,00	54,259,768.34	6.43%	1,991	1.94%
30.000,01 - 35.000,00	34,063,798.58	4.04%	1,057	1.03%
35.000,01 - 40.000,00	19,139,401.15	2.27%	515	0.50%
40.000,01 - 45.000,00	10,032,716.93	1.19%	238	0.23%
45.000,01 - 50.000,00	6,091,283.84	0.72%	129	0.13%
50.000,01 - 55.000,00	3,651,611.24	0.43%	70	0.07%
55.000,01 - 60.000,00	2,075,119.63	0.25%	36	0.04%
> 60.000,00	1,855,133.18	0.22%	27	0.03%
Total	844,199,946.02	100.00%	102,594	100.00%

WA: 8,228.55 MIN: 14.55 MAX: 84,639.53









Reporting Date: Oct 11, 2023 Payment Date: Oct 20, 2023

Period No.: 12

Monthly Period: Sept, 2023

Interest Period: Sept 20, 2023 to Oct 20, 2023

= 30 days

## 12. Aggregate Discounted Lease Balance (Cont')

#### **Current Portfolio:**

Group in EUR	Current Aggregate Discounted Lease Balance in EUR	Current Aggregate Discounted Lease Balance in %	Number of Contracts	Number of Contracts in %
0,00 - 5.000,00	124,820,734.06	14.79%	54,082	47.27%
5.000,01 - 10.000,00	224,678,119.27	26.61%	31,197	27.27%
10.000,01 - 15.000,00	178,931,632.29	21.20%	14,680	12.83%
15.000,01 - 20.000,00	130,172,784.17	15.42%	7,566	6.61%
20.000,01 - 25.000,00	79,739,016.62	9.45%	3,595	3.14%
25.000,01 - 30.000,00	46,825,760.96	5.55%	1,720	1.50%
30.000,01 - 35.000,00	25,743,705.14	3.05%	800	0.70%
35.000,01 - 40.000,00	12,877,190.67	1.53%	345	0.30%
40.000,01 - 45.000,00	7,810,669.68	0.93%	185	0.16%
45.000,01 - 50.000,00	4,819,257.37	0.57%	102	0.09%
50.000,01 - 55.000,00	2,365,447.86	0.28%	45	0.04%
55.000,01 - 60.000,00	2,109,711.82	0.25%	37	0.03%
> 60.000,00	3,305,922.51	0.39%	47	0.04%
Total	844,199,952.42	100.00%	114,401	100.00%

WA: 7,379.31
MIN: 0.00
MAX: 108,612.06









Reporting Date: Oct 11, 2023 Payment Date: Oct 20, 2023

Period No.: 12

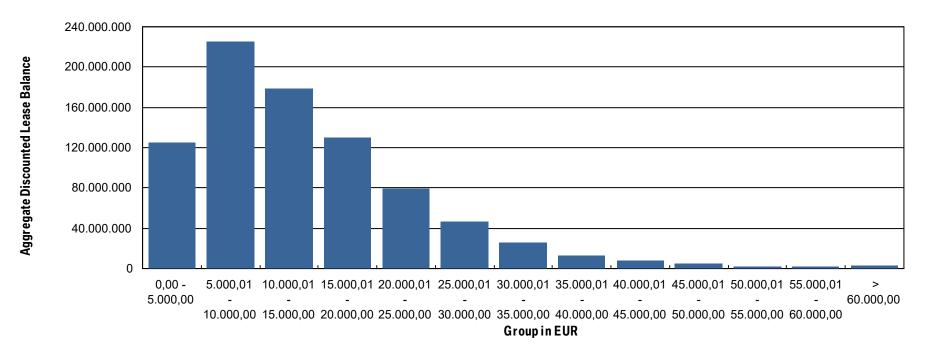
Monthly Period: Sept, 2023

Interest Period: Sept 20, 2023 to Oct 20, 2023

= 30 days

#### 12. a Aggregate Discounted Lease Balance (Graph)

#### **Current Portfolio:**











## **Monthly Investor Report**

Reporting Date: Oct 11, 2023 Payment Date: Oct 20, 2023

Period No.: 12

Monthly Period: Sept, 2023 Interest Period: Sept 20, 20

iod: Sept 20, 2023 to Oct 20, 2023 = 30 days

### 13. Lessee Concentration

#### **Current Portfolio:**

Lessee	Current Aggregate Discounted Lease Balance in EUR	Current Aggregate Discounted Lease Balance in %	Number of Contracts	Number of Contracts in %
1	521,905.51	0.06%	95	0.08%
2	433,521.83	0.05%	113	0.10%
3	382,381.19	0.05%	37	0.03%
4	378,856.81	0.04%	83	0.07%
5	325,793.71	0.04%	40	0.03%
6	324,379.22	0.04%	222	0.19%
7	301,762.83	0.04%	19	0.02%
8	294,331.35	0.03%	28	0.02%
9	241,012.55	0.03%	10	0.01%
10	240,379.04	0.03%	25	0.02%
11	222,530.61	0.03%	34	0.03%
12	212,659.55	0.03%	23	0.02%
13	207,898.83	0.02%	24	0.02%
14	205,603.36	0.02%	13	0.01%
15	197,469.96	0.02%	38	0.03%
16	195,851.14	0.02%	25	0.02%
17	192,924.68	0.02%	13	0.01%
18	192,256.79	0.02%	62	0.05%
19	190,483.94	0.02%	13	0.01%
20	184,430.54	0.02%	18	0.02%
Total	5,446,433.44	0.65%	935	0.81%

Total Portfolio Balance: 844,199,952.42









## **Monthly Investor Report**

Reporting Date: Oct 11, 2023 Payment Date: Oct 20, 2023

Period No.: 12

Monthly Period: Sept, 2023 Interest Period: Sept 20, 2023 to Oct 20, 2023

= 30 days

## 14. Geographical Distribution

#### **Initial Portfolio**

Group in Region	Current Aggregate Discounted Lease Balance in EUR	Discounted Lease	Contracts	
Post Code Area 0	39,724,533.83	4.71%	4,538	4.42%
Post Code Area 1	44,627,113.54	5.29%	5,037	4.91%
Post Code Area 2	76,859,647.17	9.10%	8,934	8.71%
Post Code Area 3	81,416,910.10	9.64%	10,174	9.92%
Post Code Area 4	101,819,975.58	12.06%	12,224	11.91%
Post Code Area 5	92,810,527.29	10.99%	11,112	10.83%
Post Code Area 6	103,494,197.82	12.26%	13,350	13.01%
Post Code Area 7	103,197,603.33	12.22%	13,149	12.82%
Post Code Area 8	124,808,070.33	14.78%	14,792	14.42%
Post Code Area 9	75,441,367.03	8.94%	9,284	9.05%
Total	844,199,946.02	100.00%	102,594	100.00%









Reporting Date: Oct 11, 2023 Payment Date: Oct 20, 2023

Period No.: 12

Monthly Period: Sept, 2023

Interest Period: Sept 20, 2023 to Oct 20, 2023

= 30 days

## 14. Geographical Distribution (Cont')

#### **Current Portfolio:**

Group in Region	Current Aggregate Discounted Lease	3	Number of Contracts	Number of Contracts in %
	Balance in EUR	Balance in %		
Post Code Area 0	39,734,232.20		4,977	4.35%
Post Code Area 1	44,274,815.93	5.24%	5,689	4.97%
Post Code Area 2	77,217,928.14	9.15%	10,116	8.84%
Post Code Area 3	80,033,861.68	9.48%	11,255	9.84%
Post Code Area 4	100,151,773.24	11.86%	13,486	11.79%
Post Code Area 5	93,977,732.88	11.13%	12,522	10.95%
Post Code Area 6	103,703,281.28	12.28%	14,800	12.94%
Post Code Area 7	104,228,026.08	12.35%	14,562	12.73%
Post Code Area 8	124,447,497.04	14.74%	16,498	14.42%
Post Code Area 9	76,349,334.11	9.04%	10,481	9.16%
Post Code Area Others	81,469.84	0.01%	15	0.01%
Total	844,199,952.42	100.00%	114,401	100.00%









Reporting Date: Oct 11, 2023 Payment Date: Oct 20, 2023

Period No.: 12

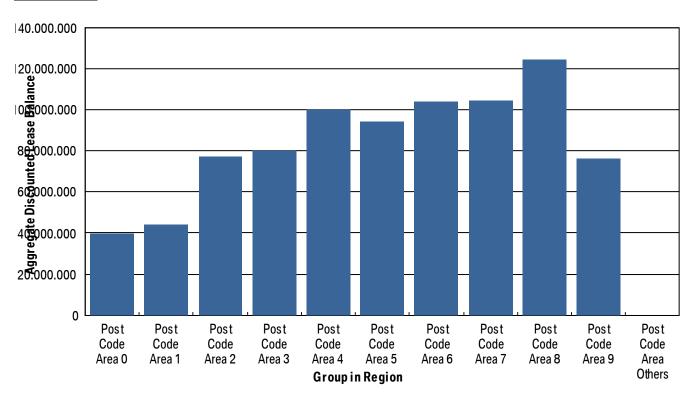
Monthly Period: Sept, 2023

Interest Period: Sept 20, 2023 to Oct 20, 2023

#### = 30 days

#### 14.a Geographical Distribution (Graph)

#### **Current Portfolio:**













Period No.: 12 Monthly Period: Sept, 2023

Reporting Date:

Payment Date:

Interest Period: Sept 20, 2023 to Oct 20, 2023

= 30 days

Oct 11, 2023

Oct 20, 2023

## 15. Object Type

#### Initial Portfolio

Vehicle Type *	Current Aggregate Discounted Lease Balance in EUR	Discounted Lease	Contracts	
New	830,418,833.34	98.37%	101,275	98.71%
Used	13,781,112.68	1.63%	1,319	1.29%
Total	844,199,946.02	100.00%	102,594	100.00%

<sup>\*</sup>New Car: include, for the avoidance of doubt, demonstration cars.

Customer Type **	Current Aggregate Discounted Lease Balance in EUR	Discounted Lease	Contracts	
Commercial	473,071,886.27	56.04%	44,251	43.13%
Private Individual	371,128,059.75	43.96%	58,343	56.87%
Total	844,199,946.02	100.00%	102,594	100.00%

<sup>\*\*</sup> Private: include, for the avoidance of doubt, self-employed individuals.









## **Monthly Investor Report**

Reporting Date: Oct 11, 2023 Payment Date: Oct 20, 2023

Period No.: 12

Monthly Period: Sept, 2023

Interest Period: Sept 20, 2023 to Oct 20, 2023

= 30 days

## 15. Object Type (Cont')

#### **Current Portfolio**

Vehicle Type *	Current Aggregate Discounted Lease Balance in EUR	Discounted Lease	Contracts	
New	827,565,880.49	98.03%	112,434	98.28%
Used	16,634,071.93	1.97%	1,967	1.72%
Total	844,199,952.42	100.00%	114,401	100.00%

<sup>\*</sup>New Car: include, for the avoidance of doubt, demonstration cars.

Customer Type **	Current Aggregate Discounted Lease Balance in EUR	Discounted Lease	Contracts	
Commercial	493,867,147.57	58.50%	,	
Private Individual	350,332,804.85	41.50%	62,503	54.64%
Total	844,199,952.42	100.00%	114,401	100.00%

<sup>\*\*</sup> Private: include, for the avoidance of doubt, self-employed individuals.









Reporting Date: Oct 11, 2023 Payment Date: Oct 20, 2023

Period No.: 12

Monthly Period: Sept, 2023 Interest Period: Sept 20, 20

: Sept 20, 2023 to Oct 20, 2023 = 30 days

### 16. Delinquencies

#### **Initial Portfolio**

Days Past Due	Current Aggregate Discounted Lease Balance in EUR	Discounted Lease	Contracts	
1 - 30	0.00	0.00%	0	0.00%
31 - 60	0.00	0.00%	0	0.00%
61 - 90	0.00	0.00%	0	0.00%
91 - 120	0.00	0.00%	0	0.00%
> 120	0.00	0.00%	0	0.00%
Total	0.00	0.00%	0	0.00%

#### **Current Portfolio**

Days Past Due	Current Aggregate Discounted Lease Balance in EUR	Discounted Lease	Contracts	Number of Contracts %
1 - 30	1,630,752.32	0.19%	203	0.18%
31 - 60	804,639.02	0.10%	77	0.07%
61 - 90	305,919.23	0.04%	39	0.03%
91 - 120	242,926.92	0.03%	29	0.03%
> 120	431,378.02	0.05%	48	0.04%
Total	3,415,615.51	0.40%	396	0.35%









Reporting Date: Oct 11, 2023 Payment Date: Oct 20, 2023

Period No.: 12

Monthly Period: Sept, 2023

Interest Period: Sept 20, 2023 to Oct 20, 2023

= 30 days

## 16. a Delinquency Analysis

Monthly Period	Performing in EUR	Delinquencies			
		31-60 Days Past Due in EUR	61-90 Days Past Due in EUR	91-120 Days Past Due in EUR	>120 Days Past Due in EUR
Oct - 22	844,199,974.46	0.00	0.00	0.00	0.00
Nov - 22	843,664,170.24	535,800.01	0.00	0.00	0.00
Dec - 22	843,447,059.55	401,182.88	351,732.57	0.00	0.00
Jan - 23	843,257,057.61	470,547.17	207,410.03	264,949.50	0.00
Feb - 23	842,953,760.57	586,811.30	293,538.02	165,400.25	200,404.56
Mar - 23	842,982,421.17	497,581.93	306,849.35	178,402.84	234,623.11
Apr - 23	842,684,076.96	683,219.56	307,709.81	188,754.00	336,238.88
May - 23	842,510,608.32	578,516.70	478,325.53	296,313.16	336,066.88
June - 23	842,498,650.05	472,276.63	407,622.62	389,627.02	431,803.19
July - 23	842,630,574.92	385,498.39	318,199.32	317,983.14	547,654.96
Aug - 23	842,576,681.06	652,595.75	272,865.68	272,516.71	425,266.93
Sept - 23	842,415,089.23	804,639.02	305,919.23	242,926.92	431,378.02









## **Monthly Investor Report**

Reporting Date: Oct 11, 2023 Payment Date: Oct 20, 2023

Period No.: 12

Monthly Period: Sept, 2023

Interest Period: Sept 20, 2023 to Oct 20, 2023

= 30 days

### 17. Seasoning

#### **Initial Portfolio**

Group in Months	Current Aggregate Discounted Lease Balance in EUR	Discounted Lease	Number of Contracts	
<= 6	356,639,631.59	42.25%	27,339	26.65%
> 6 - <= 12	252,470,683.11	29.91%	26,642	25.97%
> 12 - <= 24	170,239,583.65	20.17%	24,248	23.63%
> 24 - <= 36	54,239,653.46	6.42%	19,913	19.41%
> 36 - <= 42	9,418,609.11	1.12%	3,823	3.73%
> 42 - <= 48	1,024,762.22	0.12%	559	0.54%
> 48 - <= 53	143,028.46	0.02%	51	0.05%
>53	23,994.42	0.00%	19	0.02%
Total	844,199,946.02	100.00%	102,594	100.00%

WA: 10.18 MIN: 2.00 MAX: 63.00









## **Monthly Investor Report**

17. Seasoning (Cont')

#### **Current Portfolio**

**Group in Months Current Aggregate** Number of **Current Aggregate** Number of **Discounted Lease Discounted Lease** Contracts Contracts in % Balance in EUR Balance in % 83,013,078.56 9.83% 5,098 <= 6 4.46% 17,464 26.82% > 6 - <= 12 226,433,817.16 15.27% > 12 - <= 24 455,656,469.03 53.97% 63,217 55.26% > 24 - <= 36 74,033,859.09 8.77% 24,781 21.66% 3,662,220.01 > 36 - <= 42 0.43% 1,932 1.69% 1,240,021.86 1,739 > 42 - <= 48 0.15% 1.52% > 48 - <= 53 112,355.89 0.01% 110 0.10% > 53 48,130.82 0.01% 60 0.05% Total 844,199,952.42 100.00% 114,401 100.00%

WA: 15.18 MIN: 2.00 MAX: 60.00 Reporting Date: Oct 11, 2023 Payment Date: Oct 20, 2023

Period No.: 12

Monthly Period: Sept, 2023

Interest Period: Sept 20, 2023 to Oct 20, 2023

= 30 days









Reporting Date: Oct 11, 2023 Payment Date: Oct 20, 2023

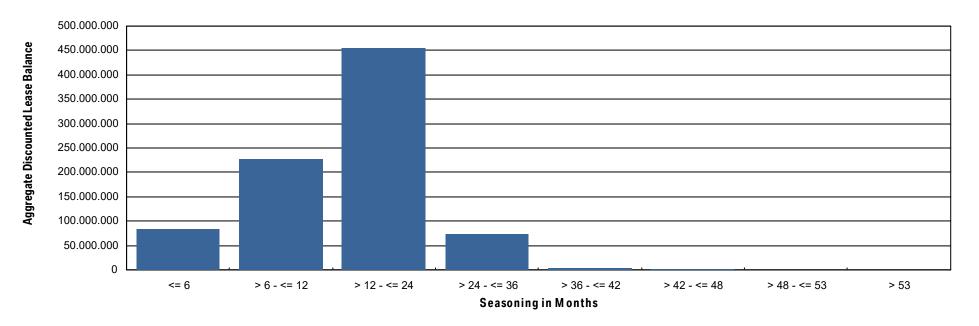
Period No.: 12

Monthly Period: Sept, 2023

Interest Period: Sept 20, 2023 to Oct 20, 2023

= 30 days

### 17.Seasoning (Graph)











## **Monthly Investor Report**

Reporting Date: Oct 11, 2023 Payment Date: Oct 20, 2023

Period No.: 12

Monthly Period: Sept, 2023 Interest Period: Sept 20, 20

od: Sept 20, 2023 to Oct 20, 2023 = 30 days

### 18. Remaining Term

#### **Initial Portfolio**

Group in Months	Current Aggregate Discounted Lease Balance in EUR	Discounted Lease	Contracts	
<= 6	18,297,871.46	2.17%	12,842	12.52%
> 6 - <= 12	40,960,626.76	4.85%	12,514	12.20%
> 12 - <= 24	196,985,091.65	23.33%	30,077	29.32%
> 24 - <= 36	447,753,404.88	53.04%	38,465	37.49%
> 36 - <= 42	66,787,582.43	7.91%	4,433	4.32%
> 42 - <= 48	71,823,444.60	8.51%	4,158	4.05%
> 48 - <= 53	461,667.20	0.05%	38	0.04%
> 53	1,130,257.04	0.13%	67	0.07%
Total	844,199,946.02	100.00%	102,594	100.00%

WA: 28.33 MIN: 3.00 MAX: 58.00









## **Monthly Investor Report**

Reporting Date: Oct 11, 2023 Payment Date: Oct 20, 2023

Period No.: 12

Monthly Period: Sept, 2023

Interest Period: Sept 20, 2023 to Oct 20, 2023

= 30 days

## 18. Remaining Term (Cont')

#### **Current Portfolio**

Group in Months	Current Aggregate Discounted Lease Balance in EUR	Discounted Lease	Contracts	
<= 6	14,215,625.35	1.68%	17,223	15.05%
> 6 - <= 12	68,450,197.90	8.11%	19,818	17.32%
> 12 - <= 24	362,850,622.46	42.98%	48,557	42.44%
> 24 - <= 36	305,103,472.98	36.14%	23,440	20.49%
> 36 - <= 42	71,631,448.59	8.49%	4,282	3.74%
> 42 - <= 48	21,179,564.04	2.51%	1,046	0.91%
> 48 - <= 53	491,840.40	0.06%	25	0.02%
> 53	277,180.70	0.03%	10	0.01%
Total	844,199,952.42	100.00%	114,401	100.00%

WA: 24.34 MIN: 0.00 MAX: 57,00









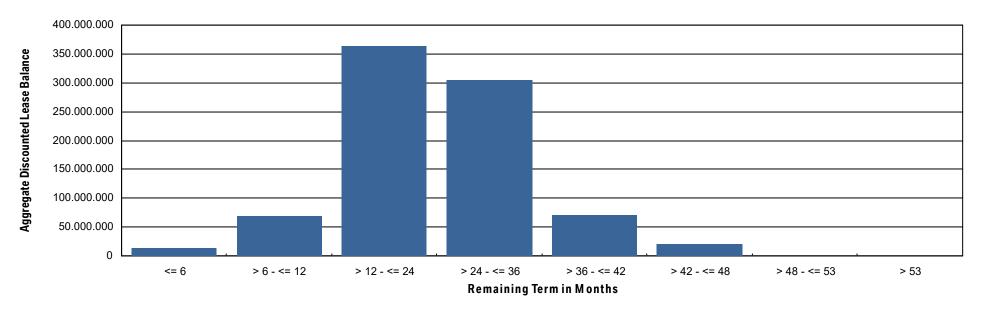
Reporting Date: Oct 11, 2023 Payment Date: Oct 20, 2023

Period No.: 12

Monthly Period: Sept, 2023 Interest Period: Sept 20, 2023 to Oct 20, 2023

= 30 days

## 18.a Remaining Term (Graph)











## **Monthly Investor Report**

Reporting Date: Oct 11, 2023 Payment Date: Oct 20, 2023

Period No.: 12

Monthly Period: Sept, 2023 Interest Period: Sept 20, 20

d: Sept 20, 2023 to Oct 20, 2023 = 30 days

## 19. Original Term

#### **Initial Portfolio**

Group in Months	Current Aggregate Discounted Lease Balance in EUR	Discounted Lease	Contracts	
<= 6	11,445.83	0.00%	13	0.01%
> 6 - <= 12	289,461.77	0.03%	143	0.14%
> 12 - <= 24	30,072,820.92	3.56%	7,955	7.75%
> 24 - <= 36	580,585,974.05	68.77%	71,552	69.74%
> 36 - <= 42	43,233,451.17	5.12%	6,726	6.56%
> 42 - <= 48	186,916,375.90	22.14%	15,868	15.47%
> 48 - <= 53	51,966.46	0.01%	12	0.01%
> 53	3,038,449.92	0.36%	325	0.32%
Total	844,199,946.02	100.00%	102,594	100.00%

WA: 38.51
MIN: 5.00
MAX: 66.00









## **Monthly Investor Report**

Reporting Date: Oct 11, 2023
Payment Date: Oct 20, 2023
Payint No. 2023

Period No.: 12

Monthly Period: Sept, 2023

Interest Period: Sept 20, 2023 to Oct 20, 2023

= 30 days

## 19. Original Term (Cont')

#### **Current Portfolio**

Group in Months	Current Aggregate Discounted Lease Balance in EUR	Discounted Lease	Contracts	Number of Contracts in %
<= 6	2,173.27	0.00%	4	0.00%
> 6 - <= 12	222,833.51	0.03%	142	0.12%
> 12 - <= 24	17,287,428.25	2.05%	8,808	7.70%
> 24 - <= 36	542,055,367.20	64.21%	78,270	68.42%
> 36 - <= 42	34,700,780.18	4.11%	5,463	4.78%
> 42 - <= 48	246,258,764.74	29.17%	21,214	18.54%
> 48 - <= 53	66,890.53	0.01%	101	0.09%
> 53	3,605,714.74	0.43%	399	0.35%
Total	844,199,952.42	100.00%	114,401	100.00%

WA: 39,51
MIN: 6.00
MAX: 60.00









Reporting Date: Oct 11, 2023 Payment Date: Oct 20, 2023

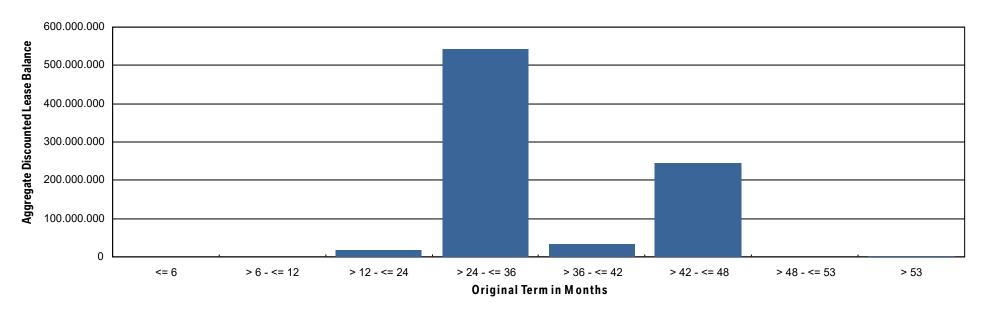
Period No.: 12

Monthly Period: Sept, 2023

Interest Period: Sept 20, 2023 to Oct 20, 2023

= 30 days

### 19.a Original Term (Graph)











Reporting Date: Oct 11, 2023 Payment Date: Oct 20, 2023

Period No.: 12

Monthly Period: Sept, 2023

Interest Period: Sept 20, 2023 to Oct 20, 2023

= 30 days

## 20. Vehicle Class

#### **Initial Portfolio**

Group in Vehicle Class	Current Aggregate Discounted Lease Balance in EUR	Current Aggregate Discounted Lease Balance in %	Number of Contracts	Number of Contracts in %
BMW 1 Series	56,256,791.15	6.66%	11,651	11.36%
BMW 2 Series	38,203,328.52	4.53%	6,102	5.95%
BMW 3 Series	83,903,914.14	9.94%	9,207	8.97%
BMW 4 Series	54,080,547.01	6.41%	3,840	3.74%
BMW 5 Series	84,080,656.91	9.96%	7,637	7.44%
BMW 6 Series	3,482,180.28	0.41%	329	0.32%
BMW 7 Series	13,001,244.80	1.54%	873	0.85%
BMW 8 Series	14,260,399.43	1.69%	704	0.69%
BMW Group Others	9,181,406.24	1.09%	738	0.72%
BMW i3 Series	31,665,366.41	3.75%	7,856	7.66%
BMW i8 Series	873,403.39	0.10%	73	0.07%
BMW iX	11,263,958.71	1.33%	376	0.37%
BMW X1 Series	71,789,512.49	8.50%	10,878	10.60%
BMW X2 Series	22,348,446.89	2.65%	3,800	3.70%
BMW X3 Series	98,747,567.71	11.70%	9,439	9.20%
BMW X4 Series	18,450,737.33	2.19%	1,670	1.63%
BMW X5 Series	86,807,078.91	10.28%	4,903	4.78%
BMW X6 Series	18,480,318.17	2.19%	917	0.89%
BMW X7 Series	9,788,893.20	1.16%	486	0.47%
BMW Z4 Series	14,933,150.82	1.77%	1,517	1.48%
MINI Clubman	9,741,029.68	1.15%	1,878	1.83%
MINI Hatch	92,860,013.83	11.00%	17,720	17.27%
Total	844,199,946.02	100.00%	102,594	100.00%









Reporting Date: Oct 11, 2023 Payment Date: Oct 20, 2023

Period No.: 12

Monthly Period: Sept, 2023

Interest Period: Sept 20, 2023 to Oct 20, 2023

= 30 days

## 20. Vehicle Class (Cont')

Group in Vehicle Class	Current Aggregate Discounted Lease	Current Aggregate Discounted Lease	Number of Contracts	Number of Contracts in %
	Balance in EUR	Balance in %	Contracts	Contracts in 70
	Balance III Lore	Dalance III 70		
BMW 1 Series	51,652,458.10	6.12%	12,158	10.63%
BMW 2 Series	42,650,270.48	5.05%	6,890	6.02%
BMW 3 Series	82,400,262.39	9.76%	10,073	8.80%
BMW 4 Series	66,138,988.58	7.83%	5,210	4.55%
BMW 5 Series	79,112,387.88	9.37%	7,625	6.67%
BMW 6 Series	2,561,879.62	0.30%	247	0.22%
BMW 7 Series	9,332,266.96	1.11%	724	0.63%
BMW 8 Series	13,018,079.88	1.54%	698	0.61%
BMW Group Others	9,394,665.69	1.11%	915	0.80%
BMW i3 Series	22,943,601.91	2.72%	9,120	7.97%
BMW i8 Series	328,596.56	0.04%	39	0.03%
BMW iX	15,134,785.18	1.79%	628	0.55%
BMW X1 Series	68,487,476.60	8.11%	11,368	9.94%
BMW X2 Series	20,074,780.78	2.38%	3,608	3.15%
BMW X3 Series	98,049,039.47	11.61%	10,591	9.26%
BMW X4 Series	16,724,307.92	1.98%	1,644	1.44%
BMW X5 Series	91,745,867.28	10.87%	5,935	5.19%
BMW X6 Series	17,546,309.42	2.08%	1,038	0.91%
BMW X7 Series	10,513,996.61	1.25%	559	0.49%
BMW Z4 Series	13,656,606.57	1.62%	1,641	1.43%
MINI Clubman	8,915,954.46	1.06%	1,749	1.53%
MINI Hatch	103,817,370.08	12.30%	21,941	19.18%
Total	844,199,952.42	100.00%	114,401	100.00%









Reporting Date: Oct 11, 2023
Payment Date: Oct 20, 2023

Period No.: 12

Monthly Period: Sept, 2023

Interest Period: Sept 20, 2023 to Oct 20, 2023

= 30 days

## 21. Payment Type

#### **Initial Portfolio**

Group in Payment Type	Current Aggregate Discounted Lease Balance in EUR	Discounted Lease	Contracts	
Direct Debit	842,005,097.19	99.74%	102,354	99.77%
Self Payment	2,194,848.83	0.26%	240	0.23%
Total	844,199,946.02	100.00%	102,594	100.00%

Group in Payment Type	Current Aggregate Discounted Lease Balance in EUR	Discounted Lease	Contracts	
Direct Debit	840,505,208.45	99.56%	113,919	99.58%
Self Payment	3,694,743.97	0.44%	482	0.42%
Total	844,199,952.42	100.00%	114,401	100.00%









Reporting Date: Oct 11, 2023 Payment Date: Oct 20, 2023

Period No.: 12

Monthly Period: Sept, 2023

Interest Period: Sept 20, 2023 to Oct 20, 2023

= 30 days

### 22. Contracts Per Lessee

#### **Initial Portfolio**

Number of Contracts	Current Aggregate Discounted Lease Balance in EUR	Discounted Lease	Contracts	
1	699,502,096.64	82.86%	88,135	85.91%
2 - 4	120,537,579.76	14.28%	11,553	11.26%
5 - 7	10,764,456.81	1.28%	1,153	1.12%
8 - 10	3,285,675.12	0.39%	361	0.35%
>10	10,110,137.69	1.20%	1,392	1.36%
Total	844,199,946.02	100.00%	102,594	100.00%

Number of Contracts	Current Aggregate Discounted Lease Balance in EUR	Discounted Lease	Contracts	
1	676,705,993.40	80.16%	95,442	83.43%
2 - 4	138,871,335.33	16.45%	14,869	13.00%
5 - 7	13,531,373.02	1.60%	1,568	1.37%
8 - 10	4,868,570.76	0.58%	602	0.53%
>10	10,222,679.91	1.21%	1,920	1.68%
Total	844,199,952.42	100.00%	114,401	100.00%









Reporting Date: Oct 11, 2023 Payment Date: Oct 20, 2023

Period No.: 12

Monthly Period: Sept, 2023

Interest Period: Sept 20, 2023 to Oct 20, 2023 = 30 days

## 23. Replenishment Conditions

Replenishment Condition	Current Aggregate Discounted Lease Balance in EUR	Current Aggregate Discounted Lease Balance in %	Limit of Aggregate Discounted Lease Balance	Condition met?
Single Borrower Limit	521,905.51	0.06 %	<= 1,000,000.00	yes









Reporting Date: Oct 11, 2023 Payment Date: Oct 20, 2023

Period No.: 12

Monthly Period: Sept, 2023

Interest Period: Sept 20, 2023 to Oct 20, 2023

= 30 days

### 24. Amortisation

#### **Initial Portfolio**

Period	Month / Year	Principal Balance in EUR
0	Sept, 2022	844,199,946.02
1	Oct, 2022	807,698,828.55
2	Nov, 2022	771,015,201.13
3	Dec, 2022	735,189,464.60
4	Jan, 2023	700,563,632.20
5	Feb, 2023	666,740,621.12
6	Mar, 2023	633,721,336.43
7	Apr, 2023	601,447,077.62
8	May, 2023	569,731,012.03
9	June, 2023	538,640,056.59
10	July, 2023	508,369,925.57
11	Aug, 2023	478,713,810.08
12	Sept, 2023	449,579,739.95
13	Oct, 2023	421,008,924.83
14	Nov, 2023	393,004,852.10
15	Dec, 2023	365,846,616.23
16	Jan, 2024	339,275,454.57
17	Feb, 2024	313,140,371.54
18	Mar, 2024	287,503,462.71
19	Apr, 2024	262,471,476.20
20	May, 2024	238,196,639.80
21	June, 2024	215,076,558.91
22	July, 2024	193,199,007.46
23	Aug, 2024	172,330,635.11
24	Sept, 2024	152,401,190.67
25	Oct, 2024	133,629,942.28
26	Nov, 2024	116,126,207.75
27	Dec, 2024	100,137,840.46
28	Jan, 2025	85,422,909.62
29	Feb, 2025	71,900,277.56
30	Mar, 2025	59,743,709.34

Period	Month / Year	Principal Balance in EUR	Reduction in EUR
12	Sept, 2023	844,199,952.42	
13	Oct, 2023	798,769,047.31	45,430,905.11
14	Nov, 2023	756,634,168.31	42,134,879.00
15	Dec, 2023	715,364,900.53	41,269,267.78
16	Jan, 2024	674,695,716.01	40,669,184.52
17	Feb, 2024	634,448,844.88	40,246,871.13
18	Mar, 2024	594,689,007.69	39,759,837.19
19	Apr, 2024	555,534,609.88	39,154,397.81
20	May, 2024	517,160,251.58	38,374,358.30
21	June, 2024	479,997,683.84	37,162,567.74
22	July, 2024	444,135,351.76	35,862,332.08
23	Aug, 2024	409,388,926.98	34,746,424.78
24	Sept, 2024	375,724,432.93	33,664,494.05
25	Oct, 2024	343,349,549.82	32,374,883.11
26	Nov, 2024	312,385,127.91	30,964,421.91
27	Dec, 2024	283,108,745.54	29,276,382.37
28	Jan, 2025	255,221,323.08	27,887,422.46
29	Feb, 2025	228,629,141.47	26,592,181.61
30	Mar, 2025	203,517,354.83	25,111,786.64
31	Apr, 2025	180,290,097.35	23,227,257.48
32	May, 2025	158,831,151.50	21,458,945.85
33	June, 2025	139,475,857.95	19,355,293.55
34	July, 2025	122,221,357.12	17,254,500.83
35	Aug, 2025	106,674,895.84	15,546,461.28
36	Sept, 2025	92,476,101.07	14,198,794.77
37	Oct, 2025	79,609,999.68	12,866,101.39
38	Nov, 2025	68,195,145.12	11,414,854.56
39	Dec, 2025	58,454,788.38	9,740,356.74
40	Jan, 2026	49,830,008.19	8,624,780.19
41	Feb, 2026	41,976,514.59	7,853,493.60
42	Mar, 2026	34,934,567.42	7,041,947.17









Reporting Date: Oct 11, 2023 Payment Date: Oct 20, 2023

Period No.: 12

Monthly Period: Sept, 2023

Interest Period: Sept 20, 2023 to Oct 20, 2023 = 30 days

### 24. Amortisation

#### **Initial Portfolio**

Period	Month / Year	Principal Balance in EUR
31	Apr, 2025	49,307,049.40
32	May, 2025	40,506,736.61
33	June, 2025	33,651,491.51
34	July, 2025	28,739,656.54
35	Aug, 2025	24,789,922.77
36	Sept, 2025	21,027,441.93
37	Oct, 2025	17,505,452.07
38	Nov, 2025	14,240,700.17
39	Dec, 2025	11,301,778.73
40	Jan, 2026	8,668,364.35
41	Feb, 2026	6,307,071.81
42	Mar, 2026	4,231,260.96
43	Apr, 2026	2,561,225.69
44	May, 2026	1,288,209.94
45	June, 2026	529,198.65
46	July, 2026	268,489.84
47	Aug, 2026	233,931.77
48	Sept, 2026	200,735.23
49	Oct, 2026	168,657.99
50	Nov, 2026	137,550.21
51	Dec, 2026	109,490.06
52	Jan, 2027	84,135.08
53	Feb, 2027	60,708.98
54	Mar, 2027	40,055.29
55	Apr, 2027	24,517.18
56	May, 2027	12,753.10
57	June, 2027	3,890.11
58	July, 2027	0.00

Period	Month / Year	Principal Balance in EUR	Reduction in EUR
43	Apr, 2026	28,837,633.56	6,096,933.86
44	May, 2026	23,522,329.09	5,315,304.47
45	June, 2026	19,055,025.68	4,467,303.41
46	July, 2026	15,381,904.70	3,673,120.98
47	Aug, 2026	12,229,542.65	3,152,362.05
48	Sept, 2026	9,475,334.05	2,754,208.60
49	Oct, 2026	7,120,095.55	2,355,238.50
50	Nov, 2026	5,204,946.67	1,915,148.88
51	Dec, 2026	3,804,595.59	1,400,351.08
52	Jan, 2027	2,726,287.06	1,078,308.53
53	Feb, 2027	1,827,812.04	898,475.02
54	Mar, 2027	1,134,378.59	693,433.45
55	Apr, 2027	672,544.30	461,834.29
56	May, 2027	352,006.43	320,537.87
57	June, 2027	175,487.25	176,519.18
58	July, 2027	109,095.09	66,392.16
59	Aug, 2027	82,433.08	26,662.01
60	Sept, 2027	61,227.37	21,205.71
61	Oct, 2027	45,714.49	15,512.88
62	Nov, 2027	32,521.79	13,192.70
63	Dec, 2027	22,630.88	9,890.91
64	Jan, 2028	15,244.35	7,386.53
65	Feb, 2028	9,381.65	5,862.70
66	Mar, 2028	4,562.73	4,818.92
67	Apr, 2028	1,956.84	2,605.89
68	May, 2028	531.85	1,424.99
69	June, 2028	0.00	531.85
70	July, 2028	0.00	0.00









## **Monthly Investor Report**

### 25. Priority of Payments

#### All amounts in EUR

Available Distribution Amount	+	56,501,297.28
Taxes	-	4,820.16
Trustee Payment	-	0.00
Senior Expenses	-	20,240.63
Swap Net Payment	-	0.00
Class A Interest	-	2,770,326.00
Class B Interest	-	187,252.14
Cash Reserve	-	7,598,000.00
Replenishment Amount	-	44,072,682.55
Principal Class A	-	0.00
Principal Class B	-	0.00
Swap Termination Event	-	0.00
Subordinated Loan Interest	-	36,483.06
Subordinated Loan Principal	-	0.00
Seller	-	1,811,492.74
		. ,

Reporting Date: Oct 11, 2023 Payment Date: Oct 20, 2023

Period No.: 12

Monthly Period: Sept, 2023

Interest Period: Sept 20, 2023 to Oct 20, 2023

= 30 days









Reporting Date: Oct 11, 2023 Payment Date: Oct 20, 2023

Period No.: 12

Monthly Period: Sept, 2023

Interest Period: Sept 20, 2023 to Oct 20, 2023

#### = 30 days

## 26. Transaction Costs

Transaction Costs (in EUR)	Class A	Class B	Subordinated Loan	Total
Senior Expenses				20,240.63
Interest accrued for the Period	2,770,326.00	187,252.14	36,483.06	2,994,061.20
Interest payments for the Period	2,770,326.00	187,252.14	36,483.06	2,994,061.20
Cumulative Interest Payments	24,599,406.00	2,278,207.62	355,176.12	27,232,789.74
Unpaid Interest for the Period	0.00	0.00	0.00	0.00
Cumulative Unpaid Interest	0.00	0.00	0.00	0.00









Reporting Date: Oct 11, 2023 Payment Date: Oct 20, 2023

Period No.: 12

Monthly Period: Sept, 2023 Interest Period: Sept 20, 20

est Period: Sept 20, 2023 to Oct 20, 2023 = 30 days

## 27. Ratings

	Fitch	S&P	Moodys	DBRS
Notes - current ratings				
Class A	AAA	AAA	N/A	N/A
Class B	N/A	N/A	N/A	N/A

			Fitch	S&P	Moodys	DBRS	Trigger Breached
Transaction Parties	s - current ratings						
	BMW AG	Long Term	N/A	Α	A2	A high	
		Short Term	N/A	A-1	P-1	N/A	
Issuer Account Bank	The Bank of New York Mellon	Long Term	AA	AA-	N/A	N/A	no
		Short Term	F1+	A-1+	N/A	N/A	no
Swap Counterparty	DZ BANK AG	Long Term	AA-	A+	N/A	N/A	no
		Short Term	F1+	A-1	N/A	N/A	no

			Fitch	S&P	Moodys	DBRS
Transaction Parties	- required ratings					
Issuer Account Bank	The Bank of New York Mellon	Long Term	Α	Α	N/A	N/A
		Short Term	F1	A-1	N/A	N/A
Swap Counterparty	DZ BANK AG	Long Term	A-	A-	N/A	N/A
		Short Term	F1	A-1	N/A	N/A









## **Monthly Investor Report**

Reporting Date: Oct 11, 2023 Payment Date: Oct 20, 2023

Period No.: 12

Monthly Period: Sept, 2023

Interest Period: Sept 20, 2023 to Oct 20, 2023

= 30 days

## 28. Swap Information

Swap Counterparty	
Swap Counterparty	DZ Bank
Swap Termination Event	No

Swap data	
Swap type	Fixed floating interest rate swap
Notional amount in EUR	780,000,000.00
Fix leg	
Fixed rate	2.445%
Payment in EUR (Bavarian Sky S.A., Compartment German Auto Leases 7 to DZ Bank)	1,589,250.00
Floating leg	
Floating rate (Euribor)	3.762%
Payment in EUR (DZ Bank to Bavarian Sky S.A., Compartment German Auto Leases 7)	2,445,300.00
Net swap payment (in EUR)	856,050.00
- = from Bavarian Sky S.A., Compartment German Auto Leases 7 to DZ Bank	
+ = from DZ Bank to Bavarian Sky S.A., Compartment German Auto Leases 7)	