

Monthly Investor Report - July 2023









Monthly Investor Report

Index

- 1. **Contact Information**
- 2. Reporting Contact Details
- 3. Counterparty History
- **Overview Dates** 4.
- 5. **Deal Level Tests & Triggers**
- 6. Portfolio Information
- Replenishment Fund / Reserves 7.
- Performance Data 8.
- **Defaulted Amount & Recovery Amount** 9.
- 9.a Defaulted Amount & Recovery Amount - Lease Level Data
- Defaulted Amount & Recovery Amount Lease Level Data (Out of Deal) 9.b
- **Outstanding Notes Balance** 10.
- 11. Initial Aggregate Lease Balance
- 11.a Initial Aggregate Lease Balance (Graph)
- 12. Aggregate Lease Balance
- 12.a Aggregate Lease Balance (Graph)
- **Borrower Concentration** 13.
- 14. **Geographical Distribution**
- Geographical Distribution (Graph) 14.a
- 15. Object Type
- **Delinquencies** 16.
- **Delinquency Analysis** 16.a.
- 17. Seasoning
- Seasoning (Graph) 17.a
- Remaining Term 18.
- Remaining Term (Graph) 18.a
- Original Term 19.
- Original Term (Graph) 19.a
- Vehicle Class 20.
- 21. Payment Type
- 22. Contracts per Customer
- 23. Replenishment Conditions
- 24. Amortisation
- 25. **Priority of Payments**
- 26. **Transaction Costs**
- 27. Ratings
- 28. **Swap Information**

Reporting Date: Aug 09, 2023 Payment Date: Aug 21, 2023

Period No.: 10

Interest Period:

Monthly Period: July, 2023 July 20, 2023 to Aug 21, 2023



Issuer:







Bavarian Sky S.A., Compartment German Auto Leases 7

Monthly Investor Report

1. Contact Information

Bavarian Sky S.A.

Acting in respect of its Compartment German Auto Leases 7

287-289 route d'Arlon L-1150 Luxembourg

Grand Duchy of Luxembourg

Attn.: The Directors

LU-BavarianSky@intertrustgroup.com

+352 26 56 31 71

Corporate Administrator: Intertrust (Luxembourg) S.à r.l.

> 6, Rue Eugène Ruppert L-2453 Luxembourg

Luxembourg

Attn.: BUO - Capital Markets

LU-BavarianSky@intertrustgroup.com

+352 26 44 91

Originator/Servicer: BMW Bank GmbH

> Lilienthalallee 26 80939 Munich Germany

Attn.: ABS Servicing Team abs.bmwgroup@bmw.de

Calculation Agent: The Bank of New York Mellon

160 Queen Victoria Street

EC4V 4AL London **United Kingdom**

Attn.: BNYM Structured Finance Team 8

BNYM.Structured.Finance.Team.8@bnymellon.com

Period No.: 10

Monthly Period: July, 2023

July 20, 2023 to Aug 21, 2023 Interest Period:



Paying Agent:







Bavarian Sky S.A., Compartment German Auto Leases 7

Monthly Investor Report

1. Contact Information

The Bank of New York Mellon

160 Queen Victoria Street

EC4V 4AL London United Kingdom

Attn.: BNYM Structured Finance Team 8

BNYM.Structured.Finance.Team.8@bnymellon.com

Reporting Date:

Payment Date:

Monthly Period:

Interest Period:

Period No.:

Aug 09, 2023

Aug 21, 2023

July 20, 2023 to Aug 21, 2023

July, 2023

= 32 days

10

Issuer Account Bank: The Bank of New York Mellon

Friedrich-Ebert-Anlage 49, Messeturm

60327 Frankfurt am Main

Germany

Attn.: BNYM Structured Finance Team 8

BNYM.Structured.Finance.Team.8@bnymellon.com

Trustee: BNY MELLON CORPORATE TRUSTEE SERVICES LIMITED

160 Queen Victoria Street

EC4V 4AL London United Kingdom

Attn.: BNYM Structured Finance Team 8

BNYM.Structured.Finance.Team.8@bnymellon.com

Data Trustee: The Bank of New York Mellon

Friedrich-Ebert-Anlage 49, Messeturm

60327 Frankfurt am Main

Germany

Attn.: BNYM Structured Finance Team 8

BNYM.Structured.Finance.Team.8@bnymellon.com









Monthly Investor Report

1. Contact Information

Swap Counterparty:

DZ BANK AG

Deutsche Zentral-Genossenschaftsbank 60265 Frankfurt am Main Germany confirmations.otcderivatives@dzbank.de Reporting Date: Aug 09, 2023 Payment Date: Aug 21, 2023

Period No.: 10

Monthly Period: July, 2023

Interest Period: July 20, 2023 to Aug 21, 2023









Monthly Investor Report

2. Reporting Contact Details

Contact for Investor Reporting:

BMW Bank GmbH

Lilienthalallee 26 80939 Munich Germany

Attn.: BMW Bank - ABS Servicing Team

abs.bmwgroup@bmw.de +49-89-382-42480/-53070 Reporting Date: Aug 09, 2023 Payment Date: Aug 21, 2023

Period No.: 10

Monthly Period: July, 2023 Interest Period: July 20, 2023 to Aug 21, 2023









3. Counterparty History

Replacement Party to be added if applicable

Reporting Date: Aug 09, 2023 Payment Date:

Aug 21, 2023

Period No.: 10 Monthly Period:

July, 2023 Interest Period: July 20, 2023 to Aug 21, 2023









Payment Date: Aug 21, 2023 10 July, 2023

Period No.: Monthly Period:

Reporting Date:

July 20, 2023 to Aug 21, 2023 Interest Period:

= 32 days

Aug 09, 2023

4. Overview Dates

Initial Cut-Off Date: Issue Date:	Sept 30, 2022 Oct 20, 2022	Revolving Period End Date (including): Legal Maturity Date:	Oct 20, 2023 Oct 21, 2030
Reporting Date:	Aug 09, 2023		
Investor Reporting Date:	Aug 17, 2023		
Interest Determination Date:	July 18, 2023		
Reporting Frequency:	monthly		
Monthly Period No.:	10	(since Issue Date)	
Payment Date:	Aug 21, 2023		
Next Payment Date:	Sept 20, 2023		
Monthly Period:	July 01, 2023 uni	til July 31, 2023	









Monthly Investor Report

Reporting Date: Au
Payment Date: Au

Aug 09, 2023 Aug 21, 2023

Period No.: 10

Monthly Period: July, 2023 Interest Period: July 20, 2023 to Aug 21, 2023

= 32 days

5. Deal Level Tests & Triggers

"Early Amo	tization Event" means the occurrence of any of the following events during the Revolving Period:	Trigger Value	Actual Value	Trigger Breached
(i)	as at any Cut-Off Date, the Cumulative Gross Loss Ratio exceeds 2.75% for any Payment Date;	2.75%	0.10%	no
(ii)	as at any Payment Date, the 3 Month Rolling Average Delinquency Percentage exceeds 1.5%;	1.50%	0.20%	no
(iii)	if after application of the Available Distribution Amount in accordance with the Pre-Enforcement Priority of Payments, the Excess Collection Amount paid to the Replenishment Ledger under item eighth of the Pre-Enforcement Priority of Payments on any Payment Date (when aggregated with any Additional Purchase Price paid on such Payment Date) would be lower than the Replenishment Available Amount; on two consecutive Cut-Off Dates, the amount standing to the credit of the Replenishment Ledger exceeds 10% of the Initial Aggregate Discounted Outstanding Lease Balance;	yes 10.00%	no 0.00%	no
(v)	the occurrence of an Issuer Event of Default; or	yes	no	no
(vi)	the occurrence of a Servicer Termination Event.	yes	no	no









Monthly Investor Report

Reporting Date: Aug 09, 2023 Aug 21, 2023 Payment Date:

Period No.: 10

July, 2023 Monthly Period:

Interest Period: July 20, 2023 to Aug 21, 2023

= 32 days

6. Portfolio Information

current period prior period

	·	
Outstanding receivables (in EUR)	Aggregate Discounted Lease Balance	Aggregate Discounted Lease Balance
Beginning of period	844,199,979.51	844,199,830.59
Scheduled Principal payments	40,195,756.23	40,018,021.46
Repurchases* principal Repurchases* number of contracts	2,718,179.64 1,527	3,068,800.29 1,502
Total principal collections	42,913,935.87	43,086,821.75
Total interest collections	4,138,614.88	4,180,939.57
Unpaid Interest	63,934.32	21,887.18
Defaulted Amounts	241,426.09	196,483.21
Recoveries	538.70	215.19
Additional Lease Receivables amount	43,091,358.86	43,261,566.70
End of Period	844,199,910.73	844,199,979.51
Current repurchase rate (annualised)	3.80%	4.28%

Repurchases include all contracts repurchased due to early terminations or financial changes









7. Replenishment Fund / Reserves

Replenishment Fund	in EUR
Outstanding replenishment fund beginning of period	20.49
Interest on replenishment fund - previous period	0.00
Additional Lease Receivables	43,091,358.86
Outstanding replenishment fund end of period	89.27

Cash Reserve	in % in	EUR
Outstanding cash reserve beginning of period	7,598,00	0.00
Interest on cash reserve - previous period		0.00
Required cash reserve	7,598,00	0.00
Outstanding cash reserve end of period	7,598,00	0.00

Reporting Date: Aug 09, 2023 Payment Date: Aug 21, 2023

Period No.: 10

Monthly Period: July, 2023 Interest Period: July 20, 2023 to Aug 21, 2023









Reporting Date: Aug 09, 2023 Payment Date: Aug 21, 2023

Period No.: 10

Monthly Period: July, 2023

Interest Period: July 20, 2023 to Aug 21, 2023

= 32 days

7. Replenishment Fund / Reserves (Cont')

Additional Reserves Triggers*											
Reserves	Current ratio	Trigger		Required Rating BMW AG							
				Fitch	S&P	Moody's	DBRS				
Commingling Reserve	N/A	N/A	Long Term	BBB	BBB	N/A	N/A	no			
			Short Term	F2	N/A	N/A	N/A				
Tax Reserve	N/A	N/A	Long Term	N/A	BBB	N/A	N/A	no			

Additional Reserves	in EUR
Outstanding Commingling Reserve end of period	0.00
Outstanding Tax Reserve end of period	0.00

^{*} Breach of this trigger in conjunction with any other event as set out in the Servicing Agreement and/or the Lease Receivables Purchase Agreement will oblige BMW Bank GmbH to post additional cash collateral. The Reserves will be adjusted on a monthly basis and shall be deposited in the Issuer Account and exclusively reserved to cover risks.









Monthly Investor Report

Reporting Date: Aug 09, 2023 Payment Date: Aug 21, 2023

Period No.: 10

Monthly Period: July, 2023 Interest Period: July 20, 2023 to Aug 21, 2023

= 32 days

8. Performance Data

Aggregate outstanding notes balance

 Beginning of period in EUR
 844,200,000.00

 End of period in EUR
 844,200,000.00

Ratios	in EUR	in %
31- 60 days past due		
31-60 days past due period before previous period	578,516.70	0.07
31- 60 days past due previous period	472,276.63	0.06
31- 60 days past due current period	385,498.39	0.05
61-90 days past due		
61-90 days past due period before previous period	478,325.53	0.06
61- 90 days past due previous period	407,622.62	0.05
61-90 days past due current period	318,199.32	0.04

57	
31	
385,498.39	
318,199.32	
241,426.09	
876,938.87	
538.70	
3,832.60	
	31 385,498.39 318,199.32 241,426.09 876,938.87 538.70









Reporting Date: Aug 09, 2023 Aug 21, 2023

Payment Date: Period No.: 10

July, 2023 Monthly Period:

Interest Period: July 20, 2023 to Aug 21, 2023

= 32 days

9. Defaulted Amount & Recovery Amount

Collection Period		Number of Defaulted Agreements in Collection Period	Defaulted Amount in Collection Period	Aggregate Defaulted Amount Since Initial Cut-Off Date	Number of Tolerance Write-Off's*	Tolerance Write-Off Amount*	Aggregate Tolerance Write-Off Amount Since Initial Cut-Off Date *	Purchased Amount of New Receiveables	Aggregate Amount of Purchased Receivables	Cum. Default Ratio (in % of Aggr. Amount of Purch. Rec.)	Recovery	Recovery Total	Recovery Total (in % of Aggr. Defaulted Amount)
Sept - 22	1	0	n/a	n/a	n/a	n/a	n/a	844,199,946.02	844,199,946.02	n/a	n/a	n/a	n/a
Oct - 22	2	0	0.00	0.00	0	0.00	0.00	38,904,759.93	883,104,705.95	0.00%	0.00	0.00	0.00%
Nov - 22	3	0	0.00	0.00	0	0.00	0.00	40,498,482.59	923,603,188.54	0.00%	0.00	0.00	0.00%
Dec - 22	4	44	37.32	37.32	44	37.32	37.32	41,108,803.28	964,711,991.82	0.00%	0.00	0.00	0.00%
Jan - 23	5	55	4,994.25	5,031.57	33	57.80	95.12	41,238,155.17	1,005,950,146.99	0.00%	0.00	0.00	0.00%
Feb - 23	6	43	59,791.48	64,823.05	21	32.84	127.96	41,349,977.44	1,047,300,124.43	0.01%	0.00	0.00	0.00%
Mar - 23	7	51	97,777.00	162,600.05	32	38.11	166.07	41,971,248.29	1,089,271,372.72	0.01%	0.00	0.00	0.00%
Apr - 23	8	65	59,239.39	221,839.44	21	20.53	186.60	41,449,591.15	1,130,720,963.87	0.02%	1,576.14	1,576.14	0.71%
May - 23	9	43	217,190.13	439,029.57	14	3.66	190.26	42,194,729.15	1,172,915,693.02	0.04%	1,502.57	3,078.71	0.70%
June - 23	10	55	196,483.21	635,512.78	35	26.47	216.73	43,261,566.70	1,216,177,259.72	0.05%	215.19	3,293.90	0.52%
July - 23	11	52	241,426.09	876,938.87	22	0.22	216.95	43,091,358.86	1,259,268,618.58	0.07%	538.70	3,832.60	0.44%

^{*} tolerance write-off amount <=10 EUR









Reporting Date: Aug 09, 2023 Payment Date: Aug 21, 2023

Period No.: 10

Monthly Period: July, 2023

Interest Period: July 20, 2023 to Aug 21, 2023

= 32 days

9a. Defaulted Amount & Recovery Amount - Lease Level Data*

	Month / Year of Default	Month / Year of Lease Origination	Discounted Lease Balance (Initial)	Discounted Lease Balance at Default **	Recovery (Current Period)	Recovery Total	Discounted Lease Balance End of Period	Net Loss in %	Vehicle Type (New / Used)	Vehicle Class	Customer Type	Out of Deal (Month / Year)
21	May - 23	Oct - 19	6,035.36	5,105.90	0.00	0.00	5,105.90	84.60%	New	X1 Series	Commercial	
22	May - 23	Jan - 21	35,189.72	33,742.63	0.00	0.00	33,742.63	95.89%	New	X6 Series	Commercial	
23	May - 23	Mar - 21	6,042.07	4,333.86	0.00	0.00	4,333.86	71.73%	New	5 Series	Commercial	
24	May - 23	Apr - 21	11,634.97	11,190.35	0.00	0.00	11,190.35	96.18%	New	X5 Series	Commercial	
25	May - 23	July - 21	10,222.20	6,575.76	0.00	0.00	6,575.76	64.33%	New	7 Series	Commercial	
26	May - 23	Sept - 21	10,623.33	10,445.66	0.00	0.00	10,445.66	98.33%	New	i3 Series	Commercial	
27	May - 23	Sept - 21	20,281.45	20,895.74	0.00	0.00	20,895.74	103.03%	New	X5 Series	Commercial	
28	May - 23	Oct - 21	15,403.91	14,502.19	0.00	0.00	14,502.19	94.15%	New	3 Series	Commercial	
29	May - 23	Feb - 22	4,966.00	5,059.38	538.70	538.70	4,520.68	91.03%	New	i3 Series	Commercial	
30	May - 23	Apr - 22	15,545.00	14,921.30	0.00	0.00	14,921.30	95.99%	New	X3 Series	Commercial	
31	May - 23	Apr - 22	6,435.78	5,052.19	0.00	0.00	5,052.19	78.50%	New	2 Series	Private Individual	
32	May - 23	May - 22	19,720.20	18,836.23	0.00	0.00	18,836.23	95.52%	New	3 Series	Commercial	
33	May - 23	June - 22	9,821.05	8,096.98	0.00	0.00	8,096.98	82.45%	New	X1 Series	Private Individual	
34	May - 23	June - 22	33,112.67	29,993.48	0.00	0.00	29,993.48	90.58%	New	3 Series	Commercial	
35	May - 23	July - 22	23,078.14	22,288.39	0.00	0.00	22,288.39	96.58%	New	3 Series	Commercial	
36	June - 23	Aug - 19	5,127.98	3,022.76	0.00	0.00	3,022.76	58.95%	New	X5 Series	Commercial	
37	June - 23	June - 21	9,299.99	8,628.37	0.00	0.00	8,628.37	92.78%	New	3 Series	Commercial	
38	June - 23	June - 21	3,280.69	2,884.73	0.00	0.00	2,884.73	87.93%	New	1 Series	Private Individual	
39	June - 23	Aug - 21	14,888.30	9,679.04	0.00	0.00	9,679.04	65.01%	New	X3 Series	Private Individual	
40	June - 23	Nov - 21	20,062.72	16,444.82	0.00	0.00	16,444.82	81.97%	New	X5 Series	Commercial	
41	June - 23	Jan - 22	29,990.37	25,087.39	0.00	0.00	25,087.39	83.65%	New	X5 Series	Commercial	
42	June - 23	Apr - 22	31,961.94	29,644.24	0.00	0.00	29,644.24	92.75%	New	X6 Series	Commercial	
43	June - 23	June - 22	15,407.69	11,835.47	0.00	0.00	11,835.47	76.82%	New	X3 Series	Commercial	
44	June - 23	June - 22	36,737.02	34,274.62	0.00	0.00	34,274.62	93.30%	New	8 Series	Commercial	
45	June - 23	July - 22	11,834.07	9,812.26	0.00	0.00	9,812.26	82.92%	New	X2 Series	Commercial	
46	June - 23	Sept - 22	43,733.15	41,730.94	0.00	0.00	41,730.94	95.42%	New	X5 Series	Commercial	
47	July - 23	Oct - 20	9,156.13	7,760.78	0.00	0.00	7,760.78	84.76%	New	7 Series	Commercial	
48	July - 23	Feb - 21	4,093.52	2,350.60	0.00	0.00	2,350.60	57.42%	New	X3 Series	Commercial	
49	July - 23	Mar - 21	11,339.16	9,688.81	0.00	0.00	9,688.81	85.45%	New	3 Series	Commercial	
50	July - 23	May - 21	3,770.54	3,280.33	0.00	0.00	3,280.33	87.00%	New	2 Series	Private Individual	
51	July - 23	May - 21	17,917.03	16,582.53	0.00	0.00	16,582.53	92.55%	New	X5 Series	Commercial	
52	July - 23	Sept - 21	12,851.55	10,855.03	0.00	0.00	10,855.03	84.46%	New	Z4 Series	Private Individual	









Reporting Date: Aug 09, 2023 Payment Date: Aug 21, 2023

Period No.: 10

Monthly Period: July, 2023 Interest Period: July 20, 2023 to Aug 21, 2023

= 32 days

9a. Defaulted Amount & Recovery Amount - Lease Level Data*

	Month / Year of Default	Month / Year of Lease Origination	Discounted Lease Balance (Initial)	Discounted Lease Balance at Default **	Recovery (Current Period)	Recovery Total	Discounted Lease Balance End of Period	Net Loss in %	Vehicle Type (New / Used)	Vehicle Class	Customer Type	Out of Deal (Month / Year)
53	July - 23	Oct - 21	6,354.18	4,630.98	0.00	0.00	4,630.98	72.88%	New	2 Series	Commercial	
54	July - 23	Dec - 21	21,846.52	16,405.42	0.00	0.00	16,405.42	75.09%	New	X5 Series	Commercial	
55	July - 23	Dec - 21	8,096.74	6,755.34	0.00	0.00	6,755.34	83.43%	New	X1 Series	Commercial	
56	July - 23	Dec - 21	30,724.35	27,557.15	0.00	0.00	27,557.15	89.69%	New	X5 Series	Commercial	
57	July - 23	Jan - 22	14,418.38	13,582.28	0.00	0.00	13,582.28	94.20%	New	1 Series	Commercial	
58	July - 23	Mar - 22	14,424.89	13,192.82	0.00	0.00	13,192.82	91.46%	New	1 Series	Commercial	
59	July - 23	May - 22	25,456.36	17,742.09	0.00	0.00	17,742.09	69.70%	New	7 Series	Commercial	
60	July - 23	May - 22	6,159.95	4,720.11	0.00	0.00	4,720.11	76.63%	Used	X1 Series	Private Individual	
61	July - 23	June - 22	16,254.76	15,233.10	0.00	0.00	15,233.10	93.71%	New	X3 Series	Commercial	
62	July - 23	June - 22	4,800.72	3,859.74	0.00	0.00	3,859.74	80.40%	New	2 Series	Commercial	
63	July - 23	June - 22	11,734.35	10,680.80	0.00	0.00	10,680.80	91.02%	New	X1 Series	Private Individual	
64	July - 23	July - 22	13,538.99	12,040.13	0.00	0.00	12,040.13	88.93%	New	X2 Series	Commercial	
65	July - 23	July - 22	16,066.60	13,943.51	0.00	0.00	13,943.51	86.79%	New	MINI Hatch	Commercial	
66	July - 23	Aug - 22	10,936.60	10,602.32	0.00	0.00	10,602.32	96.94%	New	MINI Clubman	Commercial	
67	July - 23	Sept - 22	11,850.52	11,829.77	0.00	0.00	11,829.77	99.82%	New	MINI Hatch	Commercial	
68	July - 23	Jan - 23	7,707.45	7,069.89	0.00	0.00	7,069.89	91.73%	New	1 Series	Private Individual	

^{*}Applicable only if leases have defaulted. Does not include defaulted amounts less than 10 EUR.

^{**}This amount mostly includes proceeds from vehicle sale.









Reporting Date: Aug 09, 2023 Payment Date: Aug 21, 2023

Period No.: 10

Interest Period:

Monthly Period: July, 2023 July 20, 2023 to Aug 21, 2023

= 32 days

9b. Defaulted Amount & Recovery Amount - Lease Level Data* (Out of Deal)

	Month / Year of Default	Month / Year of Lease Origination	Discounted Lease Balance (Initial)	Discounted Lease Balance at Default **	Recovery (Current Period)	Recovery Total	Discounted Lease Balance End of Period	Net Loss in %	Vehicle Type (New / Used)	Vehicle Class	Customer Type	Out of Deal (Month / Year)
102	June - 23	May - 19	2,989.17	24.82	0.00	0.00	24.82	0.83%	New	i3 Series	Commercial	June - 23
103	June - 23	July - 19	4,998.22	573.42	0.00	0.00	573.42	11.47%	New	X3 Series	Commercial	June - 23
104	June - 23	Apr - 20	881.69	93.44	0.00	0.00	93.44	10.60%	New	1 Series	Private Individual	June - 23
105	June - 23	Apr - 20	1,456.50	812.51	0.00	0.00	812.51	55.79%	New	1 Series	Commercial	June - 23
106	June - 23	May - 20	3,687.29	1,495.96	0.00	0.00	1,495.96	40.57%	New	X3 Series	Commercial	June - 23
107	June - 23	May - 20	5,375.45	102.53	0.00	0.00	102.53	1.91%	New	3 Series	Commercial	June - 23
108	June - 23	May - 20	2,163.76	99.92	0.00	0.00	99.92	4.62%	New	5 Series	Commercial	June - 23
109	June - 23	May - 20	3,928.87	110.84	0.00	0.00	110.84	2.82%	New	X2 Series	Commercial	June - 23
110	June - 23	July - 20	6,898.95	98.66	0.00	0.00	98.66	1.43%	New	X5 Series	Commercial	June - 23
111	July - 23	June - 19	3,539.51	59.12	0.00	0.00	59.12	1.67%	New	i3 Series	Commercial	July - 23
112	July - 23	June - 19	2,142.76	103.94	0.00	0.00	103.94	4.85%	New	2 Series	Private Individual	July - 23
113	July - 23	May - 20	11,456.12	76.80	0.00	0.00	76.80	0.67%	New	X5 Series	Commercial	July - 23
114	July - 23	May - 20	1,448.89	156.79	0.00	0.00	156.79	10.82%	New	MINI Hatch	Private Individual	July - 23
115	July - 23	June - 20	1,529.91	25.53	0.00	0.00	25.53	1.67%	New	MINI Hatch	Private Individual	July - 23
116	July - 23	June - 20	919.02	26.52	0.00	0.00	26.52	2.89%	New	3 Series	Commercial	July - 23
117	July - 23	July - 20	2,715.70	325.05	0.00	0.00	325.05	11.97%	New	3 Series	Commercial	July - 23
118	July - 23	July - 20	1,566.46	288.59	0.00	0.00	288.59	18.42%	New	4 Series	Private Individual	July - 23

^{*}Applicable only if leases have defaulted. Does not include defaulted amounts less than 10 EUR.

^{**}This amount mostly includes proceeds from vehicle sale.









Monthly Investor Report

Reporting Date: Aug 09, 2023 Aug 21, 2023

Payment Date:

Period No.: 10 Monthly Period:

July, 2023 July 20, 2023 to Aug 21, 2023 Interest Period:

= 32 days

10. Outstanding Notes Balance

1. Note Balance	All Notes	Class A		Class B	
Initial Note Information					
ISIN code		XS2537249	786	XS2537250792	
Currency		EUR		EUR	
Legal final maturity		Oct 2030)	Oct 2030	
Rating (Fitch Moody's S&P DBRS)		AAA I N/A I AA/	A I N/A	N/A N/A N/A N/A	
Initial notes aggregate principal outstanding balance	844,200,000.00	780,000,00		64,200,000.00	
Nominal amount per note (in EUR)		100,000.0	00	100,000.00	
Initial number of notes per class (in EUR)		7,800		642	
Current Note Information					
Notes aggregate principal outstanding balance - BoP (in EUR)	844,200,000.00	780,000,00	0.00	64,200,000.00	
Available distribution amount (in EUR)	55,479,805.65				
Additional purchase price	43,091,358.86				
Redemption per class (in EUR)		0.00		0.00	
Redemption per note (in EUR)		0.00		0.00	
Notes aggregate principal outstanding balance - EoP (in EUR)	844,200,000.00	780,000,000.00		64,200,000.00	
Current pool factor		1.00		1.00	
2. Payments to Investor per Note		Class A	1	Class B	
Interest Type		Floating Ra	ate	Fixed Rate	
Reference Rate		1M_EURIB	NONE		
Actual Interest Rate		3.465%		NONE	
Spread		0.500%		0.00%	
Coupon		3.965%		3.50%	
Day count fraction		Actual/360		Actual/360	
Interest days		32 days		32 days	
Principal outstanding per note in EUR - BoP		100,000.00		100,000.00	
Principal repayment per note in EUR		0.00		0.00	
Principal outstanding per note in EUR - EoP		100,000.00		100,000.00	
Interest payment per Note in EUR		352.44		311.11	
3.Credit Enhancement	Initial Period	Initial CE	Current Period	Current CE	
Class A	780,000,000.00	8.50%	780,000,000.00	8.50%	
Class B	64,200,000.00	0.90%	64,200,000.00	0.90%	
Cash Reserve (+ Overcollateralisation)	7,598,000.00	-	7,598,000.00	-	

BMW Bank GmbH complies with the retention requirement of a material net economic interest in accordance with article 6 of the Securitisation Regulation. A minimum of 5.0% of the net economic interest will be retained on an ongoing basis in form of retention of the Class B Notes and Subordinated Loan.









Reporting Date: Aug 09, 2023 Payment Date: Aug 21, 2023

Period No.: 10

Monthly Period: July, 2023

Interest Period: July 20, 2023 to Aug 21, 2023

= 32 days

10. Outstanding Notes Balance (Cont')

Clean-up Call Option

If the current aggregate discounted outstanding lease balance is less than 10.00% of the initial aggregate discounted outstanding lease balance on the issue date or if all outstanding Class A notes are repaid in full, the seller will have the option under the lease receivables purchase agreement to demand from the issuer the resale of all outstanding purchased lease receivables.

Current aggregate discounted outstanding lease balance at end of period

844,199,910.73

Clean-up option exercisable

No









Reporting Date: Aug 09, 2023 Payment Date: Aug 21, 2023

Period No.: 10

Monthly Period: July, 2023

Interest Period: July 20, 2023 to Aug 21, 2023

= 32 days

11. Initial Aggregate Lease Balance

Initial Portfolio

Group in EUR	Initial Aggregate Lease	Initial Aggregate Lease	Number of	Number of
	Balance in EUR	Balance in %	Contracts	Contracts in %
0,00 - 5.000,00	32,967,542.37	2.15%	9,588	9.35%
5.000,01 - 10.000,00	228,436,321.86	14.92%	29,626	28.88%
10.000,01 - 15.000,00	301,822,579.42	19.72%	24,612	23.99%
15.000,01 - 20.000,00	258,718,779.33	16.90%	14,965	14.59%
20.000,01 - 25.000,00	206,479,359.97	13.49%	9,256	9.02%
25.000,01 - 30.000,00	159,218,187.05	10.40%	5,830	5.68%
30.000,01 - 35.000,00	112,097,138.34	7.32%	3,479	3.39%
35.000,01 - 40.000,00	83,099,729.43	5.43%	2,231	2.17%
40.000,01 - 45.000,00	53,811,580.80	3.52%	1,273	1.24%
45.000,01 - 50.000,00	35,392,002.56	2.31%	750	0.73%
50.000,01 - 55.000,00	20,473,446.00	1.34%	392	0.38%
55.000,01 - 60.000,00	13,686,984.59	0.89%	239	0.23%
> 60.000,00	24,633,477.56	1.61%	353	0.34%
Total	1,530,837,129.28	100.00%	102,594	100.00%

WA: 14,921.31 MIN: 203.10 MAX: 114,724.80









Payment Date: Aug 21, 2023 10

Period No.:

Reporting Date:

Monthly Period: July, 2023 Interest Period: July 20, 2023 to Aug 21, 2023

= 32 days

Aug 09, 2023

11. Initial Aggregate Lease Balance (Cont')

Current Portfolio:

Group in EUR	Initial Aggregate Lease	55 5	Number of	Number of
	Balance in EUR	Balance in %	Contracts	Contracts in %
0,00 - 5.000,00	33,344,045.30	1.83%	9,724	8.54%
5.000,01 - 10.000,00	224,185,992.95	12.29%	28,891	25.38%
10.000,01 - 15.000,00	327,132,699.16	17.94%	26,608	23.38%
15.000,01 - 20.000,00	301,588,174.02	16.54%	17,420	15.30%
20.000,01 - 25.000,00	260,435,815.68	14.28%	11,654	10.24%
25.000,01 - 30.000,00	210,746,611.91	11.55%	7,714	6.78%
30.000,01 - 35.000,00	151,504,833.34	8.31%	4,701	4.13%
35.000,01 - 40.000,00	112,321,811.42	6.16%	3,014	2.65%
40.000,01 - 45.000,00	72,243,369.74	3.96%	1,708	1.50%
45.000,01 - 50.000,00	48,560,512.89	2.66%	1,029	0.90%
50.000,01 - 55.000,00	28,375,748.00	1.56%	543	0.48%
55.000,01 - 60.000,00	18,825,995.89	1.03%	329	0.29%
> 60.000,00	34,601,684.28	1.90%	487	0.43%
Total	1,823,867,294.58	100.00	113,822	100.00%

WA: 16,023.86 MIN: 443.69 MAX: 118,848.48









Reporting Date: Aug 09, 2023 Payment Date: Aug 21, 2023

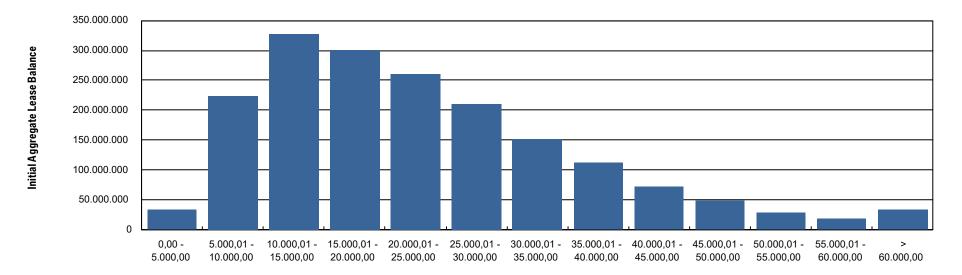
Period No.: 10

Monthly Period: July, 2023 Interest Period: July 20, 2023 to Aug 21, 2023

= 32 days

11.a Initial Aggregate Lease Balance (Graph)

Current Portfolio:



Group in EUR









Reporting Date: Aug 09, 2023
Payment Date: Aug 21, 2023

Period No.: 10

Monthly Period: July, 2023

Interest Period: July 20, 2023 to Aug 21, 2023

= 32 days

12. Aggregate Discounted Lease Balance

Initial Portfolio

Group in EUR	Current Aggregate Discounted Lease Balance in EUR	Current Aggregate Discounted Lease Balance in %	Number of Contracts	Number of Contracts in %
0,00 - 5.000,00	108,283,159.49	12.83%	42,874	41.79%
5.000,01 - 10.000,00	216,986,392.10	25.70%	30,097	29.34%
10.000,01 - 15.000,00	176,598,241.67	20.92%	14,446	14.08%
15.000,01 - 20.000,00	125,061,945.56	14.81%	7,242	7.06%
20.000,01 - 25.000,00	86,101,374.31	10.20%	3,872	3.77%
25.000,01 - 30.000,00	54,259,768.34	6.43%	1,991	1.94%
30.000,01 - 35.000,00	34,063,798.58	4.04%	1,057	1.03%
35.000,01 - 40.000,00	19,139,401.15	2.27%	515	0.50%
40.000,01 - 45.000,00	10,032,716.93	1.19%	238	0.23%
45.000,01 - 50.000,00	6,091,283.84	0.72%	129	0.13%
50.000,01 - 55.000,00	3,651,611.24	0.43%	70	0.07%
55.000,01 - 60.000,00	2,075,119.63	0.25%	36	0.04%
> 60.000,00	1,855,133.18	0.22%	27	0.03%
Total	844,199,946.02	100.00%	102,594	100.00%

WA: 8,228.55 MIN: 14.55 MAX: 84,639.53









Reporting Date: Aug 09, 2023
Payment Date: Aug 21, 2023

Period No.: 10

Monthly Period: July, 2023

Interest Period: July 20, 2023 to Aug 21, 2023

= 32 days

12. Aggregate Discounted Lease Balance (Cont')

Current Portfolio:

Group in EUR	Current Aggregate Discounted Lease Balance in EUR	Current Aggregate Discounted Lease Balance in %	Number of Contracts	Number of Contracts in %
0,00 - 5.000,00	122,177,140.56	14.47%	53,326	46.85%
5.000,01 - 10.000,00	225,640,932.21	26.73%	31,334	27.53%
10.000,01 - 15.000,00	178,278,103.82	21.12%	14,623	12.85%
15.000,01 - 20.000,00	129,260,079.98	15.31%	7,500	6.59%
20.000,01 - 25.000,00	82,263,683.59	9.74%	3,711	3.26%
25.000,01 - 30.000,00	48,104,907.90	5.70%	1,767	1.55%
30.000,01 - 35.000,00	26,109,273.02	3.09%	810	0.71%
35.000,01 - 40.000,00	13,439,114.61	1.59%	362	0.32%
40.000,01 - 45.000,00	7,396,575.74	0.88%	176	0.15%
45.000,01 - 50.000,00	5,087,475.82	0.60%	108	0.09%
50.000,01 - 55.000,00	1,306,193.93	0.15%	25	0.02%
55.000,01 - 60.000,00	1,764,312.19	0.21%	31	0.03%
> 60.000,00	3,372,117.36	0.40%	49	0.04%
Total	844,199,910.73	100.00%	113,822	100.00%

WA: 7,416.84 MIN: 0.00 MAX: 94,921.02









Reporting Date: Aug 09, 2023 Payment Date: Aug 21, 2023

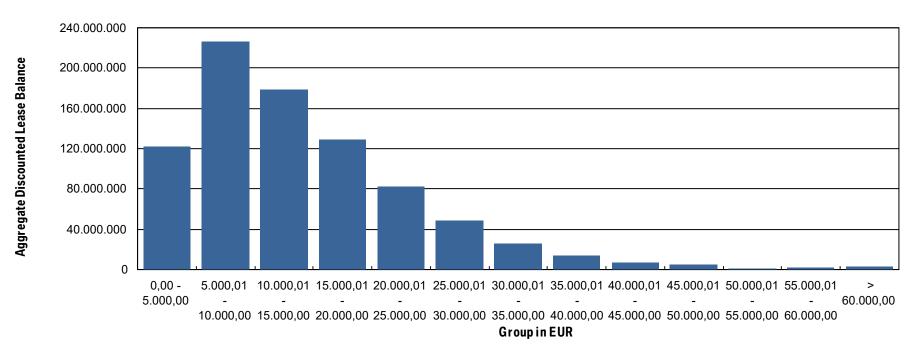
Period No.: 10

Monthly Period: July, 2023

Interest Period: July 20, 2023 to Aug 21, 2023 = 32 days

12. a Aggregate Discounted Lease Balance (Graph)

Current Portfolio:











Reporting Date: Aug 09, 2023 Payment Date: Aug 21, 2023

Period No.: 10

Monthly Period: July, 2023

Interest Period: July 20, 2023 to Aug 21, 2023 = 32 days

13. Lessee Concentration

Current Portfolio:

Lessee	Current Aggregate Discounted Lease Balance in EUR	Current Aggregate Discounted Lease Balance in %	Number of Contracts	Number of Contracts in %
1	522,662.04	0.06%	224	0.19%
2	501,427.42	0.06%	88	0.08%
3	451,689.38	0.05%	87	0.08%
4	384,815.35	0.05%	38	0.03%
5	384,738.64	0.05%	106	0.09%
6	329,499.59	0.04%	39	0.03%
7	280,201.74	0.03%	25	0.02%
8	259,211.82	0.03%	25	0.02%
9	241,816.15	0.03%	16	0.01%
10	237,271.93	0.03%	25	0.02%
11	226,276.44	0.03%	13	0.01%
12	226,219.01	0.03%	25	0.02%
13	225,503.09	0.03%	24	0.02%
14	210,843.01	0.02%	31	0.03%
15	202,970.06	0.02%	53	0.05%
16	196,313.95	0.02%	42	0.04%
17	191,398.13	0.02%	13	0.01%
18	190,306.63	0.02%	13	0.01%
19	187,297.57	0.02%	24	0.02%
20	186,248.14	0.02%	9	0.01%
Total	5,636,710.09	0.67%	920	0.80%

Total Portfolio Balance: 844,199,910.73









Reporting Date: Aug 09, 2023 Payment Date: Aug 21, 2023

Period No.: 10

Monthly Period: July, 2023

Interest Period: July 20, 2023 to Aug 21, 2023 = 32 days

14. Geographical Distribution

Initial Portfolio

Group in Region	Current Aggregate Discounted Lease Balance in EUR	Discounted Lease	Number of Contracts	
Post Code Area 0	39,724,533.83	4.71%	4,538	4.42%
Post Code Area 1	44,627,113.54	5.29%	5,037	4.91%
Post Code Area 2	76,859,647.17	9.10%	8,934	8.71%
Post Code Area 3	81,416,910.10	9.64%	10,174	9.92%
Post Code Area 4	101,819,975.58	12.06%	12,224	11.91%
Post Code Area 5	92,810,527.29	10.99%	11,112	10.83%
Post Code Area 6	103,494,197.82	12.26%	13,350	13.01%
Post Code Area 7	103,197,603.33	12.22%	13,149	12.82%
Post Code Area 8	124,808,070.33	14.78%	14,792	14.42%
Post Code Area 9	75,441,367.03	8.94%	9,284	9.05%
Total	844,199,946.02	100.00%	102,594	100.00%









Reporting Date: Aug 09, 2023 Payment Date: Aug 21, 2023

Period No.: 10

Monthly Period: July, 2023 Interest Period: July 20, 2023 to Aug 21, 2023

= 32 days

14. Geographical Distribution (Cont')

Current Portfolio:

Group in Region	Current Aggregate Discounted Lease Balance in EUR	Discounted Lease	Contracts	Number of Contracts in %
Post Code Area 0	39,852,278.86	4.72%	4,958	4.36%
Post Code Area 1	44,708,206.78	5.30%	5,695	5.00%
Post Code Area 2	76,929,270.20	9.11%	10,006	8.79%
Post Code Area 3	79,861,137.05	9.46%	11,208	9.85%
Post Code Area 4	100,582,559.66	11.91%	13,454	11.82%
Post Code Area 5	94,196,166.71	11.16%	12,421	10.91%
Post Code Area 6	103,227,820.76	12.23%	14,731	12.94%
Post Code Area 7	103,530,745.51	12.26%	14,451	12.70%
Post Code Area 8	124,768,131.39	14.78%	16,453	14.46%
Post Code Area 9	76,453,924.80	9.06%	10,432	9.17%
Post Code Area Others	89,669.01	0.01%	13	0.01%
Total	844,199,910.73	100.00%	113,822	100.00%









Reporting Date: Aug 09, 2023 Payment Date: Aug 21, 2023

Period No.: 10

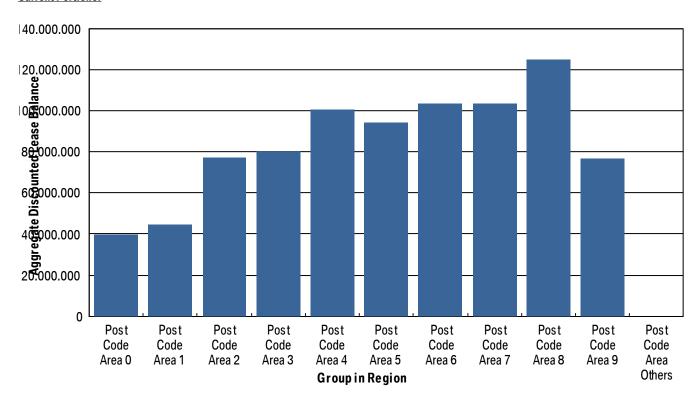
Interest Period:

Monthly Period: July, 2023

July 20, 2023 to Aug 21, 2023 = 32 days

14.a Geographical Distribution (Graph)

Current Portfolio:













Reporting Date: Aug 09, 2023 Payment Date: Aug 21, 2023

Period No.: 10

Monthly Period: July, 2023 Interest Period: July 20, 20

eriod: July 20, 2023 to Aug 21, 2023

= 32 days

15. Object Type

Initial Portfolio

Vehicle Type *	Current Aggregate Discounted Lease Balance in EUR	Discounted Lease	Contracts	
New	830,418,833.34	98.37%	101,275	98.71%
Used	13,781,112.68	1.63%	1,319	1.29%
Total	844,199,946.02	100.00%	102,594	100.00%

^{*}New Car: include, for the avoidance of doubt, demonstration cars.

Customer Type **	Current Aggregate Discounted Lease Balance in EUR	Discounted Lease	Contracts	
Commercial	473,071,886.27	56.04%	44,251	43.13%
Private Individual	371,128,059.75	43.96%	58,343	56.87%
Total	844,199,946.02	100.00%	102,594	100.00%

^{**} Private: include, for the avoidance of doubt, self-employed individuals.









Monthly Period: July, 2023 Interest Period: July 20, 2023 to Aug 21, 2023

10

Aug 09, 2023

Aug 21, 2023

Reporting Date:

Payment Date:

Period No.:

= 32 days

15. Object Type (Cont')

Current Portfolio

Vehicle Type *	Current Aggregate Discounted Lease Balance in EUR	Discounted Lease	Contracts	Number of Contracts in %
New	828,090,209.27	98.09%	111,966	98.37%
Used	16,109,701.46	1.91%	1,856	1.63%
Total	844,199,910.73	100.00%	113,822	100.00%

^{*}New Car: include, for the avoidance of doubt, demonstration cars.

Customer Type **	Current Aggregate Discounted Lease Balance in EUR	Discounted Lease	Contracts	
Commercial Private Individual	491,396,352.70 352,803,558.03		, ,	
Total	844,199,910.73	100.00%	113,822	100.00%

^{**} Private: include, for the avoidance of doubt, self-employed individuals.









Reporting Date:

Payment Date:

Monthly Period:

Period No.:

July, 2023 Interest Period: July 20, 2023 to Aug 21, 2023

10

= 32 days

Aug 09, 2023

Aug 21, 2023

16. Delinquencies

Initial Portfolio

Days Past Due	Current Aggregate Discounted Lease Balance in EUR	Discounted Lease	Contracts	
1 - 30	0.00	0.00%	0	0.00%
31 - 60	0.00	0.00%	0	0.00%
61 - 90	0.00	0.00%	0	0.00%
91 - 120	0.00	0.00%	0	0.00%
> 120	0.00	0.00%	0	0.00%
Total	0.00	0.00%	0	0.00%

Current Portfolio

Days Past Due	Current Aggregate Discounted Lease Balance in EUR	Discounted Lease	Contracts	
1 - 30	1,569,398.46	0.19%	190	0.17%
31 - 60	385,498.39	0.05%	57	0.05%
61 - 90	318,199.32	0.04%	31	0.03%
91 - 120	317,983.14	0.04%	42	0.04%
> 120	547,654.96	0.06%	38	0.03%
Total	3,138,734.27	0.37%	358	0.31%









Reporting Date: Aug 09, 2023 Payment Date: Aug 21, 2023

Period No.: 10

Interest Period:

Monthly Period: July, 2023

July 20, 2023 to Aug 21, 2023 = 32 days

16. a Delinquency Analysis

Monthly Period	Performing in EUR	Delinquencies			
		31-60 Days Past Due in EUR	61-90 Days Past Due in EUR	91-120 Days Past Due in EUR	>120 Days Past Due in EUR
Oct - 22	844,199,974.46	0.00	0.00	0.00	0.00
Nov - 22	843,664,170.24	535,800.01	0.00	0.00	0.00
Dec - 22	843,447,059.55	401,182.88	351,732.57	0.00	0.00
Jan - 23	843,257,057.61	470,547.17	207,410.03	264,949.50	0.00
Feb - 23	842,953,760.57	586,811.30	293,538.02	165,400.25	200,404.56
Mar - 23	842,982,421.17	497,581.93	306,849.35	178,402.84	234,623.11
Apr - 23	842,684,076.96	683,219.56	307,709.81	188,754.00	336,238.88
May - 23	842,510,608.32	578,516.70	478,325.53	296,313.16	336,066.88
June - 23	842,498,650.05	472,276.63	407,622.62	389,627.02	431,803.19
July - 23	842,630,574.92	385,498.39	318,199.32	317,983.14	547,654.96









Monthly Investor Report

Reporting Date: Aug 09, 2023
Payment Date: Aug 21, 2023
Payriad No. 10

Period No.: 10 Monthly Period: July, 2023

Interest Period: July 20, 2023 to Aug 21, 2023

= 32 days

17. Seasoning

Initial Portfolio

Group in Months	Current Aggregate Discounted Lease Balance in EUR	Discounted Lease	Contracts	
<= 6	356,639,631.59	42.25%	27,339	26.65%
> 6 - <= 12	252,470,683.11	29.91%	26,642	25.97%
> 12 - <= 24	170,239,583.65	20.17%	24,248	23.63%
> 24 - <= 36	54,239,653.46	6.42%	19,913	19.41%
> 36 - <= 42	9,418,609.11	1.12%	3,823	3.73%
> 42 - <= 48	1,024,762.22	0.12%	559	0.54%
> 48 - <= 53	143,028.46	0.02%	51	0.05%
>53	23,994.42	0.00%	19	0.02%
Total	844,199,946.02	100.00%	102,594	100.00%

WA: 10.18 MIN: 2.00 MAX: 63.00









Monthly Investor Report

17. Seasoning (Cont')

Current Portfolio

Group in Months **Current Aggregate** Number of **Current Aggregate** Number of **Discounted Lease Discounted Lease** Contracts Contracts in % Balance in EUR Balance in % 4,313 69,743,454.00 8.26% 3.79% <= 6 22,711 32.67% > 6 - <= 12 275,814,648.65 19.95% > 12 - <= 24 432,331,898.31 51.21% 60,373 53.04% > 24 - <= 36 60,616,623.29 7.18% 21,768 19.12% > 36 - <= 42 3,650,161.12 0.43% 2,200 1.93% 1,888,369.80 2,178 > 42 - <= 48 0.22% 1.91% > 48 - <= 53 100,877.97 0.01% 216 0.19% > 53 53,877.59 0.01% 63 0.06% 844,199,910.73 113,822 Total 100.00% 100.00%

WA: 14.51 MIN: 2.00 MAX: 60.00 Reporting Date: Aug 09, 2023 Payment Date: Aug 21, 2023

Period No.: 10

Monthly Period: July, 2023

Interest Period: July 20, 2023 to Aug 21, 2023









Reporting Date: Aug 09, 2023 Payment Date: Aug 21, 2023

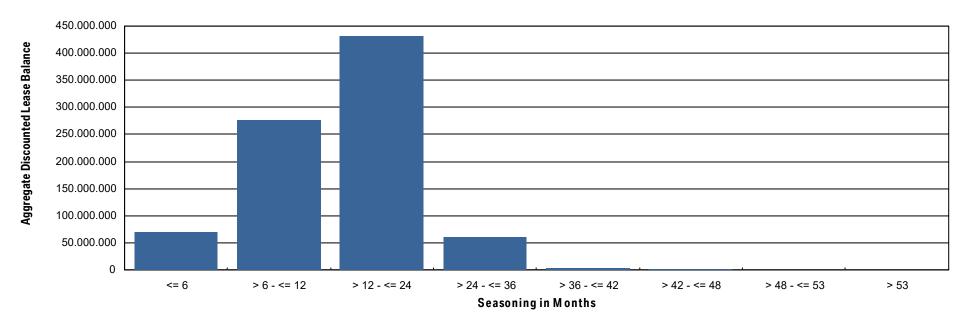
Period No.: 10

Monthly Period: July, 2023 Interest Period: July 20, 2023 to Aug 21, 2023

= 32 days

17.Seasoning (Graph)

Current Portfolio











Monthly Investor Report

Reporting Date: Aug 09, 2023 Payment Date: Aug 21, 2023

Period No.: 10

Monthly Period: July, 2023 Interest Period: July 20, 2023 to Aug 21, 2023

= 32 days

18. Remaining Term

Initial Portfolio

Group in Months	Current Aggregate Discounted Lease Balance in EUR	Discounted Lease	Contracts	
<= 6	18,297,871.46	2.17%	12,842	12.52%
> 6 - <= 12	40,960,626.76	4.85%	12,514	12.20%
> 12 - <= 24	196,985,091.65	23.33%	30,077	29.32%
> 24 - <= 36	447,753,404.88	53.04%	38,465	37.49%
> 36 - <= 42	66,787,582.43	7.91%	4,433	4.32%
> 42 - <= 48	71,823,444.60	8.51%	4,158	4.05%
> 48 - <= 53	461,667.20	0.05%	38	0.04%
> 53	1,130,257.04	0.13%	67	0.07%
Total	844,199,946.02	100.00%	102,594	100.00%

WA: 28.33 MIN: 3.00 MAX: 58.00









Monthly Investor Report

Reporting Date: Aug 09, 2023
Payment Date: Aug 21, 2023
Period No: 10

Period No.: 10 Monthly Period: July, 2023

Interest Period: July 20, 2023 to Aug 21, 2023

= 32 days

18. Remaining Term (Cont')

Current Portfolio

Group in Months	Current Aggregate Discounted Lease Balance in EUR	Discounted Lease	Contracts	
<= 6	15,076,568.52	1.79%	17,783	15.62%
> 6 - <= 12	58,543,892.99	6.93%	17,185	15.10%
> 12 - <= 24	361,613,868.53	42.84%	48,862	42.93%
> 24 - <= 36	313,333,670.81	37.12%	24,380	21.42%
> 36 - <= 42	75,395,475.01	8.93%	4,529	3.98%
> 42 - <= 48	19,073,380.14	2.26%	1,022	0.90%
> 48 - <= 53	844,798.58	0.10%	50	0.04%
> 53	318,256.15	0.04%	11	0.01%
Total	844,199,910.73	100.00%	113,822	100.00%

WA: 24.79
MIN: 0.00
MAX: 58,00









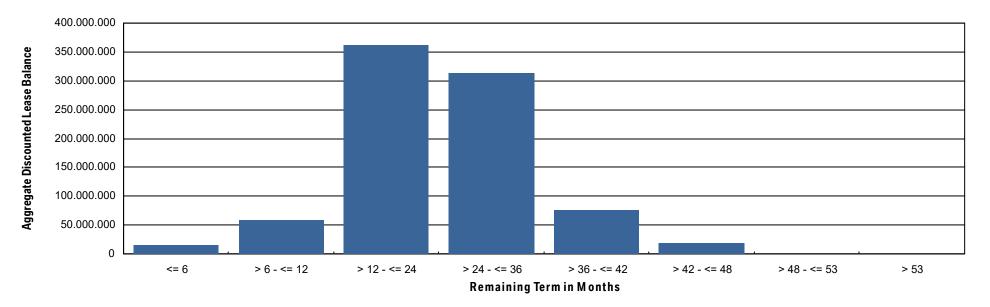
Reporting Date: Aug 09, 2023 Payment Date: Aug 21, 2023

Period No.: 10 Monthly Period: July

Monthly Period: July, 2023 Interest Period: July 20, 2023 to Aug 21, 2023

= 32 days

18.a Remaining Term (Graph)











Monthly Investor Report

19. Original Term

Initial Portfolio

Group in Months	Current Aggregate Discounted Lease Balance in EUR	Discounted Lease	Contracts	Number of Contracts in %
<= 6	11,445.83	0.00%	13	0.01%
> 6 - <= 12	289,461.77	0.03%	143	0.14%
> 12 - <= 24	30,072,820.92	3.56%	7,955	7.75%
> 24 - <= 36	580,585,974.05	68.77%	71,552	69.74%
> 36 - <= 42	43,233,451.17	5.12%	6,726	6.56%
> 42 - <= 48	186,916,375.90	22.14%	15,868	15.47%
> 48 - <= 53	51,966.46	0.01%	12	0.01%
> 53	3,038,449.92	0.36%	325	0.32%
Total	844,199,946.02	100.00%	102,594	100.00%

WA: 38.51 MIN: 5.00 MAX: 66.00 Reporting Date:

Payment Date:

Monthly Period:

Interest Period:

Period No.:

Aug 09, 2023

Aug 21, 2023

July, 2023

= 32 days

July 20, 2023 to Aug 21, 2023

10









Monthly Investor Report

Period No.: 10 Monthly Period: July, 2023 Interest Period: July 20, 2023 to Aug 21, 2023

Aug 09, 2023

Aug 21, 2023

Reporting Date:

Payment Date:

= 32 days

19. Original Term (Cont')

Current Portfolio

Group in Months	Current Aggregate Discounted Lease Balance in EUR	Discounted Lease	Contracts	Number of Contracts in %
<= 6	7,451.09	0.00%	6	0.01%
> 6 - <= 12	211,298.18	0.03%	143	0.13%
>12 - <= 24	19,688,199.18	2.33%	9,159	8.05%
> 24 - <= 36	551,749,050.20	65.36%	77,659	68.23%
> 36 - <= 42	36,170,197.52	4.28%	5,852	5.14%
> 42 - <= 48	232,688,285.02	27.56%	20,393	17.92%
> 48 - <= 53	38,991.65	0.00%	160	0.14%
> 53	3,646,437.89	0.43%	450	0.40%
Total	844,199,910.73	100.00%	113,822	100.00%

WA: 39,29 MIN: 6.00 MAX: 60.00









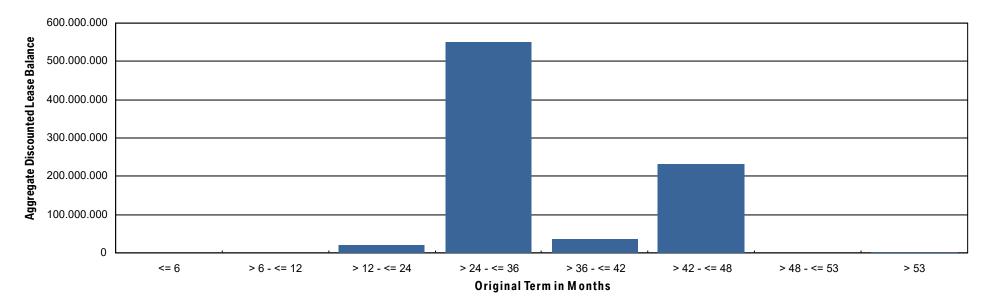
Reporting Date: Aug 09, 2023 Payment Date: Aug 21, 2023

Period No.: 10

Monthly Period: July, 2023 Interest Period: July 20, 2023 to Aug 21, 2023

= 32 days

19.a Original Term (Graph)











Reporting Date: Aug 09, 2023 Payment Date: Aug 21, 2023

Period No.: 10

Monthly Period: July, 2023

Interest Period: July 20, 2023 to Aug 21, 2023

= 32 days

20. Vehicle Class

Initial Portfolio

Group in Vehicle Class	Current Aggregate Discounted Lease Balance in EUR	Current Aggregate Discounted Lease Balance in %	Number of Contracts	Number of Contracts in %
BMW 1 Series	56,256,791.15	6.66%	11,651	11.36%
BMW 2 Series	38,203,328.52	4.53%	6,102	5.95%
BMW 3 Series	83,903,914.14	9.94%	9,207	8.97%
BMW 4 Series	54,080,547.01	6.41%	3,840	3.74%
BMW 5 Series	84,080,656.91	9.96%	7,637	7.44%
BMW 6 Series	3,482,180.28	0.41%	329	0.32%
BMW 7 Series	13,001,244.80	1.54%	873	0.85%
BMW 8 Series	14,260,399.43	1.69%	704	0.69%
BMW Group Others	9,181,406.24	1.09%	738	0.72%
BMW i3 Series	31,665,366.41	3.75%	7,856	7.66%
BMW i8 Series	873,403.39	0.10%	73	0.07%
BMW iX	11,263,958.71	1.33%	376	0.37%
BMW X1 Series	71,789,512.49	8.50%	10,878	10.60%
BMW X2 Series	22,348,446.89	2.65%	3,800	3.70%
BMW X3 Series	98,747,567.71	11.70%	9,439	9.20%
BMW X4 Series	18,450,737.33	2.19%	1,670	1.63%
BMW X5 Series	86,807,078.91	10.28%	4,903	4.78%
BMW X6 Series	18,480,318.17	2.19%	917	0.89%
BMW X7 Series	9,788,893.20	1.16%	486	0.47%
BMW Z4 Series	14,933,150.82	1.77%	1,517	1.48%
MINI Clubman	9,741,029.68	1.15%	1,878	1.83%
MINI Hatch	92,860,013.83	11.00%	17,720	17.27%
Total	844,199,946.02	100.00%	102,594	100.00%









Monthly Investor Report

Period No.: 10 Monthly Period: July, 2023 Interest Period: July 20, 2023 to Aug 21, 2023

Reporting Date:

Payment Date:

= 32 days

Aug 09, 2023

Aug 21, 2023

20. Vehicle Class (Cont')

Group in Vehicle Class	Current Aggregate Discounted Lease Balance in EUR	Current Aggregate Discounted Lease Balance in %	Number of Contracts	Number of Contracts in %
BMW 1 Series	51,657,380.44	6.12%	12,190	10.71%
BMW 2 Series	41,540,901.44	4.92%	6,853	6.02%
BMW 3 Series	83,424,448.21	9.88%	10,065	8.84%
BMW 4 Series	63,645,438.01	7.54%	4,978	4.37%
BMW 5 Series	81,484,629.66	9.65%	7,683	6.75%
BMW 6 Series	2,644,262.44	0.31%	260	0.23%
BMW 7 Series	9,681,334.08	1.15%	754	0.66%
BMW 8 Series	13,011,429.11	1.54%	728	0.64%
BMW Group Others	9,084,188.92	1.08%	893	0.78%
BMW i3 Series	25,514,659.85	3.02%	9,263	8.14%
BMW i8 Series	386,009.49	0.05%	49	0.04%
BMW iX	14,400,607.60	1.71%	577	0.51%
BMW X1 Series	66,365,068.18	7.86%	11,390	10.01%
BMW X2 Series	20,566,128.64	2.44%	3,734	3.28%
BMW X3 Series	98,987,118.47	11.73%	10,566	9.28%
BMW X4 Series	16,792,595.89	1.99%	1,687	1.48%
BMW X5 Series	93,502,318.53	11.08%	5,906	5.19%
BMW X6 Series	17,933,829.42	2.12%	1,042	0.92%
BMW X7 Series	10,277,162.53	1.22%	551	0.48%
BMW Z4 Series	13,640,552.49	1.62%	1,639	1.44%
MINI Clubman	9,037,396.66	1.07%	1,785	1.57%
MINI Hatch	100,622,450.67	11.92%	21,229	18.65%
Total	844,199,910.73	100.00%	113,822	100.00%









Reporting Date: Aug 09, 2023 Payment Date: Aug 21, 2023

Period No.: 10

Monthly Period: July, 2023

Interest Period: July 20, 2023 to Aug 21, 2023 = 32 days

21. Payment Type

Initial Portfolio

Group in Payment Type	Current Aggregate Discounted Lease Balance in EUR	Discounted Lease	Contracts	
Direct Debit	842,005,097.19	99.74%	102,354	99.77%
Self Payment	2,194,848.83	0.26%	240	0.23%
Total	844,199,946.02	100.00%	102,594	100.00%

Group in Payment Type	Current Aggregate Discounted Lease Balance in EUR	Discounted Lease	Contracts	
Direct Debit	840,266,163.94	99.53%	113,334	99.57%
Self Payment	3,933,746.79	0.47%	488	0.43%
Total	844,199,910.73	100.00%	113,822	100.00%









Reporting Date: Aug 09, 2023 Payment Date: Aug 21, 2023

Period No.: 10

Monthly Period: July, 2023

Interest Period: July 20, 2023 to Aug 21, 2023

= 32 days

22. Contracts Per Lessee

Initial Portfolio

Number of Contracts	Current Aggregate Discounted Lease Balance in EUR	Discounted Lease	Contracts	
1	699,502,096.64	82.86%	88,135	85.91%
2 - 4	120,537,579.76	14.28%	11,553	11.26%
5 - 7	10,764,456.81	1.28%	1,153	1.12%
8 - 10	3,285,675.12	0.39%	361	0.35%
>10	10,110,137.69	1.20%	1,392	1.36%
Total	844,199,946.02	100.00%	102,594	100.00%

Number of Contracts	Current Aggregate Discounted Lease Balance in EUR	Discounted Lease	Contracts	
1	679,352,423.89	80.47%	95,420	83.83%
2 - 4	136,213,290.48	16.14%	14,428	12.68%
5 - 7	13,334,689.52	1.58%	1,500	1.32%
8 - 10	4,848,016.71	0.57%	593	0.52%
>10	10,451,490.13	1.24%	1,881	1.65%
Total	844,199,910.73	100.00%	113,822	100.00%









Reporting Date: Aug 09, 2023 Payment Date: Aug 21, 2023

Period No.: 10

Monthly Period: July, 2023 Interest Period: July 20, 2023 to Aug 21, 2023

= 32 days

23. Replenishment Conditions

Replenishment Condition	Current Aggregate Discounted Lease Balance in EUR	Current Aggregate Discounted Lease Balance in %	Limit of Aggregate Discounted Lease Balance	Condition met?
Single Borrower Limit	522,662.04	0.06 %	<= 1,000,000.00	yes









Reporting Date: Aug 09, 2023 Payment Date: Aug 21, 2023

Period No.: 10

Monthly Period: July, 2023

Interest Period: July 20, 2023 to Aug 21, 2023

= 32 days

24. Amortisation

Initial Portfolio

Period	Month / Year	Principal Balance in EUR
0	Sept, 2022	844,199,946.02
1	Oct, 2022	807,698,828.55
2	Nov, 2022	771,015,201.13
3	Dec, 2022	735,189,464.60
4	Jan, 2023	700,563,632.20
5	Feb, 2023	666,740,621.12
6	Mar, 2023	633,721,336.43
7	Apr, 2023	601,447,077.62
8	May, 2023	569,731,012.03
9	June, 2023	538,640,056.59
10	July, 2023	508,369,925.57
11	Aug, 2023	478,713,810.08
12	Sept, 2023	449,579,739.95
13	Oct, 2023	421,008,924.83
14	Nov, 2023	393,004,852.10
15	Dec, 2023	365,846,616.23
16	Jan, 2024	339,275,454.57
17	Feb, 2024	313,140,371.54
18	Mar, 2024	287,503,462.71
19	Apr, 2024	262,471,476.20
20	May, 2024	238,196,639.80
21	June, 2024	215,076,558.91
22	July, 2024	193,199,007.46
23	Aug, 2024	172,330,635.11
24	Sept, 2024	152,401,190.67
25	Oct, 2024	133,629,942.28
26	Nov, 2024	116,126,207.75
27	Dec, 2024	100,137,840.46
28	Jan, 2025	85,422,909.62
29	Feb, 2025	71,900,277.56
30	Mar, 2025	59,743,709.34

Period	Month / Year	Principal Balance in EUR	Reduction in EUR
10	July, 2023	844,199,910.73	
11	Aug, 2023	801,999,563.98	42,200,346.75
12	Sept, 2023	761,057,123.63	40,942,440.35
13	Oct, 2023	720,684,213.38	40,372,910.25
14	Nov, 2023	680,898,980.33	39,785,233.05
15	Dec, 2023	642,021,485.82	38,877,494.51
16	Jan, 2024	603,764,586.36	38,256,899.46
17	Feb, 2024	565,941,974.86	37,822,611.50
18	Mar, 2024	528,619,319.88	37,322,654.98
19	Apr, 2024	491,911,503.55	36,707,816.33
20	May, 2024	455,991,631.40	35,919,872.15
21	June, 2024	421,294,922.29	34,696,709.11
22	July, 2024	387,905,740.43	33,389,181.86
23	Aug, 2024	355,643,154.60	32,262,585.83
24	Sept, 2024	324,466,999.67	31,176,154.93
25	Oct, 2024	294,588,105.23	29,878,894.44
26	Nov, 2024	266,124,158.45	28,463,946.78
27	Dec, 2024	239,347,368.23	26,776,790.22
28	Jan, 2025	213,960,118.49	25,387,249.74
29	Feb, 2025	189,870,805.74	24,089,312.75
30	Mar, 2025	167,261,905.87	22,608,899.87
31	Apr, 2025	146,531,938.86	20,729,967.01
32	May, 2025	127,569,780.48	18,962,158.38
33	June, 2025	110,704,747.87	16,865,032.61
34	July, 2025	95,926,817.05	14,777,930.82
35	Aug, 2025	82,817,200.61	13,109,616.44
36	Sept, 2025	70,981,931.52	11,835,269.09
37	Oct, 2025	60,379,499.10	10,602,432.42
38	Nov, 2025	51,098,913.19	9,280,585.91
39	Dec, 2025	43,308,996.00	7,789,917.19
40	Jan, 2026	36,505,990.29	6,803,005.71









Reporting Date: Aug 09, 2023 Payment Date: Aug 21, 2023

Period No.: 10

Monthly Period: July, 2023

Interest Period: July 20, 2023 to Aug 21, 2023

= 32 days

24. Amortisation

Initial Portfolio

Period	Month / Year	Principal Balance in EUR
31	Apr, 2025	49,307,049.40
32	May, 2025	40,506,736.61
33	June, 2025	33,651,491.51
34	July, 2025	28,739,656.54
35	Aug, 2025	24,789,922.77
36	Sept, 2025	21,027,441.93
37	Oct, 2025	17,505,452.07
38	Nov, 2025	14,240,700.17
39	Dec, 2025	11,301,778.73
40	Jan, 2026	8,668,364.35
41	Feb, 2026	6,307,071.81
42	Mar, 2026	4,231,260.96
43	Apr, 2026	2,561,225.69
44	May, 2026	1,288,209.94
45	June, 2026	529,198.65
46	July, 2026	268,489.84
47	Aug, 2026	233,931.77
48	Sept, 2026	200,735.23
49	Oct, 2026	168,657.99
50	Nov, 2026	137,550.21
51	Dec, 2026	109,490.06
52	Jan, 2027	84,135.08
53	Feb, 2027	60,708.98
54	Mar, 2027	40,055.29
55	Apr, 2027	24,517.18
56	May, 2027	12,753.10
57	June, 2027	3,890.11
58	July 2027	0.00

Period	Month / Year	Principal Balance in EUR	Reduction in EUR
41	Feb, 2026	30,370,084.00	6,135,906.29
42	Mar, 2026	24,918,330.13	5,451,753.87
43	Apr, 2026	20,249,154.04	4,669,176.09
44	May, 2026	16,188,003.23	4,061,150.81
45	June, 2026	12,774,988.07	3,413,015.16
46	July, 2026	9,926,478.79	2,848,509.28
47	Aug, 2026	7,518,157.54	2,408,321.25
48	Sept, 2026	5,480,417.82	2,037,739.72
49	Oct, 2026	3,806,359.66	1,674,058.16
50	Nov, 2026	2,517,179.94	1,289,179.72
51	Dec, 2026	1,672,108.27	845,071.67
52	Jan, 2027	1,091,626.88	580,481.39
53	Feb, 2027	652,781.22	438,845.66
54	Mar, 2027	360,314.97	292,466.25
55	Apr, 2027	222,487.66	137,827.31
56	May, 2027	150,928.95	71,558.71
57	June, 2027	115,227.26	35,701.69
58	July, 2027	85,396.70	29,830.56
59	Aug, 2027	62,239.81	23,156.89
60	Sept, 2027	44,480.78	17,759.03
61	Oct, 2027	32,056.31	12,424.47
62	Nov, 2027	21,756.82	10,299.49
63	Dec, 2027	14,455.64	7,301.18
64	Jan, 2028	8,982.47	5,473.17
65	Feb, 2028	5,042.71	3,939.76
66	Mar, 2028	2,156.33	2,886.38
67	Apr, 2028	823.47	1,332.86
68	May, 2028	0.00	823.47









Monthly Investor Report

25. Priority of Payments

All amounts in EUR

Available Distribution Amount	+	55,479,805.65
Taxes	-	0.00
Trustee Payment	-	0.00
Senior Expenses	-	27,623.66
Swap Net Payment	-	0.00
Class A Interest	-	2,749,032.00
Class B Interest	-	199,732.62
Cash Reserve	-	7,598,000.00
Replenishment Amount	-	43,091,358.86
Principal Class A	-	0.00
Principal Class B	-	0.00
Swap Termination Event	-	0.00
Subordinated Loan Interest	-	36,909.40
Subordinated Loan Principal	-	0.00
Seller	-	1,777,149.11

Reporting Date: Aug 09, 2023 Payment Date: Aug 21, 2023

Period No.: 10

Monthly Period: July, 2023 Interest Period: July 20, 2023 to Aug 21, 2023

= 32 days









Reporting Date: Aug 09, 2023 Payment Date: Aug 21, 2023

Period No.: 10

Monthly Period: July, 2023 Interest Period: July 20, 2023 to Aug 21, 2023

= 32 days

26. Transaction Costs

Transaction Costs (in EUR)	Class A	Class B	Subordinated Loan	Total
Senior Expenses				27,623.66
Interest accrued for the Period	2,749,032.00	199,732.62	36,909.40	2,985,674.02
Interest payments for the Period	2,749,032.00	199,732.62	36,909.40	2,985,674.02
Cumulative Interest Payments	19,143,306.00	1,903,703.34	283,033.11	21,330,042.45
Unpaid Interest for the Period	0.00	0.00	0.00	0.00
Cumulative Unpaid Interest	0.00	0.00	0.00	0.00









Reporting Date: Aug 09, 2023 Payment Date: Aug 21, 2023

Period No.: 10 Monthly Period: July

Monthly Period: July, 2023 Interest Period: July 20, 2023 to Aug 21, 2023

= 32 days

27. Ratings

	Fitch	S&P	Moodys	DBRS
Notes - current ratings				
Class A	AAA	AAA	N/A	N/A
Class B	N/A	N/A	N/A	N/A

			Fitch	S&P	Moodys	DBRS	Trigger Breached
Transaction Parties	s - current ratings						
	BMW AG	Long Term	N/A	Α	A2	A high	
		Short Term	N/A	A-1	P-1	N/A	
Issuer Account Bank	The Bank of New York Mellon	Long Term	AA	AA-	N/A	N/A	no
		Short Term	F1+	A-1+	N/A	N/A	no
Swap Counterparty	DZ BANK AG	Long Term	AA-	A+	N/A	N/A	no
		Short Term	F1+	A-1	N/A	N/A	no

			Fitch	S&P	Moodys	DBRS
Transaction Parties	- required ratings					
Issuer Account Bank	The Bank of New York Mellon	Long Term	A	Α	N/A	N/A
		Short Term	F1	A-1	N/A	N/A
Swap Counterparty	DZ BANK AG	Long Term	A-	A-	N/A	N/A
		Short Term	F1	A-1	N/A	N/A









Monthly Investor Report

Reporting Date: Aug 09, 2023 Payment Date: Aug 21, 2023

Period No.: 10

July, 2023 Monthly Period:

Interest Period: July 20, 2023 to Aug 21, 2023

= 32 days

28. Swap Information

Swap Counterparty	
Swap Counterparty	DZ Bank
Swap Termination Event	No

Swap data	
Swap type	Fixed floating interest rate swap
Notional amount in EUR	780,000,000.00
Fix leg	
Fixed rate	2.445%
Payment in EUR (Bavarian Sky S.A., Compartment German Auto Leases 7 to DZ Bank)	1,589,250.00
Floating leg	
Floating rate (Euribor)	3.465%
Payment in EUR (DZ Bank to Bavarian Sky S.A., Compartment German Auto Leases 7)	2,402,400.00
Net swap payment (in EUR)	813,150.00
- = from Bavarian Sky S.A., Compartment German Auto Leases 7 to DZ Bank + = from DZ Bank to Bavarian Sky S.A., Compartment German Auto Leases 7)	