



#### <u>Index</u>

- 1. Contact Information
- 2. Reporting Contact Details
- 3. Counterparty History
- 4. Overview Dates
- 5. Deal Level Tests & Triggers
- 6. Portfolio Information
- 7. Replenishment Fund / Reserves
- 8. Performance Data
- 9. Defaulted Amount & Recovery Amount
- 9.a Defaulted Amount & Recovery Amount Lease Level Data
- 9.b Defaulted Amount & Recovery Amount Lease Level Data (Out of Deal)
- 10. Outstanding Notes Balance
- 11. Initial Aggregate Lease Balance
- 11.a Initial Aggregate Lease Balance (Graph)
- 12. Aggregate Lease Balance
- 12.a Aggregate Lease Balance (Graph)
- 13. Borrower Concentration
- 14. Geographical Distribution
- 14.a Geographical Distribution (Graph)
- 15. Object Type
- 16. Delinquencies
- 16.a. Delinquency Analysis
- 17. Seasoning
- 17.a Seasoning (Graph)
- 18. Remaining Term
- 18.a Remaining Term (Graph)
- 19. Original Term
- 19.a Original Term (Graph)
- 20. Vehicle Class
- 21. Payment Type
- 22. Contracts per Customer
- 23. Replenishment Conditions
- 24. Amortisation
- 25. Priority of Payments
- 26. Transaction Costs
- 27. Ratings
- 28. Swap Information



**1. Contact Information** 



Bavarian Sky S.A., Compartment German Auto Leases 7 Monthly Investor Report

lssuer:	Bavarian Sky S.A.
	Acting in respect of its Compartment German Auto Leases 7
	287-289 route d'Arlon
	L-1150 Luxembourg
	Grand Duchy of Luxembourg
	Attn.: The Directors
	LU-BavarianSky@intertrustgroup.com
	+352 26 56 31 71
Corporate Administrator:	Intertrust (Luxembourg) S.à r.I.
	6, Rue Eugène Ruppert
	L-2453 Luxembourg
	Luxembourg
	Attn.: BUO - Capital Markets
	LU-BavarianSky@intertrustgroup.com
	+352 26 44 91
Originator/Servicer:	BMW Bank GmbH
	Lilienthalallee 26
	80939 Munich
	Germany
	Attn.: ABS Servicing Team
	abs.bmwgroup@bmw.de
Calculation Agent:	The Bank of New York Mellon
	160 Queen Victoria Street
	EC4V 4AL London
	United Kingdom
	Attn.: BNYM Structured Finance Team 8
	BNYM.Structured.Finance.Team.8@bnymellon.com



**1. Contact Information** 



Bavarian Sky S.A., Compartment German Auto Leases 7 Monthly Investor Report Reporting Date:May 10, 2023Payment Date:May 22, 2023Period No.:7Monthly Period:Apr, 2023Interest Period:Apr 20, 2023 to May 22, 2023= 32 days

Paying Agent:	<b>The Bank of New York Mellon</b> 160 Queen Victoria Street EC4V 4AL London United Kingdom Attn.: BNYM Structured Finance Team 8 BNYM.Structured.Finance.Team.8@bnymellon.com
Issuer Account Bank:	<b>The Bank of New York Mellon</b> Friedrich-Ebert-Anlage 49, Messeturm 60327 Frankfurt am Main Germany Attn.: BNYM Structured Finance Team 8 BNYM.Structured.Finance.Team.8@bnymellon.com
<u>Trustee:</u>	BNY MELLON CORPORATE TRUSTEE SERVICES LIMITED 160 Queen Victoria Street EC4V 4AL London United Kingdom Attn.: BNYM Structured Finance Team 8 BNYM.Structured.Finance.Team.8@bnymellon.com

Data Trustee:

**The Bank of New York Mellon** Friedrich-Ebert-Anlage 49, Messeturm 60327 Frankfurt am Main

Germany Attn.: BNYM Structured Finance Team 8 BNYM.Structured.Finance.Team.8@bnymellon.com





Reporting Date:May 10, 2023Payment Date:May 22, 2023Period No.:7Monthly Period:Apr, 2023Interest Period:Apr 20, 2023 to May 22, 2023= 32 days

### **1. Contact Information**

Swap Counterparty:

#### DZ BANK AG

Deutsche Zentral-Genossenschaftsbank 60265 Frankfurt am Main Germany confirmations.otcderivatives@dzbank.de





## **2. Reporting Contact Details**

**Contact for Investor Reporting:** 

BMW Bank GmbH Lilienthalallee 26 80939 Munich Germany Attn.: BMW Bank - ABS Servicing Team abs.bmwgroup@bmw.de +49-89-382-42480/-53070



Reporting Date:May 10, 2023Payment Date:May 22, 2023Period No.:7Monthly Period:Apr, 2023Interest Period:Apr 20, 2023 to May 22, 2023= 32 days

# 3. Counterparty History

Replacement Party to be added if applicable



## 4. Overview Dates

Initial Cut-Off Date: Issue Date:	Sept 30, 2022 Oct 20, 2022	Revolving Period End Date (including): Legal Maturity Date:	Oct 20, 2023 Oct 21, 2030
Reporting Date:	May 10, 2023		
Investor Reporting Date:	May 17, 2023		
Interest Determination Date:	Apr 18, 2023		
Reporting Frequency:	monthly		
Monthly Period No.:	7	(since Issue Date)	
Payment Date:	May 22, 2023		
Next Payment Date:	June 20, 2023		
Monthly Period:	Apr 01, 2023	until Apr 30, 2023	



# 5. Deal Level Tests & Triggers

"Early Am	ortization Event" means the occurrence of any of the following events during the Revolving Period:	Trigger Value	Actual Value	Trigger Breached
(i)	as at any Cut-Off Date, the Cumulative Gross Loss Ratio exceeds 2.75% for any Payment Date;	2.75%	0.03%	no
(ii)	as at any Payment Date, the 3 Month Rolling Average Delinquency Percentage exceeds 1.5%;	1.50%	0.16%	no
(iii) (iv)	if after application of the Available Distribution Amount in accordance with the Pre-Enforcement Priority of Payments, the Excess Collection Amount paid to the Replenishment Ledger under item eighth of the Pre-Enforcement Priority of Payments on any Payment Date (when aggregated with any Additional Purchase Price paid on such Payment Date) would be lower than the Replenishment Available Amount; on two consecutive Cut-Off Dates, the amount standing to the credit of the Replenishment Ledger exceeds 10% of the Initial Aggregate Discounted Outstanding Lease Balance;	yes 10.00%	no 0.00%	no
(v)	the occurrence of an Issuer Event of Default; or	yes	no	no
(vi)	the occurrence of a Servicer Termination Event.	yes	no	no



## 6. Portfolio Information

Reporting Date:May 10, 2023Payment Date:May 22, 2023Period No.:7Monthly Period:Apr, 2023Interest Period:Apr 20, 2023 to May 22, 2023= 32 days

	current period	prior period
Outstanding receivables (in EUR)	Aggregate Discounted Lease Balance	Aggregate Discounted Lease Balance
Beginning of period	844,199,878.40	844,199,914.70
Scheduled Principal payments	39,169,447.30	38,676,721.10
Repurchases* principal	2,224,876.68	3,203,692.41
Repurchases* number of contracts	1,100	1,544
Total principal collections	41,394,323.98	41,880,413.51
Total interest collections	4,204,411.47	4,196,582.84
Unpaid Interest	4,093.03	6,905.92
Defaulted Amounts	59,239.39	97,777.00
Recoveries	1,576.14	0.00
Additional Lease Receivables amount	41,449,591.15	41,971,248.29
End of Period	844,199,999.21	844,199,878.40
Current repurchase rate (annualised)	3.12%	4.46%

Repurchases include all contracts repurchased due to early terminations or financial changes



# 7. Replenishment Fund / Reserves

Replenishment Fund		in EUR
Outstanding replenishment fund beginning of period		121.60
Interest on replenishment fund - previous period		0.00
Additional Lease Receivables		41,449,591.15
Outstanding replenishment fund end of period		0.79
Cash Reserve	in %	in EUR
Cash Reserve Outstanding cash reserve beginning of period	in %	in EUR 7,598,000.00
	in %	
Outstanding cash reserve beginning of period	in %	7,598,000.00



# Reporting Date:May 10, 2023Payment Date:May 22, 2023Period No.:7Monthly Period:Apr, 2023Interest Period:Apr 20, 2023 to May 22, 2023= 32 days

## 7. Replenishment Fund / Reserves (Cont')

Additional Reserves Triggers*										
Reserves	Current ratio	Trigger		Required Rating BMW AG						
				Fitch	S&P	Moody's	DBRS			
Commingling Reserve	N/A	N/A	Long Term	BBB	BBB	N/A	N/A	no		
			Short Term	F2	N/A	N/A	N/A			
Tax Reserve	N/A	N/A	Long Term	N/A	BBB	N/A	N/A	no		

Additional Reserves	in EUR
Outstanding Commingling Reserve end of period	0.00
Outstanding Tax Reserve end of period	0.00

\* Breach of this trigger in conjunction with any other event as set out in the Servicing Agreement and/or the Lease Receivables Purchase Agreement will oblige BMW Bank GmbH to post additional cash collateral. The Reserves will be adjusted on a monthly basis and shall be deposited in the Issuer Account and exclusively reserved to cover risks.



# 8. Performance Data

# Aggregate outstanding notes balance

Beginning of period in EUR End of period in EUR	844,200,000.00 844,200,000.00	
Ratios	in EUR	in %
31- 60 days past due		
31- 60 days past due period before previous period	586,811.30	0.07
31- 60 days past due previous period	497,581.93	0.06
31- 60 days past due current period	683,219.56	0.08
61- 90 days past due		
61-90 days past due period before previous period	293,538.02	0.03
61-90 days past due previous period	306,849.35	0.04
61-90 days past due current period	307,709.81	0.04

Performance data		
Number of contracts being 31 - 60 days delinquent	62	
Number of contracts being 61 - 90 days delinquent	27	
Balance in EUR of contracts being 31 - 60 days delinquent	683,219.56	
Balance in EUR of contracts being 61 - 90 days delinquent	307,709.81	
Defaulted amounts in EUR	59,239.39	
Cumulative defaulted amounts in EUR	221,839.44	
Recoveries in EUR	1,576.14	
Cumulative recoveries in EUR	1,576.14	



## 9. Defaulted Amount & Recovery Amount

Reporting Date:May 10, 2023Payment Date:May 22, 2023Period No.:7Monthly Period:Apr, 2023Interest Period:Apr 20, 2023 to May 22, 2023= 32 days

Collection Period		Number of Defaulted Agreements in Collection Period	Defaulted Amount in Collection Period	Aggregate Defaulted Amount Since Initial Cut-Off Date	Number of Tolerance Write-Off's*	Tolerance Write-Off Amount*	Aggregate Tolerance Write-Off Amount Since Initial Cut-Off Date *	Purchased Amount of New Receiveables	Aggregate Amount of Purchased Receivables	Cum. Default Ratio (in % of Aggr. Amount of Purch. Rec.)	Recovery	Recovery Total	Recovery Total (in % of Aggr. Defaulted Amount)
Sept - 22	1	0	n/a	n/a	n/a	n/a	n/a	844,199,946.02	844,199,946.02	n/a	n/a	n/a	n/a
Oct - 22	2	0	0.00	0.00	0	0.00	0.00	38,904,759.93	883,104,705.95	0.00%	0.00	0.00	0.00%
Nov - 22	3	0	0.00	0.00	0	0.00	0.00	40,498,482.59	923,603,188.54	0.00%	0.00	0.00	0.00%
Dec - 22	4	44	37.32	37.32	44	37.32	37.32	41,108,803.28	964,711,991.82	0.00%	0.00	0.00	0.00%
Jan - 23	5	55	4,994.25	5,031.57	33	57.80	95.12	41,238,155.17	1,005,950,146.99	0.00%	0.00	0.00	0.00%
Feb - 23	6	43	59,791.48	64,823.05	21	32.84	127.96	41,349,977.44	1,047,300,124.43	0.01%	0.00	0.00	0.00%
Mar - 23	7	51	97,777.00	162,600.05	32	38.11	166.07	41,971,248.29	1,089,271,372.72	0.01%	0.00	0.00	0.00%
Apr - 23	8	65	59,239.39	221,839.44	21	20.53	186.60	41,449,591.15	1,130,720,963.87	0.02%	1,576.14	1,576.14	0.71%

\* tolerance write-off amount <=10 EUR



Reporting Date:May 10, 2023Payment Date:May 22, 2023Period No.:7Monthly Period:Apr, 2023Interest Period:Apr 20, 2023 to May 22, 2023= 32 days

## 9a. Defaulted Amount & Recovery Amount - Lease Level Data\*

	Month / Year of Default	Month / Year of Lease Origination	Discounted Lease Balance (Initial)	Discounted Lease Balance at Default **	Recovery (Current Period)	Recovery Total	Discounted Lease Balance End of Period	Net Loss in %	Vehicle Type (New / Used)	Vehicle Class	Customer Type	Out of Deal (Month / Year)
2	Feb - 23	Oct - 19	4,287.05	2,952.26	303.05	303.05	2,649.21	61.80%	New	4 Series	Commercial	
3	Feb - 23	May - 20	3,513.72	3,077.81	0.00	0.00	3,077.81	87.59%	New	5 Series	Commercial	
4	Feb - 23	Dec - 20	2,921.18	1,925.75	0.00	0.00	1,925.75	65.92%	New	1 Series	Private Individual	
5	Feb - 23	July - 21	3,940.97	3,107.89	0.00	0.00	3,107.89	78.86%	New	1 Series	Commercial	
6	Feb - 23	Aug - 21	11,764.99	10,843.94	0.00	0.00	10,843.94	92.17%	New	3 Series	Commercial	
7	Feb - 23	Apr - 22	34,192.01	36,031.73	1,273.09	1,273.09	34,758.64	101.66%	New	X6 Series	Commercial	
8	Mar - 23	July - 20	1,990.11	1,188.77	0.00	0.00	1,188.77	59.73%	New	X2 Series	Private Individual	
9	Mar - 23	Nov - 20	3,712.89	2,919.31	0.00	0.00	2,919.31	78.63%	New	MINI Hatch	Commercial	
10	Mar - 23	July - 21	5,617.82	5,456.93	0.00	0.00	5,456.93	97.14%	New	MINI Hatch	Commercial	
11	Mar - 23	Oct - 21	25,692.89	25,337.94	0.00	0.00	25,337.94	98.62%	New	X5 Series	Commercial	
12	Mar - 23	Dec - 21	31,644.38	31,049.55	0.00	0.00	31,049.55	98.12%	New	X6 Series	Commercial	
13	Mar - 23	May - 22	5,455.97	4,476.12	0.00	0.00	4,476.12	82.04%	New	3 Series	Commercial	
14	Mar - 23	June - 22	24,579.63	25,031.99	0.00	0.00	25,031.99	101.84%	New	X5 Series	Commercial	
15	Apr - 23	July - 20	2,902.01	2,968.31	0.00	0.00	2,968.31	102.28%	New	1 Series	Commercial	
16	Apr - 23	July - 20	1,468.49	1,337.29	0.00	0.00	1,337.29	91.07%	New	MINI Hatch	Commercial	
17	Apr - 23	Aug - 20	4,993.20	3,589.28	0.00	0.00	3,589.28	71.88%	New	3 Series	Commercial	
18	Apr - 23	Dec - 21	30,918.38	29,973.83	0.00	0.00	29,973.83	96.95%	New	X5 Series	Commercial	
19	Apr - 23	Dec - 21	6,888.63	6,790.68	0.00	0.00	6,790.68	98.58%	New	MINI Clubman	Commercial	
20	Apr - 23	Jan - 22	11,308.53	10,696.19	0.00	0.00	10,696.19	94.59%	New	MINI Hatch	Commercial	

\*Applicable only if leases have defaulted. Does not include defaulted amounts less than 10 EUR.

\*\*This amount mostly includes proceeds from vehicle sale.



Reporting Date:May 10, 2023Payment Date:May 22, 2023Period No.:7Monthly Period:Apr, 2023Interest Period:Apr 20, 2023 to May 22, 2023= 32 days

## 9b. Defaulted Amount & Recovery Amount - Lease Level Data\* (Out of Deal)

	Month / Year of Default	Month / Year of Lease Origination	Discounted Lease Balance (Initial)	Discounted Lease Balance at Default **	Recovery (Current Period)	Recovery Total	Discounted Lease Balance End of Period	Net Loss in %	Vehicle Type (New / Used)	Vehicle Class	Customer Type	Out of Deal (Month / Year)
38	Mar - 23	Aug - 19	1,510.47	760.90	0.00	0.00	760.90	50.38%	New	X3 Series	Private Individual	Mar - 23
39	Mar - 23	Jan - 20	3,894.58	559.94	0.00	0.00	559.94	14.38%	New	X5 Series	Private Individual	Mar - 23
40	Mar - 23	Jan - 20	1,213.79	22.63	0.00	0.00	22.63	1.86%	New	1 Series	Commercial	Mar - 23
41	Mar - 23	Jan - 20	833.06	10.32	0.00	0.00	10.32	1.24%	New	MINI Hatch	Commercial	Mar - 23
42	Mar - 23	Jan - 20	1,587.45	36.98	0.00	0.00	36.98	2.33%	New	1 Series	Commercial	Mar - 23
43	Mar - 23	Feb - 20	1,760.09	322.20	0.00	0.00	322.20	18.31%	New	1 Series	Commercial	Mar - 23
44	Mar - 23	Feb - 20	1,496.49	369.24	0.00	0.00	369.24	24.67%	New	X1 Series	Private Individual	Mar - 23
45	Mar - 23	Feb - 20	2,713.16	68.80	0.00	0.00	68.80	2.54%	New	X1 Series	Commercial	Mar - 23
46	Mar - 23	Feb - 20	1,598.71	13.66	0.00	0.00	13.66	0.85%	New	2 Series	Commercial	Mar - 23
47	Mar - 23	Feb - 20	1,187.21	29.18	0.00	0.00	29.18	2.46%	New	4 Series	Private Individual	Mar - 23
48	Mar - 23	Feb - 20	467.04	39.55	0.00	0.00	39.55	8.47%	New	MINI Hatch	Private Individual	Mar - 23
49	Mar - 23	Aug - 20	4,799.06	44.88	0.00	0.00	44.88	0.94%	New	X4 Series	Commercial	Mar - 23
50	Apr - 23	Mar - 19	1,717.90	23.25	0.00	0.00	23.25	1.35%	New	X1 Series	Commercial	Apr - 23
51	Apr - 23	Mar - 19	1,969.12	26.65	0.00	0.00	26.65	1.35%	New	X2 Series	Private Individual	Apr - 23
52	Apr - 23	Mar - 19	4,023.60	54.46	0.00	0.00	54.46	1.35%	New	5 Series	Commercial	Apr - 23
53	Apr - 23	Mar - 19	2,028.52	27.45	0.00	0.00	27.45	1.35%	New	X1 Series	Commercial	Apr - 23
54	Apr - 23	Aug - 19	1,947.19	26.35	0.00	0.00	26.35	1.35%	New	X1 Series	Private Individual	Apr - 23
55	Apr - 23	Sept - 19	1,391.11	18.83	0.00	0.00	18.83	1.35%	New	MINI Hatch	Private Individual	Apr - 23
56	Apr - 23	Sept - 19	1,217.58	16.48	0.00	0.00	16.48	1.35%	New	1 Series	Private Individual	Apr - 23
57	Apr - 23	Sept - 19	816.73	18.33	0.00	0.00	18.33	2.24%	New	X2 Series	Private Individual	Apr - 23
58	Apr - 23	Sept - 19	3,343.58	45.25	0.00	0.00	45.25	1.35%	New	2 Series	Commercial	Apr - 23
59	Apr - 23	Sept - 19	1,722.33	23.31	0.00	0.00	23.31	1.35%	New	2 Series	Commercial	Apr - 23
60	Apr - 23	Sept - 19	1,953.01	26.43	0.00	0.00	26.43	1.35%	New	2 Series	Private Individual	Apr - 23
61	Apr - 23	Sept - 19	1,837.20	24.86	0.00	0.00	24.86	1.35%	New	i3 Series	Commercial	Apr - 23
62	Apr - 23	Sept - 19	6,419.56	108.33	0.00	0.00	108.33	1.69%	New	7 Series	Commercial	Apr - 23
63	Apr - 23	Sept - 19	2,987.29	40.43	0.00	0.00	40.43	1.35%	New	X3 Series	Commercial	Apr - 23
64	Apr - 23	Sept - 19	1,217.82	16.48	0.00	0.00	16.48	1.35%	New	2 Series	Commercial	Apr - 23
65	Apr - 23	Sept - 19	2,453.08	33.20	0.00	0.00	33.20	1.35%	New	X1 Series	Commercial	Apr - 23
66	Apr - 23	Sept - 19	3,357.72	45.44	0.00	0.00	45.44	1.35%	New	3 Series	Commercial	Apr - 23
67	Apr - 23	Sept - 19	958.57	12.97	0.00	0.00	12.97	1.35%	New	MINI Hatch	Private Individual	Apr - 23
68	Apr - 23	Sept - 19	4,925.92	66.67	0.00	0.00	66.67	1.35%	New	5 Series	Commercial	Apr - 23
69	Apr - 23	Nov - 19	3,887.80	65.61	0.00	0.00	65.61	1.69%	New	3 Series	Commercial	Apr - 23



Reporting Date:May 10, 2023Payment Date:May 22, 2023Period No.:7Monthly Period:Apr, 2023Interest Period:Apr 20, 2023 to May 22, 2023= 32 days

## 9b. Defaulted Amount & Recovery Amount - Lease Level Data\* (Out of Deal)

	Month / Year of Default	Month / Year of Lease Origination	Discounted Lease Balance (Initial)	Discounted Lease Balance at Default **	Recovery (Current Period)	Recovery Total	Discounted Lease Balance End of Period	Net Loss in %	Vehicle Type (New / Used)	Vehicle Class	Customer Type	Out of Deal (Month / Year)
70	Apr - 23	Feb - 20	914.41	153.86	0.00	0.00	153.86	16.83%	New	MINI Hatch	Private Individual	Apr - 23
71	Apr - 23	Mar - 20	3,155.51	18.26	0.00	0.00	18.26	0.58%	New	3 Series	Commercial	Apr - 23
72	Apr - 23	Mar - 20	3,069.33	33.68	0.00	0.00	33.68	1.10%	New	3 Series	Commercial	Apr - 23
73	Apr - 23	Mar - 20	1,535.20	20.78	0.00	0.00	20.78	1.35%	New	2 Series	Private Individual	Apr - 23
74	Apr - 23	Mar - 20	1,045.69	53.78	0.00	0.00	53.78	5.14%	New	MINI Hatch	Private Individual	Apr - 23
75	Apr - 23	Mar - 20	832.95	207.32	0.00	0.00	207.32	24.89%	New	MINI Hatch	Private Individual	Apr - 23
76	Apr - 23	Mar - 20	4,827.26	1,196.90	0.00	0.00	1,196.90	24.79%	New	5 Series	Private Individual	Apr - 23
77	Apr - 23	Mar - 20	867.80	66.35	0.00	0.00	66.35	7.65%	New	1 Series	Private Individual	Apr - 23
78	Apr - 23	Mar - 20	1,406.58	871.13	0.00	0.00	871.13	61.93%	New	1 Series	Commercial	Apr - 23
79	Apr - 23	Mar - 20	1,497.97	137.73	0.00	0.00	137.73	9.19%	New	3 Series	Commercial	Apr - 23
80	Apr - 23	Mar - 20	1,909.86	11.29	0.00	0.00	11.29	0.59%	New	X3 Series	Commercial	Apr - 23
81	Apr - 23	Apr - 20	924.03	12.63	0.00	0.00	12.63	1.37%	New	MINI Hatch	Private Individual	Apr - 23
82	Apr - 23	Mar - 21	1,446.38	19.58	0.00	0.00	19.58	1.35%	New	1 Series	Commercial	Apr - 23
83	Apr - 23	Mar - 21	1,047.83	14.18	0.00	0.00	14.18	1.35%	New	MINI Hatch	Private Individual	Apr - 23
84	Apr - 23	Mar - 21	1,112.31	15.05	0.00	0.00	15.05	1.35%	New	i3 Series	Commercial	Apr - 23
85	Apr - 23	Mar - 21	1,224.87	16.58	0.00	0.00	16.58	1.35%	New	5 Series	Private Individual	Apr - 23
86	Apr - 23	Apr - 21	2,383.71	219.16	0.00	0.00	219.16	9.19%	New	MINI Hatch	Commercial	Apr - 23
87	Apr - 23	Feb - 22	5,485.10	74.24	0.00	0.00	74.24	1.35%	Used	X1 Series	Commercial	Apr - 23

\*Applicable only if leases have defaulted. Does not include defaulted amounts less than 10 EUR.

\*\*This amount mostly includes proceeds from vehicle sale.



## **10. Outstanding Notes Balance**

Reporting Date:May 10, 2023Payment Date:May 22, 2023Period No.:7Monthly Period:Apr, 2023Interest Period:Apr 20, 2023 to May 22, 2023= 32 days

1. Note Balance	All Notes	Class A		Class B
Initial Note Information				
ISIN code		XS25372497	86	XS2537250792
Currency		EUR		EUR
Legal final maturity		Oct 2030		Oct 2030
Rating (Fitch   Moody's   S&P   DBRS)		AAA I N/A I AAA	I N/A	N/A   N/A   N/A   N/A
Initial notes aggregate principal outstanding balance	844,200,000.00	780,000,000		64,200,000.00
Nominal amount per note (in EUR)		100,000.0	)	100,000.00
Initial number of notes per class (in EUR)		7,800		642
Current Note Information				
Notes aggregate principal outstanding balance - BoP (in EUR)	844,200,000.00	780,000,000	.00	64,200,000.00
Available distribution amount (in EUR)	53,678,942.33			
Additional purchase price	41,449,591.15			
Redemption per class (in EUR)		0.00		0.00
Redemption per note (in EUR)		0.00		0.00
Notes aggregate principal outstanding balance - EoP (in EUR)	844,200,000.00	780,000,000	.00	64,200,000.00
Current pool factor		1.00		1.00
2. Payments to Investor per Note		Class A		Class B
Interest Type		Floating Rat	е	Fixed Rate
Reference Rate		1M_EURIBO	R	NONE
Actual Interest Rate		2.968%		NONE
Spread		0.500%		0.00%
Coupon		3.468%		3.50%
Day count fraction		Actual/360	)	Actual/360
Interest days		32 days		32 days
Principal outstanding per note in EUR - BoP		100,000.0	0	100,000.00
Principal repayment per note in EUR		0.00		0.00
Principal outstanding per note in EUR - EoP		100,000.0	0	100,000.00
Interest payment per Note in EUR		308.27		311.11
3.Credit Enhancement	Initial Period	Initial CE	Current Period	Current CE
Class A	780,000,000.00	8.50%	780,000,000.00	8.50%
Class B	64,200,000.00	0.90%	64,200,000.00	0.90%
Cash Reserve (+ Overcollateralisation)	7,598,000.00	-	7,598,000.00	-

BMW Bank GmbH complies with the retention requirement of a material net economic interest in accordance with article 6 of the Securitisation Regulation. A minimum of 5.0% of the net economic interest will be retained on an ongoing basis in form of retention of the Class B Notes and Subordinated Loan.



## 10. Outstanding Notes Balance (Cont')

Clean-up (	Call Option	

If the current aggregate discounted outstanding lease balance is less than 10.00% of the initial aggregate discounted outstanding lease balance on the issue date or if all outstanding Class A notes are repaid in full, the seller will have the option under the lease receivables purchase agreement to demand from the issuer the resale of all outstanding purchased lease receivables.

Current aggregate discounted outstanding lease balance at end of period	844,199,999.21	
Clean-up option exercisable	No	



# **11. Initial Aggregate Lease Balance**

#### Initial Portfolio

Group in EUR		Initial Aggregate Lease	Initial Aggregate Lease	Number of	Number of
		Balance in EUR	Balance in %	Contracts	Contracts in %
0,00 - 5.000,00		32,967,542.37	2.15%	9,588	9.35%
5.000,01 - 10.000,00		228,436,321.86	14.92%	29,626	28.88%
10.000,01 - 15.000,00		301,822,579.42	19.72%	24,612	23.99%
15.000,01 - 20.000,00		258,718,779.33	16.90%	14,965	14.59%
20.000,01 - 25.000,00		206,479,359.97	13.49%	9,256	9.02%
25.000,01 - 30.000,00		159,218,187.05	10.40%	5,830	5.68%
30.000,01 - 35.000,00		112,097,138.34	7.32%	3,479	3.39%
35.000,01 - 40.000,00		83,099,729.43	5.43%	2,231	2.17%
40.000,01 - 45.000,00		53,811,580.80	3.52%	1,273	1.24%
45.000,01 - 50.000,00		35,392,002.56	2.31%	750	0.73%
50.000,01 - 55.000,00		20,473,446.00	1.34%	392	0.38%
55.000,01 - 60.000,00		13,686,984.59	0.89%	239	0.23%
> 60.000,00		24,633,477.56	1.61%	353	0.34%
Total		1,530,837,129.28	100.00%	102,594	100.00%
WA:	14,921.31				
MIN :	203.10				
	444 704 00				

MAX: 114,724.80



# 11. Initial Aggregate Lease Balance (Cont')

#### Current Portfolio:

Group in EUR	Initial Aggregate Lease Balance in EUR	Initial Aggregate Lease Balance in %		Number of Contracts in %
	Dalance in LOR	Dalance III 70	Contracts	Contracts in 90
0,00 - 5.000,00	34,977,779.92	1.99%	10,176	9.01%
5.000,01 - 10.000,00	233,656,943.38	13.30%	30,198	26.75%
10.000,01 - 15.000,00	327,873,114.19	18.66%	26,683	23.63%
15.000,01 - 20.000,00	290,963,716.44	16.56%	16,819	14.90%
20.000,01 - 25.000,00	245,894,763.06	13.99%	11,011	9.75%
25.000,01 - 30.000,00	195,389,350.83	11.12%	7,153	6.34%
30.000,01 - 35.000,00	139,296,384.56	7.93%	4,322	3.83%
35.000,01 - 40.000,00	104,001,581.12	5.92%	2,792	2.47%
40.000,01 - 45.000,00	66,601,420.71	3.79%	1,575	1.39%
45.000,01 - 50.000,00	44,628,696.85	2.54%	946	0.84%
50.000,01 - 55.000,00	26,186,416.90	1.49%	501	0.44%
55.000,01 - 60.000,00	16,779,793.09	0.95%	293	0.26%
> 60.000,00	30,850,228.75	1.76%	439	0.39%
Total	1,757,100,189.80	100.00	112,908	100.00%

 WA:
 15,562.23

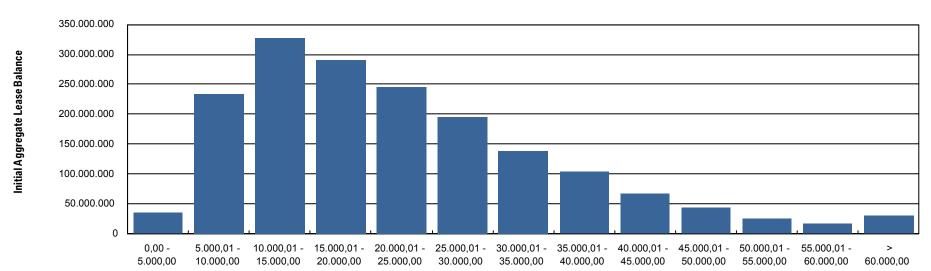
 MIN:
 203.10

 MAX:
 118,848.48



## **<u>11.a Initial Aggregate Lease Balance (Graph)</u>**

#### Current Portfolio:



Group in EUR

Reporting Date:

Payment Date:

Monthly Period:

Interest Period:

Period No.:

May 10, 2023

May 22, 2023

Apr 20, 2023 to May 22, 2023

Apr, 2023

= 32 days

7



# **12. Aggregate Discounted Lease Balance**

#### Initial Portfolio

Group in EUR	Current Aggregate Discounted Lease Balance in EUR	Current Aggregate Discounted Lease Balance in %	Number of Contracts	Number of Contracts in %
0,00 - 5.000,00	108,283,159.49	12.83%	42,874	41.79%
5.000,01 - 10.000,00	216,986,392.10	25.70%	30,097	29.34%
10.000,01 - 15.000,00	176,598,241.67	20.92%	14,446	14.08%
15.000,01 - 20.000,00	125,061,945.56	14.81%	7,242	7.06%
20.000,01 - 25.000,00	86,101,374.31	10.20%	3,872	3.77%
25.000,01 - 30.000,00	54,259,768.34	6.43%	1,991	1.94%
30.000,01 - 35.000,00	34,063,798.58	4.04%	1,057	1.03%
35.000,01 - 40.000,00	19,139,401.15	2.27%	515	0.50%
40.000,01 - 45.000,00	10,032,716.93	1.19%	238	0.23%
45.000,01 - 50.000,00	6,091,283.84	0.72%	129	0.13%
50.000,01 - 55.000,00	3,651,611.24	0.43%	70	0.07%
55.000,01 - 60.000,00	2,075,119.63	0.25%	36	0.04%
> 60.000,00	1,855,133.18	0.22%	27	0.03%
Total	844,199,946.02	100.00%	102,594	100.00%

WA:	8,228.55
MIN :	14.55
MAX:	84,639.53



# 12. Aggregate Discounted Lease Balance (Cont')

#### Current Portfolio:

Group in EUR	Current Aggregate Discounted Lease Balance in EUR	Current Aggregate Discounted Lease Balance in %	Number of Contracts	Number of Contracts in %
0,00 - 5.000,00	118,495,179.60	14.04%	52,320	46.34%
5.000,01 - 10.000,00	225,686,221.35	26.73%	31,337	27.75%
10.000,01 - 15.000,00	178,611,145.24	21.16%	14,652	12.98%
15.000,01 - 20.000,00	127,006,796.15	15.04%	7,360	6.52%
20.000,01 - 25.000,00	83,515,589.07	9.89%	3,761	3.33%
25.000,01 - 30.000,00	49,002,689.91	5.80%	1,799	1.59%
30.000,01 - 35.000,00	28,837,293.91	3.42%	897	0.79%
35.000,01 - 40.000,00	15,109,821.47	1.79%	407	0.36%
40.000,01 - 45.000,00	7,796,331.53	0.92%	185	0.16%
45.000,01 - 50.000,00	4,206,087.67	0.50%	89	0.08%
50.000,01 - 55.000,00	2,671,231.17	0.32%	51	0.05%
55.000,01 - 60.000,00	1,040,735.91	0.12%	18	0.02%
> 60.000,00	2,220,876.23	0.26%	32	0.03%
Total	844,199,999.21	100.00%	112,908	100.00%

WA:	7,476.88
MIN :	0.00
MAX:	100,865.68

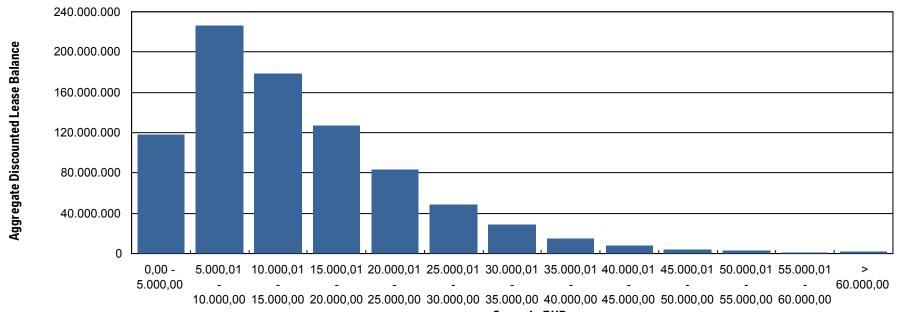


Reporting Date:May 10, 2023Payment Date:May 22, 2023Period No.:7Monthly Period:Apr, 2023Interest Period:Apr 20, 2023 to May 22, 2023= 32 days

Bavarian Sky S.A., Compartment German Auto Leases 7 Monthly Investor Report

## 12. a Aggregate Discounted Lease Balance (Graph)

#### Current Portfolio:



GroupinEUR



# **<u>13. Lessee Concentration</u>**

### Current Portfolio:

Lessee	Current Aggregate Discounted Lease Balance in EUR	Current Aggregate Discounted Lease Balance in %	Number of Contracts	Number of Contracts in %
1	812,112.80	0.10%	224	0.20%
2	494,263.66	0.06%	84	0.20%
3	455,790.60	0.05%	72	0.06%
4	394,548.21	0.05%	103	
5	327,663.13	0.03 %	37	0.03%
6	325,855.93	0.04%	33	0.03%
7	299,771.97	0.04%	25	0.03 %
8	273,228.67	0.03%	23	0.02%
9	260,518.78	0.03%	24	0.02%
10	254,522.91	0.03%	24	0.02%
11	223,195.31	0.03%	40	0.02 %
12	219,805.83	0.03%	13	0.04%
13	219,003.03	0.03%	23	0.01%
14	219,279.32	0.03%	14	0.02%
15	· · · ·	0.03%	26	0.01%
	207,221.92		20	0.02%
16	206,735.46	0.02%		
17	194,870.19	0.02%	61	0.05%
18	180,136.84	0.02%	14	0.01%
19	165,736.37	0.02%	32	0.03%
20	158,365.88	0.02%	9	0.01%
Total	5,891,157.90	0.70%	916	0.80%
Total Portfolio Balance :	844,199,999.21			



# 14. Geographical Distribution

#### Initial Portfolio

Group in Region	Current Aggregate Discounted Lease Balance in EUR	Current Aggregate Discounted Lease Balance in %	Contracts	
Post Code Area 0	39,724,533.83	4.71%	4,538	4.42%
Post Code Area 1	44,627,113.54	5.29%	5,037	4.91%
Post Code Area 2	76,859,647.17	9.10%	8,934	8.71%
Post Code Area 3	81,416,910.10	9.64%	10,174	9.92%
Post Code Area 4	101,819,975.58	12.06%	12,224	11.91%
Post Code Area 5	92,810,527.29	10.99%	11,112	10.83%
Post Code Area 6	103,494,197.82	12.26%	13,350	13.01%
Post Code Area 7	103,197,603.33	12.22%	13,149	12.82%
Post Code Area 8	124,808,070.33	14.78%	14,792	14.42%
Post Code Area 9	75,441,367.03	8.94%	9,284	9.05%
Total	844,199,946.02	100.00%	102,594	100.00%



# 14. Geographical Distribution (Cont')

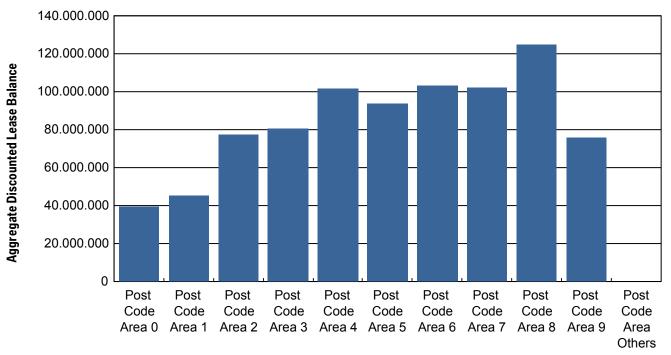
#### Current Portfolio:

Group in Region	Current Aggregate Discounted Lease Balance in EUR	Current Aggregate Discounted Lease Balance in %	Contracts	Number of Contracts in %
Post Code Area 0	39,601,308.82	4.69%	4,932	4.37%
Post Code Area 1	45,070,147.14	5.34%	5,642	5.00%
Post Code Area 2	77,146,042.46	9.14%	9,895	8.76%
Post Code Area 3	80,693,515.08	9.56%	11,173	9.90%
Post Code Area 4	101,683,432.72	12.04%	13,425	11.89%
Post Code Area 5	93,869,277.39	11.12%	12,303	10.90%
Post Code Area 6	103,038,698.26	12.21%	14,621	12.95%
Post Code Area 7	102,270,084.34	12.11%	14,275	12.64%
Post Code Area 8	124,914,664.91	14.80%	16,331	14.46%
Post Code Area 9	75,852,646.00	8.99%	10,298	9.12%
Post Code Area Others	60,182.09	0.01%	13	0.01%
Total	844,199,999.21	100.00%	112,908	100.00%



## 14.a Geographical Distribution (Graph)

Current Portfolio:



Group in Region





Reporting Date:May 10, 2023Payment Date:May 22, 2023Period No.:7Monthly Period:Apr, 2023Interest Period:Apr 20, 2023 to May 22, 2023= 32 days

# <u>15. Object Type</u>

#### Initial Portfolio

Vehicle Type *	Current Aggregate Discounted Lease Balance in EUR	Discounted Lease	Contracts	
New	830,418,833.34	98.37%	101,275	98.71%
Used	13,781,112.68	1.63%	1,319	1.29%
Total	844,199,946.02	100.00%	102,594	100.00%

\*New Car: include, for the avoidance of doubt, demonstration cars.

Customer Type **	Current Aggregate Discounted Lease Balance in EUR	Discounted Lease	Contracts	
Commercial	473,071,886.27	56.04%	44,251	43.13%
Private Individual	371,128,059.75	43.96%	58,343	56.87%
Total	844,199,946.02	100.00%	102,594	100.00%

\*\* Private: include, for the avoidance of doubt, self-employed individuals.



Reporting Date:May 10, 2023Payment Date:May 22, 2023Period No.:7Monthly Period:Apr, 2023Interest Period:Apr 20, 2023 to May 22, 2023= 32 days

# 15. Object Type (Cont')

#### Current Portfolio

Vehicle Type *	Current Aggregate Discounted Lease Balance in EUR	Discounted Lease	Contracts	
New	829,016,705.70	98.20%	111,220	98.50%
Used	15,183,293.51	1.80%	1,688	1.50%
Total	844,199,999.21	100.00%	112,908	100.00%

\*New Car: include, for the avoidance of doubt, demonstration cars.

Customer Type **	Current Aggregate Discounted Lease Balance in EUR	Discounted Lease	Contracts	Number of Contracts in %
Commercial Private Individual	485,314,889.89 358,885,109.32	57.49% 42.51%	,	44.08% 55.92%
Total	844,199,999.21	100.00%	112,908	100.00%

\*\* Private: include, for the avoidance of doubt, self-employed individuals.



## 16. Delinquencies

#### Initial Portfolio

Days Past Due	Current Aggregate Discounted Lease Balance in EUR	Current Aggregate Discounted Lease Balance in %	Contracts	Number of Contracts in %
1 - 30	0.00	0.00%	0	0.00%
31 - 60	0.00	0.00%	0	0.00%
61 - 90	0.00	0.00%	0	0.00%
91 - 120	0.00	0.00%	0	0.00%
> 120	0.00	0.00%	0	0.00%
Total	0.00	0.00%	0	0.00%

#### Current Portfolio

Days Past Due	Current Aggregate Discounted Lease Balance in EUR	Discounted Lease	Contracts	
1 - 30	2,184,614.14	0.26%	258	0.23%
31 - 60	683,219.56	0.08%	62	0.05%
61 - 90	307,709.81	0.04%	27	0.02%
91 - 120	188,754.00	0.02%	12	0.01%
> 120	336,238.88	0.04%	27	0.02%
Total	3,700,536.39	0.44%	386	0.34%



# 16. a Delinquency Analysis

Monthly Period	Performing in EUR	Delinquencies			
		31-60 Days Past Due in EUR	61-90 Days Past Due in EUR	91-120 Days Past Due in EUR	>120 Days Past Due in EUR
Oct - 22	844,199,974.46	0.00	0.00	0.00	0.00
Nov - 22	843,664,170.24	535,800.01	0.00	0.00	0.00
Dec - 22	843,447,059.55	401,182.88	351,732.57	0.00	0.00
Jan - 23	843,257,057.61	470,547.17	207,410.03	264,949.50	0.00
Feb - 23	842,953,760.57	586,811.30	293,538.02	165,400.25	200,404.56
Mar - 23	842,982,421.17	497,581.93	306,849.35	178,402.84	234,623.11
Apr - 23	842,684,076.96	683,219.56	307,709.81	188,754.00	336,238.88





10.18

2.00

63.00

Bavarian Sky S.A., Compartment German Auto Leases 7 Monthly Investor Report

## 17. Seasoning

#### Initial Portfolio

Group in Months	Current Aggregate Discounted Lease Balance in EUR	Discounted Lease	Contracts	Number of Contracts in %
<= 6	356,639,631.59	42.25%	27,339	26.65%
> 6 - <= 12	252,470,683.11	29.91%	26,642	25.97%
> 12 - <= 24	170,239,583.65	20.17%	24,248	23.63%
> 24 - <= 36	54,239,653.46	6.42%	19,913	19.41%
> 36 - <= 42	9,418,609.11	1.12%	3,823	3.73%
> 42 - <= 48	1,024,762.22	0.12%	559	0.54%
> 48 - <= 53	143,028.46	0.02%	51	0.05%
> 53	23,994.42	0.00%	19	0.02%
Total	844,199,946.02	100.00%	102,594	100.00%

WA: MIN : MAX:



# 17. Seasoning (Cont')

#### Current Portfolio

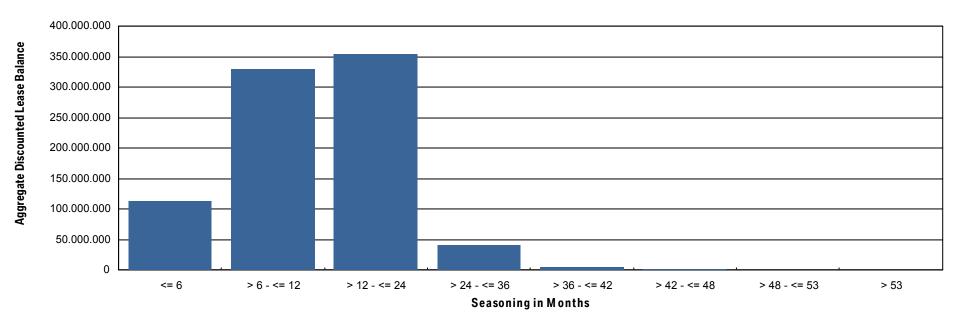
Group in Months	Current Aggregate Discounted Lease Balance in EUR	Current Aggregate Discounted Lease Balance in %	Number of Contracts	Number of Contracts in %
<= 6	112,749,911.81	13.36%	7,288	6.45%
> 6 - <= 12	329,014,155.46	38.97%	29,340	25.99%
> 12 - <= 24	353,711,565.01	41.90%	51,669	45.76%
> 24 - <= 36	40,914,310.88	4.85%	18,604	16.48%
> 36 - <= 42	5,579,951.09	0.66%	3,413	3.02%
> 42 - <= 48	2,060,988.93	0.24%	2,430	2.15%
> 48 - <= 53	126,414.37	0.01%	112	0.10%
> 53	42,701.66	0.01%	52	0.05%
Total	844,199,999.21	100.00%	112,908	100.00%

WA:	13.35
MIN :	2.00
MAX:	60.00



## 17.Seasoning (Graph)

#### Current Portfolio





## 18. Remaining Term

### Initial Portfolio

Group in Months	Current Aggregate Discounted Lease Balance in EUR	Current Aggregate Discounted Lease Balance in %	Number of Contracts	Number of Contracts in %
<= 6	18,297,871.46	2.17%	12,842	12.52%
> 6 - <= 12	40,960,626.76	4.85%	12,514	12.20%
> 12 - <= 24	196,985,091.65	23.33%	30,077	29.32%
> 24 - <= 36	447,753,404.88	53.04%	38,465	37.49%
> 36 - <= 42	66,787,582.43	7.91%	4,433	4.32%
> 42 - <= 48	71,823,444.60	8.51%	4,158	4.05%
> 48 - <= 53	461,667.20	0.05%	38	0.04%
> 53	1,130,257.04	0.13%	67	0.07%
Total	844,199,946.02	100.00%	102,594	100.00%
WA:	28.33			

 WA:
 28.33

 MIN :
 3.00

 MAX:
 58.00



# 18. Remaining Term (Cont')

#### Current Portfolio

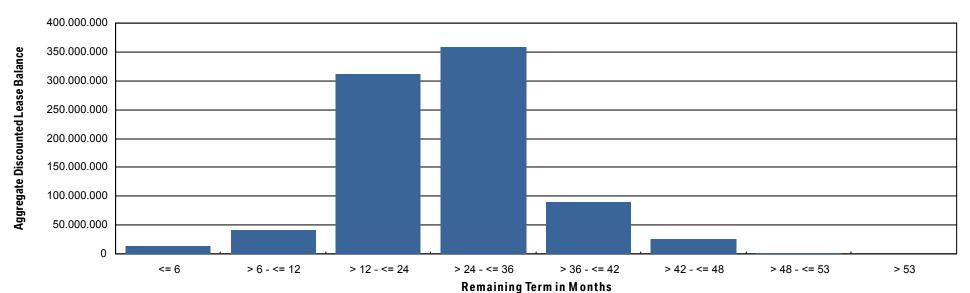
Group in Months	Current Aggregate Discounted Lease Balance in EUR	Current Aggregate Discounted Lease Balance in %	Number of Contracts	Number of Contracts in %
<= 6	14,517,559.68	1.72%	17,467	15.47%
> 6 - <= 12	40,999,129.29	4.86%	13,917	12.33%
> 12 - <= 24	312,459,544.69	37.01%	44,561	39.47%
> 24 - <= 36	359,078,643.83	42.53%	29,709	26.31%
> 36 - <= 42	89,949,518.76	10.66%	5,777	5.12%
> 42 - <= 48	25,691,858.38	3.04%	1,393	1.23%
> 48 - <= 53	1,247,655.54	0.15%	72	0.06%
> 53	256,089.04	0.03%	12	0.01%
Total	844,199,999.21	100.00%	112,908	100.00%

WA:	25.65
MIN :	0.00
MAX:	57,00



# 18.a Remaining Term (Graph)

## Current Portfolio



Reporting Date:

Payment Date:

Monthly Period:

Interest Period:

Period No.:

May 10, 2023

May 22, 2023

Apr 20, 2023 to May 22, 2023

Apr, 2023

= 32 days

7



# Reporting Date:May 10, 2023Payment Date:May 22, 2023Period No.:7Monthly Period:Apr, 2023Interest Period:Apr 20, 2023 to May 22, 2023= 32 days

# 19. Original Term

#### Initial Portfolio

Group in Months	Current Aggregate Discounted Lease Balance in EUR	Current Aggregate Discounted Lease Balance in %	Contracts	Number of Contracts in %
<= 6	11,445.83	0.00%	13	0.01%
> 6 - <= 12	289,461.77	0.03%	143	0.14%
> 12 - <= 24	30,072,820.92	3.56%	7,955	7.75%
>24 - <= 36	580,585,974.05	68.77%	71,552	69.74%
> 36 - <= 42	43,233,451.17	5.12%	6,726	6.56%
>42 - <= 48	186,916,375.90	22.14%	15,868	15.47%
> 48 - <= 53	51,966.46	0.01%	12	0.01%
> 53	3,038,449.92	0.36%	325	0.32%
Total	844,199,946.02	100.00%	102,594	100.00%

WA:	38.51
MIN :	5.00
MAX:	66.00



# 19. Original Term (Cont')

## Current Portfolio

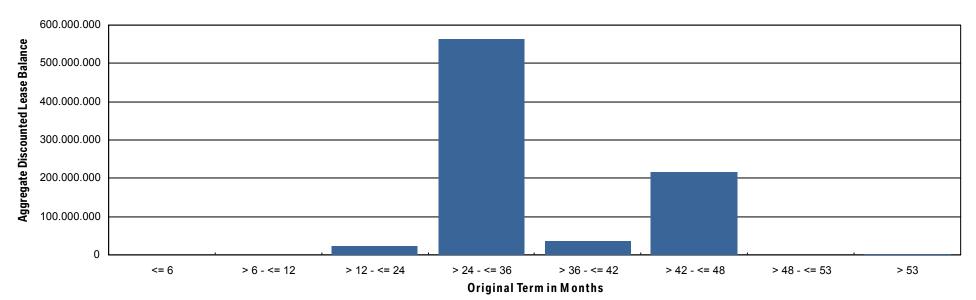
Group in Months	Current Aggregate Discounted Lease Balance in EUR	Current Aggregate Discounted Lease Balance in %	Number of Contracts	Number of Contracts in %
<= 6	1,540.79	0.00%	4	0.00%
> 6 - <= 12	183,537.45	0.02%	140	0.12%
> 12 - <= 24	23,568,384.11	2.79%	9,319	8.25%
> 24 - <= 36	563,224,208.40	66.72%	76,966	68.17%
> 36 - <= 42	37,788,067.61	4.48%	6,451	5.71%
> 42 - <= 48	215,930,391.04	25.58%	19,525	17.29%
> 48 - <= 53	43,404.20	0.01%	88	0.08%
> 53	3,460,465.61	0.41%	415	0.37%
Total	844,199,999.21	100.00%	112,908	100.00%

WA:	39,00
MIN :	6.00
MAX:	60.00



## 19.a Original Term (Graph)

#### Current Portfolio







## 20. Vehicle Class

#### Initial Portfolio

Group in Vehicle Class	Current Aggregate Discounted Lease Balance in EUR	Current Aggregate Discounted Lease Balance in %	Number of Contracts	Number of Contracts in %
BMW 1 Series	56,256,791.15	6.66%	11,651	11.36%
BMW 2 Series	38,203,328.52	4.53%	6,102	5.95%
BMW 3 Series	83,903,914.14	9.94%	9,207	8.97%
BMW 4 Series	54,080,547.01	6.41%	3,840	3.74%
BMW 5 Series	84,080,656.91	9.96%	7,637	7.44%
BMW 6 Series	3,482,180.28	0.41%	329	0.32%
BMW 7 Series	13,001,244.80	1.54%	873	0.85%
BMW 8 Series	14,260,399.43	1.69%	704	0.69%
BMW Group Others	9,181,406.24	1.09%	738	0.72%
BMW i3 Series	31,665,366.41	3.75%	7,856	7.66%
BMW i8 Series	873,403.39	0.10%	73	0.07%
BMW iX	11,263,958.71	1.33%	376	0.37%
BMW X1 Series	71,789,512.49	8.50%	10,878	10.60%
BMW X2 Series	22,348,446.89	2.65%	3,800	3.70%
BMW X3 Series	98,747,567.71	11.70%	9,439	9.20%
BMW X4 Series	18,450,737.33	2.19%	1,670	1.63%
BMW X5 Series	86,807,078.91	10.28%	4,903	4.78%
BMW X6 Series	18,480,318.17	2.19%	917	0.89%
BMW X7 Series	9,788,893.20	1.16%	486	0.47%
BMW Z4 Series	14,933,150.82	1.77%	1,517	1.48%
MINI Clubman	9,741,029.68	1.15%	1,878	1.83%
MINI Hatch	92,860,013.83	11.00%	17,720	17.27%
Total	844,199,946.02	100.00%	102,594	100.00%





# 20. Vehicle Class (Cont')

### Current Portfolio

Group in Vehicle Class	Current Aggregate Discounted Lease Balance in EUR	Current Aggregate Discounted Lease Balance in %	Number of Contracts	Number of Contracts in %
BMW 1 Series	52,919,920.63	6.27%	12,363	10.95%
BMW 2 Series	39,785,554.41	4.71%	6,758	5.99%
BMW 3 Series	84,076,334.27	9.96%	10,016	8.87%
BMW 4 Series	60,275,559.42	7.14%	4,641	4.11%
BMW 5 Series	82,232,355.17	9.74%	7,687	6.81%
BMW 6 Series	2,888,023.90	0.34%	288	0.26%
BMW 7 Series	10,598,114.40	1.26%	804	0.71%
BMW 8 Series	13,106,393.51	1.55%	746	0.66%
BMW Group Others	9,070,118.72	1.07%	852	0.75%
BMW i3 Series	29,087,527.14	3.45%	9,268	8.21%
BMW i8 Series	485,594.72	0.06%	57	0.05%
BMW iX	13,383,255.63	1.59%	513	0.45%
BMW X1 Series	65,802,095.63	7.79%	11,521	10.20%
BMW X2 Series	21,363,817.42	2.53%	3,951	3.50%
BMW X3 Series	98,650,462.83	11.69%	10,446	9.25%
BMW X4 Series	17,307,909.90	2.05%	1,756	1.56%
BMW X5 Series	94,057,020.79	11.14%	5,759	5.10%
BMW X6 Series	18,101,881.26	2.14%	1,016	0.90%
BMW X7 Series	9,947,269.76	1.18%	536	0.47%
BMW Z4 Series	14,076,666.79	1.67%	1,681	1.49%
MINI Clubman	9,256,755.28	1.10%	1,832	1.62%
MINI Hatch	97,727,367.63	11.58%	20,417	18.08%
Total	844,199,999.21	100.00%	112,908	100.00%



Reporting Date:May 10, 2023Payment Date:May 22, 2023Period No.:7Monthly Period:Apr, 2023Interest Period:Apr 20, 2023 to May 22, 2023= 32 days

# 21. Payment Type

#### Initial Portfolio

Group in Payment Type	Current Aggregate Discounted Lease Balance in EUR	Discounted Lease	Contracts	
Direct Debit	842,005,097.19	99.74%	102,354	99.77%
Self Payment	2,194,848.83	0.26%	240	0.23%
Total	844,199,946.02	100.00%	102,594	100.00%

#### Current Portfolio

Group in Payment Type	Current Aggregate Discounted Lease Balance in EUR	Discounted Lease	Contracts	
Direct Debit	840,675,456.14		, ,	
Self Payment	3,524,543.07	0.42%	436	0.39%
Total	844,199,999.21	100.00%	112,908	100.00%



## 22. Contracts Per Lessee

#### Initial Portfolio

Number of Contracts	Current Aggregate Discounted Lease Balance in EUR	Current Aggregate Discounted Lease Balance in %	Contracts	
1	699,502,096.64	82.86%	88,135	85.91%
2 - 4	120,537,579.76	14.28%	11,553	11.26%
5 - 7	10,764,456.81	1.28%	1,153	1.12%
8 - 10	3,285,675.12	0.39%	361	0.35%
>10	10,110,137.69	1.20%	1,392	1.36%
Total	844,199,946.02	100.00%	102,594	100.00%

#### Current Portfolio

Number of Contracts	Current Aggregate Discounted Lease Balance in EUR	Discounted Lease	Contracts	
1	685,838,727.20	81.24%	95,568	84.64%
2 - 4	131,002,158.27	15.52%	13,655	12.09%
5 - 7	12,869,540.76	1.52%	1,390	1.23%
8 - 10	4,076,817.41	0.48%	479	0.42%
>10	10,412,755.57	1.23%	1,816	1.61%
Total	844,199,999.21	100.00%	112,908	100.00%



# 23. Replenishment Conditions

#### Current Portfolio

Reporting Date:	May 10, 2023
Payment Date:	May 22, 2023
Period No.:	7
Monthly Period:	Apr, 2023
Interest Period:	Apr 20, 2023 to May 22, 2023
	= 32 days

Replenishment Condition	Current Aggregate Discounted Lease Balance in EUR	Current Aggregate Discounted Lease Balance in %	Limit of Aggregate Discounted Lease Balance	Condition met?
Single Borrower Limit	812,112.80	0.10 %	<= 1,000,000.00	yes

# **BMW** GROUP



# **Bavarian Sky S.A., Compartment German Auto Leases 7 Monthly Investor Report**

## 24. Amortisation

#### **Initial Portfolio**

Period	Month / Year	Principal Balance in EUR	Period	Month / Year
0	Sept, 2022	844,199,946.02	7	Apr, 2023
1	Oct, 2022	807,698,828.55	8	May, 2023
2	Nov, 2022	771,015,201.13	9	June, 2023
3	Dec, 2022	735,189,464.60	10	July, 2023
4	Jan, 2023	700,563,632.20	11	Aug, 2023
5	Feb, 2023	666,740,621.12	12	Sept, 2023
6	Mar, 2023	633,721,336.43	13	Oct, 2023
7	Apr, 2023	601,447,077.62	14	Nov, 2023
8	May, 2023	569,731,012.03	15	Dec, 2023
9	June, 2023	538,640,056.59	16	Jan, 2024
10	July, 2023	508,369,925.57	17	Feb, 2024
11	Aug, 2023	478,713,810.08	18	Mar, 2024
12	Sept, 2023	449,579,739.95	19	Apr, 2024
13	Oct, 2023	421,008,924.83	20	May, 2024
14	Nov, 2023	393,004,852.10	21	June, 2024
15	Dec, 2023	365,846,616.23	22	July, 2024
16	Jan, 2024	339,275,454.57	23	Aug, 2024
17	Feb, 2024	313,140,371.54	24	Sept, 2024
18	Mar, 2024	287,503,462.71	25	Oct, 2024
19	Apr, 2024	262,471,476.20	26	Nov, 2024
20	May, 2024	238,196,639.80	27	Dec, 2024
21	June, 2024	215,076,558.91	28	Jan, 2025
22	July, 2024	193,199,007.46	29	Feb, 2025
23	Aug, 2024	172,330,635.11	30	Mar, 2025
24	Sept, 2024	152,401,190.67	31	Apr, 2025
25	Oct, 2024	133,629,942.28	32	May, 2025
26	Nov, 2024	116,126,207.75	33	June, 2025
27	Dec, 2024	100,137,840.46	34	July, 2025
28	Jan, 2025	85,422,909.62	35	Aug, 2025
29	Feb, 2025	71,900,277.56	36	Sept, 2025
30	Mar, 2025	59,743,709.34	37	Oct, 2025

Reporting Date: May 10, 2023 Payment Date: May 22, 2023 Period No.: 7 Monthly Period: Apr, 2023 Interest Period: Apr 20, 2023 to May 22, 2023 = 32 days

**Reduction in EUR** 

40,228,777.87

39,387,006.24

38,552,566.99

37,905,605.35

37,347,438.77

36,745,759.09

36,151,754.89

35,246,825.01

34,620,923.67

34,171,679.69

33,657,894.15

33,033,707.95

32,237,997.12

31,009,527.19

29,692,230.47

28,570,864.14

27,495,524.76

26,209,086.59

24,809,781.37

23,137,327.67

21,761,373.45

20,473,830.76

19,014,606.15

17,163,480.30

15,404,935.15

13,318,993.60

11,238,811.02

9,660,455.45

8,559,667.17

7,521,660.82

**Principal Balance in EUR** 

844,199,999.21

803,971,221.34

764,584,215.10

726,031,648.11

688,126,042.76

650,778,603.99

614,032,844.90

577,881,090.01

542,634,265.00

508,013,341.33

473,841,661.64

440,183,767.49

407,150,059.54

374,912,062.42

343,902,535.23

314,210,304.76

285,639,440.62

258,143,915.86

231,934,829.27

207,125,047.90

183,987,720.23

162,226,346.78

141,752,516.02

122,737,909.87

105,574,429.57

90,169,494.42

76,850,500.82

65,611,689.80

55,951,234.35

47,391,567.18

39,869,906.36

#### **Current Portfolio**

48			

Page

# BMW GROUP



# Bavarian Sky S.A., Compartment German Auto Leases 7 Monthly Investor Report

## 24. Amortisation

#### Initial Portfolio

Period	Month / Year	Principal Balance in EUR	Period
31	Apr, 2025	49,307,049.40	38
32	May, 2025	40,506,736.61	39
33	June, 2025	33,651,491.51	40
34	July, 2025	28,739,656.54	41
35	Aug, 2025	24,789,922.77	42
36	Sept, 2025	21,027,441.93	43
37	Oct, 2025	17,505,452.07	44
38	Nov, 2025	14,240,700.17	45
39	Dec, 2025	11,301,778.73	46
40	Jan, 2026	8,668,364.35	47
41	Feb, 2026	6,307,071.81	48
42	Mar, 2026	4,231,260.96	49
43	Apr, 2026	2,561,225.69	50
44	May, 2026	1,288,209.94	51
45	June, 2026	529,198.65	52
46	July, 2026	268,489.84	53
47	Aug, 2026	233,931.77	54
48	Sept, 2026	200,735.23	55
49	Oct, 2026	168,657.99	56
50	Nov, 2026	137,550.21	57
51	Dec, 2026	109,490.06	58
52	Jan, 2027	84,135.08	59
53	Feb, 2027	60,708.98	60
54	Mar, 2027	40,055.29	61
55	Apr, 2027	24,517.18	62
56	May, 2027	12,753.10	63
57	June, 2027	3,890.11	64
58	July, 2027	0.00	65

Reporting Date:May 10, 2023Payment Date:May 22, 2023Period No.:7Monthly Period:Apr, 2023Interest Period:Apr 20, 2023 to May 22, 2023= 32 days

#### Current Portfolio

Period	Month / Year	Principal Balance in EUR	Reduction in EUF
38	Nov, 2025	33,385,129.33	6,484,777.03
39	Dec, 2025	27,982,858.86	5,402,270.47
40	Jan, 2026	23,277,178.63	4,705,680.23
41	Feb, 2026	19,012,817.63	4,264,361.00
42	Mar, 2026	15,138,774.82	3,874,042.81
43	Apr, 2026	11,739,574.21	3,399,200.61
44	May, 2026	8,788,685.34	2,950,888.87
45	June, 2026	6,411,074.91	2,377,610.43
46	July, 2026	4,586,702.88	1,824,372.03
47	Aug, 2026	3,164,032.86	1,422,670.02
48	Sept, 2026	2,047,970.46	1,116,062.40
49	Oct, 2026	1,215,439.86	832,530.60
50	Nov, 2026	654,276.31	561,163.55
51	Dec, 2026	376,129.63	278,146.68
52	Jan, 2027	250,384.43	125,745.20
53	Feb, 2027	183,569.11	66,815.32
54	Mar, 2027	143,142.41	40,426.70
55	Apr, 2027	108,415.11	34,727.30
56	May, 2027	77,884.43	30,530.68
57	June, 2027	51,916.45	25,967.98
58	July, 2027	31,849.93	20,066.52
59	Aug, 2027	17,682.67	14,167.26
60	Sept, 2027	8,457.75	9,224.92
61	Oct, 2027	3,667.29	4,790.46
62	Nov, 2027	665.29	3,002.00
63	Dec, 2027	250.82	414.47
64	Jan, 2028	0.00	250.82
65	Feb, 2028	0.00	0.00



# Reporting Date:May 10, 2023Payment Date:May 22, 2023Period No.:7Monthly Period:Apr, 2023Interest Period:Apr 20, 2023 to May 22, 2023= 32 days

## **25. Priority of Payments**

## All amounts in EUR

Available Distribution Amount	+	53,678,942.33
Taxes	-	0.00
Trustee Payment	-	0.00
Senior Expenses	-	229.13
Swap Net Payment	-	0.00
Class A Interest	-	2,404,506.00
Class B Interest	-	199,732.62
Cash Reserve	-	7,598,000.00
Replenishment Amount	-	41,449,591.15
Principal Class A	-	0.00
Principal Class B	-	0.00
Swap Termination Event	-	0.00
Subordinated Loan Interest	-	33,552.77
Subordinated Loan Principal	-	0.00
Seller	-	1,993,330.66
		. ,



# 26. Transaction Costs

Transaction Costs (in EUR)	Class A	Class B	Subordinated Loan	Total
Senior Expenses				229.13
Interest accrued for the Period	2,404,506.00	199,732.62	33,552.77	2,637,791.39
Interest payments for the Period	2,404,506.00	199,732.62	33,552.77	2,637,791.39
Cumulative Interest Payments	11,593,842.00	1,335,713.10	180,684.24	13,110,239.34
Unpaid Interest for the Period	0.00	0.00	0.00	0.00
Cumulative Unpaid Interest	0.00	0.00	0.00	0.00



## 27. Ratings

			Fitch	S&P	Moodys	DBRS	
Notes - current ratir	ıgs						
		Class A	AAA	AAA	N/A	N/A	
		Class B	N/A	N/A	N/A	N/A	
			Fitch	S&P	Moodys	DBRS	Trigger Breache
<b>Transaction Parties</b>	- current ratings						
	BMW AG	Long Term	N/A	Α	A2	A high	
		Short Term	N/A	A-1	P-1	N/A	
Issuer Account Bank	The Bank of New York Mellon	Long Term	AA	AA-	N/A	N/A	no
		Short Term	F1+	A-1+	N/A	N/A	no
Swap Counterparty	DZ BANK AG	Long Term	AA-	A+	N/A	N/A	no
		Short Term	F1+	A-1	N/A	N/A	no
			Fitch	S&P	Moodys	DBRS	7
<b>Transaction Parties</b>	- required ratings						
Issuer Account Bank	The Bank of New York Mellon	Long Term	Α	А	N/A	N/A	
		Short Term	F1	A-1	N/A	N/A	
Swap Counterparty	DZ BANK AG	Long Term	Α-	Α-	N/A	N/A	
		Short Term	F1	A-1	N/A	N/A	



## 28. Swap Information

Swap Counterparty	
Swap Counterparty	DZ Bank
Swap Termination Event	No
Swap data	
Swap type	Fixed floating interest rate swap
Notional amount in EUR	780,000,000.00
Fix leg	
Fixed rate	2.445%
Payment in EUR ( Bavarian Sky S.A., Compartment German Auto Leases 7 to DZ Bank)	1,589,250.00
Floating leg	
Floating rate (Euribor)	2.968%
Payment in EUR (DZ Bank to Bavarian Sky S.A., Compartment German Auto Leases 7 )	2,057,813.33
Net swap payment (in EUR)	468,563.33
- = from Bavarian Sky S.A., Compartment German Auto Leases 7 to DZ Bank + = from DZ Bank to Bavarian Sky S.A., Compartment German Auto Leases 7)	