



<u>Index</u>

- 1. Contact Information
- 2. Reporting Contact Details
- 3. Counterparty History
- 4. Overview Dates
- 5. Deal Level Tests & Triggers
- 6. Portfolio Information
- 7. Replenishment Fund / Reserves
- 8. Performance Data
- 9. Defaulted Amount & Recovery Amount
- 9.a Defaulted Amount & Recovery Amount Lease Level Data
- 9.b Defaulted Amount & Recovery Amount Lease Level Data (Out of Deal)
- 10. Outstanding Notes Balance
- 11. Initial Aggregate Lease Balance
- 11.a Initial Aggregate Lease Balance (Graph)
- 12. Aggregate Lease Balance
- 12.a Aggregate Lease Balance (Graph)
- 13. Borrower Concentration
- 14. Geographical Distribution
- 14.a Geographical Distribution (Graph)
- 15. Object Type
- 16. Fuel Type
- 17. Delinquencies
- 17.a Delinquency Analysis
- 18. Seasoning
- 18.a Seasoning (Graph)
- 19. Remaining Term
- 19.a Remaining Term (Graph)
- 20. Original Term
- 20.a Original Term (Graph)
- 21. Vehicle Class
- 22. Payment Type
- 23. Contracts per Customer
- 24. Replenishment Conditions
- 25. Amortisation
- 26. Priority of Payments
- 27. Transaction Costs
- 28. Ratings
- 29. Swap Information



1. Contact Information



Bavarian Sky S.A., Compartment German Auto Leases 8 Monthly Investor Report

<u>Issuer:</u>	Bavarian Sky S.A. Acting in respect of its Compartment German Auto Leases 8 287-289 route d'Arlon L-1150 Luxembourg Grand Duchy of Luxembourg Attn.: The Directors LU-BavarianSky@intertrustgroup.com +352 26 56 31 71
<u>Corporate Administrator:</u>	Intertrust (Luxembourg) S.à r.I. 28 Boulevard F.W. Raiffeisen L-2411 Luxembourg Luxembourg Attn.: BUO - Capital Markets LU-BavarianSky@intertrustgroup.com +352 26 44 91
Originator/Servicer:	BMW Bank GmbH Lilienthalallee 26 80939 Munich Germany Attn.: ABS Servicing Team abs.bmwgroup@bmw.de
Calculation Agent:	The Bank of New York Mellon 160 Queen Victoria Street EC4V 4LA London United Kingdom Attn.: BNYM Structured Finance Team 8 BNYM.Structured.Finance.Team.8@bnymellon.com



1. Contact Information



Bavarian Sky S.A., Compartment German Auto Leases 8 Monthly Investor Report Reporting Date:Apr 11, 2024Payment Date:Apr 22, 2024Period No.:5Monthly Period:Mar, 2024Interest Period:Mar 20, 2024 to Apr 22, 2024= 33 days

Paying Agent:	The Bank of New York Mellon
	160 Queen Victoria Street
	EC4V 4LA London
	United Kingdom
	Attn.: BNYM Structured Finance Team 8
	BNYM.Structured.Finance.Team.8@bnymellon.com
Issuer Account Bank:	The Bank of New York Mellon
	Friedrich-Ebert-Anlage 49, Messeturm
	60327 Frankfurt am Main
	Germany
	Attn.: BNYM Structured Finance Team 8
	BNYM.Structured.Finance.Team.8@bnymellon.com
Trustee:	BNY MELLON CORPORATE TRUSTEE SERVICES LIMITED
	160 Queen Victoria Street
	EC4V 4AL London
	United Kingdom

Data Trustee:

Attn.: BNYM Structured Finance Team 8 BNYM.Structured.Finance.Team.8@bnymellon.com The Bank of New York Mellon

Friedrich-Ebert-Anlage 49, Messeturm 60327 Frankfurt am Main Germany Attn.: BNYM Structured Finance Team 8 BNYM.Structured.Finance.Team.8@bnymellon.com





Reporting Date:Apr 11, 2024Payment Date:Apr 22, 2024Period No.:5Monthly Period:Mar, 2024Interest Period:Mar 20, 2024 to Apr 22, 2024= 33 days

1. Contact Information

Swap Counterparty:

Skandinaviska Enskilda Banken AB (publ) Kungsträdgårdsgatan 8

SE-106 40 Stockholm Sweden docunit@seb.se





Reporting Date:Apr 11, 2024Payment Date:Apr 22, 2024Period No.:5Monthly Period:Mar, 2024Interest Period:Mar 20, 2024 to Apr 22, 2024= 33 days

2. Reporting Contact Details

Contact for Investor Reporting:

BMW Bank GmbH Lilienthalallee 26 80939 Munich Germany Attn.: BMW Bank - ABS Servicing Team abs.bmwgroup@bmw.de +49-89-382-42480/-53070



Reporting Date:Apr 11, 2024Payment Date:Apr 22, 2024Period No.:5Monthly Period:Mar, 2024Interest Period:Mar 20, 2024 to Apr 22, 2024= 33 days

3. Counterparty History

Replacement Party to be added if applicable



4. Overview Dates

Initial Cut-Off Date: Issue Date:	Oct 31, 2023 Nov 20, 2023	Revolving Period End Date (including): Legal Maturity Date:	Nov 20, 2024 Nov 20, 2031
Reporting Date:	Apr 11, 2024		
Investor Reporting Date:	Apr 18, 2024		
Interest Determination Date:	Mar 18, 2024		
Reporting Frequency:	monthly		
Monthly Period No.:	5	(since Issue Date)	
Payment Date:	Apr 22, 2024		
Next Payment Date:	May 21, 2024		
Monthly Period:	Mar 01, 2024 unt	il Mar 31, 2024	



5. Deal Level Tests & Triggers

"Early An	nortization Event" means the occurrence of any of the following events during the Revolving Period:	Trigger Value	Actual Value	Trigger Breached
(i)	as at any Cut-Off Date, the Cumulative Gross Loss Ratio exceeds 1.00% for any Payment Date;	1.00%	0.00%	no
(ii)	as at any Payment Date, the 3 Month Rolling Average Delinquency Percentage exceeds 1.5%;	1.50%	0.20%	no
(iii) (iv)	if after application of the Available Distribution Amount in accordance with the Pre-Enforcement Priority of Payments, the Excess Collection Amount paid to the Replenishment Ledger under item seventh of the Pre-Enforcement Priority of Payments on any Payment Date (when aggregated with any Additional Purchase Price paid on such Payment Date) would be lower than the Replenishment Available Amount; on two consecutive Cut-Off Dates, the amount standing to the credit of the Replenishment Ledger exceeds 10% of the Initial Aggregate Discounted Outstanding Lease Balance;	yes 10.00%	no 0.00%	no no
(v)	the occurrence of an Issuer Event of Default; or	yes	no	no
(vi)	the occurrence of a Servicer Termination Event.	yes	no	no



6. Portfolio Information

Reporting Date:Apr 11, 2024Payment Date:Apr 22, 2024Period No.:5Monthly Period:Mar, 2024Interest Period:Mar 20, 2024 to Apr 22, 2024= 33 days

	current period	prior period
Outstanding receivables (in EUR)	Aggregate Discounted Lease Balance	Aggregate Discounted Lease Balance
Beginning of period	863,899,940.67	863,899,944.62
Scheduled Principal payments	37,661,642.91	37,016,433.80
Repurchases* principal	3,359,291.49	3,623,682.73
Repurchases* number of contracts	964	786
Total principal collections	41,020,934.40	40,640,116.53
Total interest collections	4,995,409.65	4,996,271.58
Unpaid Interest	17,700.26	16,438.39
Defaulted Amounts	19,626.01	764.16
Recoveries	0.00	0.00
Additional Lease Receivables amount	41,022,904.82	40,624,438.35
End of Period	863,899,985.34	863,899,940.67
Current repurchase rate (annualised)	4.57%	4.92%

Repurchases include all contracts repurchased due to early terminations or financial changes



7. Replenishment Fund / Reserves

Replenishment Fund		in EUR
Outstanding replenishment fund beginning of period		59.33
Interest on replenishment fund - previous period		0.00
Additional Lease Receivables		41,022,904.82
Outstanding replenishment fund end of period		14.66
Cash Reserve	in %	in EUR
Cash Reserve Outstanding cash reserve beginning of period	in %	in EUR 9,502,900.00
	in %	
Outstanding cash reserve beginning of period	in %	9,502,900.00



Reporting Date:Apr 11, 2024Payment Date:Apr 22, 2024Period No.:5Monthly Period:Mar, 2024Interest Period:Mar 20, 2024 to Apr 22, 2024= 33 days

7. Replenishment Fund / Reserves (Cont')

Additional Reserves Triggers*										
Reserves	Current ratio	Trigger		Required Rating BMW AG						
				Fitch	S&P	Moody's	DBRS			
Commingling Reserve	N/A	N/A	Long Term Short Term	BBB F2	N/A N/A	Baa1 P-2	BBB low N/A	no		
Servicing Reserve	N/A	N/A	Long Term	BBB	N/A	Baa1	BBB low	no		

Additional Reserves	in EUR
Outstanding Commingling Reserve end of period	0.00
Outstanding Servicing Reserve end of period	0.00

* Breach of this trigger in conjunction with any other event as set out in the Servicing Agreement and/or the Lease Receivables Purchase Agreement will oblige BMW Bank GmbH to post additional cash collateral or change the sweep frequency (from the collections account to the issuer account) from monthly to daily.

The Reserves will be adjusted on a monthly basis and shall be deposited in the Issuer Account and exclusively reserved to cover risks.



8. Performance Data

Aggregate outstanding notes balance

eginning of period in EUR nd of period in EUR	863,900,000.00 863,900,000.00
Ratios	in EUR
31- 60 days past due	
31- 60 days past due period before previous period	493,425.46
31- 60 days past due previous period	695,082.12
31- 60 days past due current period	815,650.64
61- 90 days past due	
61-90 days past due period before previous period	730,436.26

Performance data		
61-90 days past due current period	514,514.27	0.06
61-90 days past due previous period	438,963.74	0.05
61-90 days past due period before previous period	730,436.26	0.08

Number of contracts being 31 - 60 days delinquent	59	
Number of contracts being 61 - 90 days delinquent	36	
Balance in EUR of contracts being 31 - 60 days delinquent	815,650.64	
Balance in EUR of contracts being 61 - 90 days delinquent	514,514.27	
Defaulted amounts in EUR	19,626.01	
Cumulative defaulted amounts in EUR	20,390.17	
Recoveries in EUR	0.00	
Cumulative recoveries in EUR	0.00	

in %

0.06 0.08 0.09



Reporting Date:Apr 11, 2024Payment Date:Apr 22, 2024Period No.:5Monthly Period:Mar, 2024Interest Period:Mar 20, 2024 to Apr 22, 2024= 33 days

9. Defaulted Amount & Recovery Amount

Collection Period		Number of Defaulted Agreements in Collection Period	Defaulted Amount in Collection Period	Aggregate Defaulted Amount Since Initial Cut-Off Date	Number of Tolerance Write-Off's*	Tolerance Write-Off Amount*	Aggregate Tolerance Write-Off Amount Since Initial Cut-Off Date *	Purchased Amount of New Receiveables	Aggregate Amount of Purchased Receivables	Cum. Default Ratio (in % of Aggr. Amount of Purch. Rec.)	Recovery	Recovery Total	Recovery Total (in % of Aggr. Defaulted Amount)
Oct - 23	1	0	n/a	n/a	n/a	n/a	n/a	863,899,907.09	863,899,907.09	n/a	n/a	n/a	n/a
Nov - 23	2	0	0.00	0.00	0	0.00	0.00	25,083,927.35	888,983,834.44	0.00%	0.00	0.00	0.00%
Dec - 23	3	0	0.00	0.00	0	0.00	0.00	26,205,763.97	915,189,598.41	0.00%	0.00	0.00	0.00%
Jan - 24	4	0	0.00	0.00	0	0.00	0.00	63,155,059.17	978,344,657.58	0.00%	0.00	0.00	0.00%
Feb - 24	5	26	764.16	764.16	24	141.93	141.93	40,624,438.35	1,018,969,095.93	0.00%	0.00	0.00	0.00%
Mar - 24	6	21	19,626.01	20,390.17	15	0.15	142.08	41,022,904.82	1,059,992,000.75	0.00%	0.00	0.00	0.00%

* tolerance write-off amount <=10 EUR



Reporting Date:Apr 11, 2024Payment Date:Apr 22, 2024Period No.:5Monthly Period:Mar, 2024Interest Period:Mar 20, 2024 to Apr 22, 2024= 33 days

9a. Defaulted Amount & Recovery Amount - Lease Level Data*

	Month / Year of Default	Month / Year of Lease Origination	Discounted Lease Balance (Initial)	Discounted Lease Balance at Default **	Recovery (Current Period)	Recovery Total	Discounted Lease Balance End of Period	Net Loss in %	Vehicle Type (New / Used)	Vehicle Class	Customer Type	Out of Deal (Month / Year)
1	Mar - 24	Mar - 23	17,977.66	16,870.14	0.00	0.00	16,870.14	93.84%	New	1 Series	Private Individual	

*Applicable only if leases have defaulted. Does not include defaulted amounts less than 10 EUR.

**This amount mostly includes proceeds from vehicle sale.



Bavarian Sky S.A., Compartment German Auto Leases 8

Monthly Investor Report

Reporting Date:Apr 11, 2024Payment Date:Apr 22, 2024Period No.:5Monthly Period:Mar, 2024Interest Period:Mar 20, 2024 to Apr 22, 2024= 33 days

9b. Defaulted Amount & Recovery Amount - Lease Level Data* (Out of Deal)

	Month / Year of Default	Month / Year of Lease Origination	Discounted Lease Balance (Initial)	Discounted Lease Balance at Default **	Recovery (Current Period)	Recovery Total	Discounted Lease Balance End of Period	Net Loss in %	Vehicle Type (New / Used)	Vehicle Class	Customer Type	Out of Deal (Month / Year)

* Applicable only if leases have defaulted. Does not include defaulted amounts less than 10 EUR.

 $\space{1.5}$ ** This amount mostly includes proceeds from vehicle sale.

*** Only contracts of the current reporting period and the previous period are displayed.



10. Outstanding Notes Balance

Reporting Date:Apr 11, 2024Payment Date:Apr 22, 2024Period No.:5Monthly Period:Mar, 2024Interest Period:Mar 20, 2024 to Apr 22, 2024= 33 days

1. Note Balance	All Notes	Class A		Class B
Initial Note Information				
ISIN code		XS27016589	37	XS2701659158
Currency		EUR		EUR
Legal final maturity		Nov 2031		Nov 2031
Rating (Fitch Moody's S&P DBRS)		AAA Aaa N/A	I AAA	N/A N/A N/A N/A
Initial notes aggregate principal outstanding balance	863,900,000.00	800,000,000	0.00	63,900,000.00
Nominal amount per note (in EUR)		100,000.0	0	100,000.00
Initial number of notes per class (in EUR)		8,000		639
Current Note Information				
Notes aggregate principal outstanding balance - BoP (in EUR)	863,900,000.00	800,000,000	0.00	63,900,000.00
Available distribution amount (in EUR)	56,052,301.47			
Additional purchase price	41,022,904.82			
Redemption per class (in EUR)		0.00		0.00
Redemption per note (in EUR)		0.00		0.00
Notes aggregate principal outstanding balance - EoP (in EUR)	863,900,000.00	800,000,000	.00	63,900,000.00
Current pool factor	, , ,	1.00		1.00
2. Payments to Investor per Note		Class A		Class B
Interest Type		Floating Ra	te	Fixed Rate
Reference Rate		1M_EURIBO	DR	NONE
Actual Interest Rate		3.855%		NONE
Spread		0.450%		0.00%
Coupon		4.305%		3.00%
Day count fraction		Actual/360)	Actual/360
Interest days		33 days		33 days
Principal outstanding per note in EUR - BoP		100,000.0	0	100,000.00
Principal repayment per note in EUR		0.00		0.00
Principal outstanding per note in EUR - EoP		100,000.0	0	100,000.00
Interest payment per Note in EUR		394.63		275.00
3.Credit Enhancement	Initial Period	Initial CE	Current Period	Current CE
Class A	800,000,000.00	8.50%	800,000,000.00	8.50%
Class B	63,900,000.00	1.10%	63,900,000.00	1.10%
Cash Reserve (+ Overcollateralisation)	9,502,900.00	-	9,502,900.00	-

BMW Bank GmbH complies with the retention requirement of a material net economic interest in accordance with article 6 of the Securitisation Regulation. A minimum of 5.0% of the net economic interest will be retained on an ongoing basis in form of retention of the Class B Notes and Subordinated Loan.



10. Outstanding Notes Balance (Cont')

Clean-up Call Option

If the current aggregate discounted outstanding lease balance is less than 10.00% of the initial aggregate discounted outstanding lease balance on the issue date or if all outstanding Class A notes are repaid in full, the seller will have the option under the lease receivables purchase agreement to demand from the issuer the resale of all outstanding purchased lease receivables.

Current aggregate discounted outstanding lease balance at end of period

Clean-up option exercisable

Reporting Date:Apr 11, 2024Payment Date:Apr 22, 2024Period No.:5Monthly Period:Mar, 2024Interest Period:Mar 20, 2024 to Apr 22, 2024= 33 days

863,899,985.34 No



11. Initial Aggregate Lease Balance

Initial Portfolio

Group in EUR		Initial Aggregate Lease	Initial Aggregate Lease	Number of	Number of
		Balance in EUR	Balance in %	Contracts	Contracts in %
0,00 - 5.000,00		6,773,623.67	0.45%	1,861	2.69%
5.000,01 - 10.000,00		69,970,722.03	4.68%	8,866	12.82%
10.000,01 - 15.000,00	1	161,132,783.05	10.77%	12,853	18.58%
15.000,01 - 20.000,00		212,971,098.28	14.24%	12,199	17.64%
20.000,01 - 25.000,00		242,297,131.62	16.20%	10,811	15.63%
25.000,01 - 30.000,00		229,430,140.60	15.34%	8,388	12.13%
30.000,01 - 35.000,00		181,836,580.73	12.15%	5,631	8.14%
35.000,01 - 40.000,00		127,563,075.08	8.53%	3,423	4.95%
40.000,01 - 45.000,00		78,376,366.60	5.24%	1,855	2.68%
45.000,01 - 50.000,00		55,176,068.55	3.69%	1,167	1.69%
50.000,01 - 55.000,00		37,923,374.47	2.53%	725	1.05%
55.000,01 - 60.000,00		28,788,626.88	1.92%	502	0.73%
> 60.000,00		63,803,333.69	4.26%	887	1.28%
Total		1,496,042,925.25	100.00%	69,168	100.00%
WA:	21,629.12				
MIN :	598.40				
MAX:	128,841.60				



11. Initial Aggregate Lease Balance (Cont')

Current Portfolio:

Group in EUR	Initial Aggregate Lease Balance in EUR	Initial Aggregate Lease Balance in %		Number of Contracts in %
	Dalalice III EUR	Daidlice III %	Contracts	Contracts in %
0,00 - 5.000,00	7,848,064.83	0.46%	2,137	2.69%
5.000,01 - 10.000,00	82,055,526.15	4.76%	10,383	13.08%
10.000,01 - 15.000,00	185,054,139.55	10.75%	14,788	18.63%
15.000,01 - 20.000,00	241,250,791.66	14.01%	13,822	17.41%
20.000,01 - 25.000,00	271,776,858.03	15.78%	12,125	15.27%
25.000,01 - 30.000,00	262,311,617.33	15.23%	9,588	12.08%
30.000,01 - 35.000,00	210,184,349.84	12.20%	6,510	8.20%
35.000,01 - 40.000,00	147,656,970.60	8.57%	3,962	4.99%
40.000,01 - 45.000,00	91,891,182.97	5.34%	2,175	2.74%
45.000,01 - 50.000,00	63,126,470.53	3.67%	1,336	1.68%
50.000,01 - 55.000,00	45,819,781.67	2.66%	876	1.10%
55.000,01 - 60.000,00	34,064,130.21	1.98%	594	0.75%
> 60.000,00	79,126,707.90	4.59%	1,100	1.39%
Total	1,722,166,591.27	100.00	79,396	100.00%

 WA:
 21,690.85

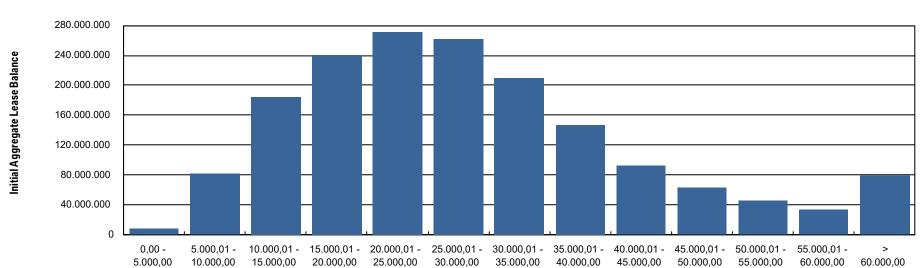
 MIN:
 312.83

 MAX:
 142,112.64



11.a Initial Aggregate Lease Balance (Graph)

Current Portfolio:



Group in EUR

Reporting Date:

Payment Date:

Monthly Period:

Interest Period:

Period No.:

Apr 11, 2024

Apr 22, 2024

Mar 20, 2024 to Apr 22, 2024

Mar, 2024

= 33 days

5



12. Aggregate Discounted Lease Balance

Initial Portfolio

Group in EUR	Current Aggregate Discounted Lease Balance in EUR	Current Aggregate Discounted Lease Balance in %	Number of Contracts	Number of Contracts in %
0,00 - 5.000,00	46,674,779.95	5.40%	16,954	24.51%
5.000,01 - 10.000,00	127,520,577.04	14.76%	17,096	24.72%
10.000,01 - 15.000,00	158,456,993.15	18.34%	12,846	18.57%
15.000,01 - 20.000,00	158,092,203.62	18.30%	9,112	13.17%
20.000,01 - 25.000,00	137,155,627.04	15.88%	6,155	8.90%
25.000,01 - 30.000,00	89,444,822.92	10.35%	3,293	4.76%
30.000,01 - 35.000,00	49,733,312.30	5.76%	1,548	2.24%
35.000,01 - 40.000,00	33,056,327.57	3.83%	885	1.28%
40.000,01 - 45.000,00	21,492,241.68	2.49%	508	0.73%
45.000,01 - 50.000,00	14,069,948.07	1.63%	298	0.43%
50.000,01 - 55.000,00	10,260,239.31	1.19%	197	0.28%
55.000,01 - 60.000,00	5,952,387.20	0.69%	104	0.15%
> 60.000,00	11,990,447.24	1.39%	172	0.25%
Total	863,899,907.09	100.00%	69,168	100.00%

 WA:
 12,489.88

 MIN:
 125.61

 MAX:
 107,883.30



12. Aggregate Discounted Lease Balance (Cont')

Current Portfolio:

Group in EUR	Current Aggregate Discounted Lease Balance in EUR	Current Aggregate Discounted Lease Balance in %	Contracts	Number of Contracts in %
0,00 - 5.000,00	51,399,611.16	5.95%	23,633	29.77%
5.000,01 - 10.000,00	152,062,933.29	17.60%	20,459	25.77%
10.000,01 - 15.000,00	177,679,126.84	20.57%	14,399	18.14%
15.000,01 - 20.000,00	167,467,541.84	19.39%	9,673	12.18%
20.000,01 - 25.000,00	123,427,419.29	14.29%	5,552	6.99%
25.000,01 - 30.000,00	70,105,296.59	8.11%	2,582	3.25%
30.000,01 - 35.000,00	41,732,811.64	4.83%	1,294	1.63%
35.000,01 - 40.000,00	27,567,510.06	3.19%	741	0.93%
40.000,01 - 45.000,00	18,532,242.57	2.15%	438	0.55%
45.000,01 - 50.000,00	12,882,541.54	1.49%	273	0.34%
50.000,01 - 55.000,00	7,749,947.20	0.90%	148	0.19%
55.000,01 - 60.000,00	5,104,502.70	0.59%	89	0.11%
> 60.000,00	8,188,500.62	0.95%	115	0.14%
Total	863,899,985.34	100.00%	79,396	100.00%

WA:	10,880.90
MIN :	0.00
MAX:	109,540.58

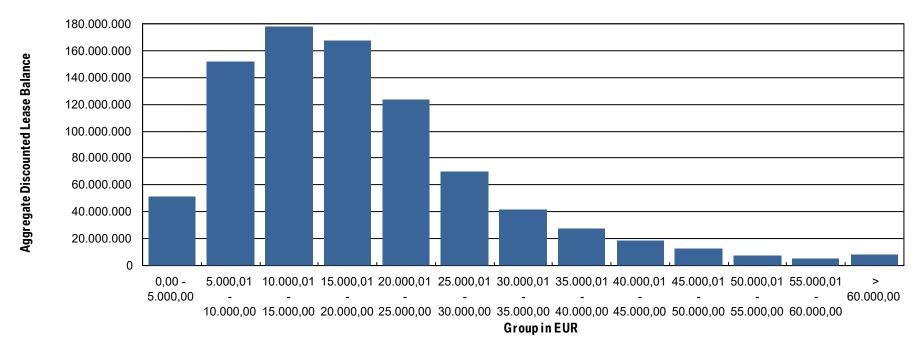


Reporting Date:Apr 11, 2024Payment Date:Apr 22, 2024Period No.:5Monthly Period:Mar, 2024Interest Period:Mar 20, 2024 to Apr 22, 2024= 33 days

Bavarian Sky S.A., Compartment German Auto Leases 8 Monthly Investor Report

12.a Aggregate Discounted Lease Balance (Graph)

Current Portfolio:





<u>13. Lessee Concentration</u>

Current Portfolio:

Lessee	Current Aggregate Discounted Lease	Current Aggregate Discounted Lease	Number of Contracts	Number of Contracts in %
	Balance in EUR	Balance in %		
1	563,196.55	0.07%	45	0.06%
2	472,766.76	0.07%	45 34	0.00%
3	472,786.78	0.05%	57	0.04%
3		0.05%	94	0.07%
4 5	403,372.81 378,520.26	0.05%	94 40	0.12%
6		0.04%	25	0.03%
0	327,553.73 321,651.49	0.04%	45	0.03%
7		0.03%	36	0.00%
8 9	290,400.23	0.03%	35	0.04%
10	284,706.75	0.03%	25	0.04%
10	264,672.48			
	257,831.54	0.03%	12	0.01%
12	251,725.92	0.03%	18	0.02%
13	245,173.83	0.03%	48	0.06%
14	242,610.87	0.03%	26	0.03%
15	239,532.41	0.03%	4	0.00%
16	224,441.37	0.03%	24	0.03%
17	221,118.11	0.03%	18	0.02%
18	217,501.99	0.03%	16	0.02%
19	208,742.03	0.02%	13	0.02%
20	207,101.60	0.02%	9	0.01%
Total	6,048,489.08	0.70%	624	0.78%
Total Portfolio Balance :	863,899,985.34			



14. Geographical Distribution

Initial Portfolio

Group in Region	Current Aggregate Discounted Lease Balance in EUR	Discounted Lease	Contracts	Number of Contracts in %
Post Code Area 0	36,018,113.74	4.17%	2,657	3.84%
Post Code Area 1	45,841,541.04	5.31%	3,632	5.25%
Post Code Area 2	81,074,031.66	9.38%	6,357	9.19%
Post Code Area 3	71,792,602.99	8.31%	5,593	8.09%
Post Code Area 4	116,649,602.83	13.50%	9,332	13.49%
Post Code Area 5	96,671,425.90	11.19%	7,957	11.50%
Post Code Area 6	99,531,416.07	11.52%	8,270	11.96%
Post Code Area 7	107,327,218.75	12.42%	8,700	12.58%
Post Code Area 8	127,910,577.72	14.81%	10,233	14.79%
Post Code Area 9	81,083,376.39	9.39%	6,437	9.31%
Total	863,899,907.09	100.00%	69,168	100.00%



14. Geographical Distribution (Cont')

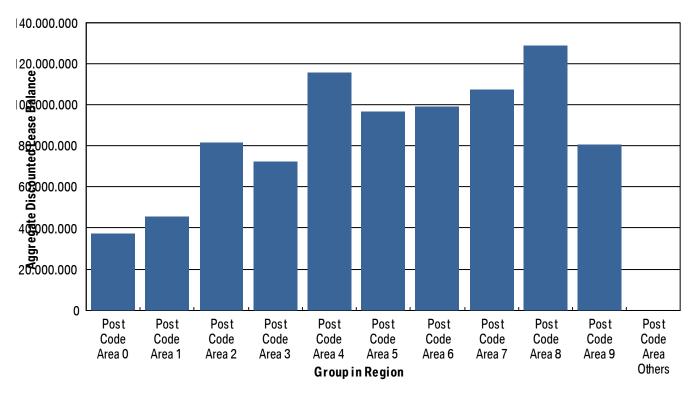
Current Portfolio:

Group in Region	Current Aggregate Discounted Lease Balance in EUR	Current Aggregate Discounted Lease Balance in %	Number of Contracts	Number of Contracts in %
Post Code Area 0	37,239,053.41	4.31%	3,099	3.90%
Post Code Area 1	45,559,930.68	5.27%	4,120	5.19%
Post Code Area 2	81,520,054.19	9.44%	7,371	9.28%
Post Code Area 3	72,425,694.29	8.38%	6,510	8.20%
Post Code Area 4	115,330,442.09	13.35%	10,587	13.33%
Post Code Area 5	96,356,952.73	11.15%	9,120	11.49%
Post Code Area 6	99,213,889.61	11.48%	9,434	11.88%
Post Code Area 7	107,403,022.29	12.43%	9,976	12.56%
Post Code Area 8	128,431,886.80	14.87%	11,813	14.88%
Post Code Area 9	80,360,464.93	9.30%	7,362	9.27%
Post Code Area Others	58,594.32	0.01%	4	0.01%
Total	863,899,985.34	100.00%	79,396	100.00%



14.a Geographical Distribution (Graph)

Current Portfolio:







Reporting Date:Apr 11, 2024Payment Date:Apr 22, 2024Period No.:5Monthly Period:Mar, 2024Interest Period:Mar 20, 2024 to Apr 22, 2024= 33 days

15. Object Type

Initial Portfolio

Vehicle Type *	Current Aggregate Discounted Lease Balance in EUR	Discounted Lease	Contracts	
New	855,733,209.31	99.05%	68,539	99.09%
Used	8,166,697.78	0.95%	629	0.91%
Total	863,899,907.09	100.00%	69,168	100.00%

*New Car: include, for the avoidance of doubt, demonstration cars.

Customer Type **	Current Aggregate Discounted Lease Balance in EUR	Discounted Lease	Contracts	
Commercial	650,297,348.55	75.27%	46,202	66.80%
Private Individual	213,602,558.54	24.73%	22,966	33.20%
Total	863,899,907.09	100.00%	69,168	100.00%

** Private: include, for the avoidance of doubt, self-employed individuals.



Reporting Date:Apr 11, 2024Payment Date:Apr 22, 2024Period No.:5Monthly Period:Mar, 2024Interest Period:Mar 20, 2024 to Apr 22, 2024= 33 days

15. Object Type (Cont')

Current Portfolio

Vehicle Type *	Current Aggregate Discounted Lease Balance in EUR	Discounted Lease	Contracts	
New	854,732,758.64	98.94%	78,551	98.94%
Used	9,167,226.70	1.06%	845	1.06%
Total	863,899,985.34	100.00%	79,396	100.00%

*New Car: include, for the avoidance of doubt, demonstration cars.

Customer Type **	Current Aggregate Discounted Lease Balance in EUR	Discounted Lease	Contracts	Number of Contracts in %
Commercial Private Individual	638,840,541.04 225,059,444.30	73.95% 26.05%	,	65.63% 34.37%
Total	863,899,985.34	100.00%	79,396	100.00%

** Private: include, for the avoidance of doubt, self-employed individuals.



Reporting Date:Apr 11, 2024Payment Date:Apr 22, 2024Period No.:5Monthly Period:Mar, 2024Interest Period:Mar 20, 2024 to Apr 22, 2024= 33 days

<u>16. Fuel Type</u>

Current Portfolio

Fuel Type	Current Aggregate Discounted Lease Balance in EUR	Discounted Lease	Contracts	
В	309,797,972.15	35.86%	31,650	39.86%
D	241,776,993.74	27.99%	19,896	25.06%
E	138,139,154.34	15.99%	11,245	14.16%
Х	144,747,114.26	16.76%	13,010	16.39%
Υ	29,438,750.85	3.41%	3,595	4.53%
Total	863,899,985.34	100.00%	79,396	100.00%

B = Petrol; D = Diesel; E = Electric; G = LPG, H = Hydrogen; M = Methane; T = Ethanol; X = Hybrid-Petrol; Y = Hybrid-Diesel; Z = Hydrogen-Electric; U = Undefined.



Reporting Date:Apr 11, 2024Payment Date:Apr 22, 2024Period No.:5Monthly Period:Mar, 2024Interest Period:Mar 20, 2024 to Apr 22, 2024= 33 days

17. Delinquencies

Initial Portfolio

Days Past Due	Current Aggregate Discounted Lease Balance in EUR	Current Aggregate Discounted Lease Balance in %	Contracts	Number of Contracts in %
1 - 30	0.00	0.00%	0	0.00%
31 - 60	0.00	0.00%	0	0.00%
61 - 90	0.00	0.00%	0	0.00%
91 - 120	0.00	0.00%	0	0.00%
> 120	0.00	0.00%	0	0.00%
Total	0.00	0.00%	0	0.00%

Current Portfolio

Days Past Due	Current Aggregate Discounted Lease Balance in EUR	Discounted Lease	Contracts	Number of Contracts %
1 - 30	1,568,855.23	0.18%	150	0.19%
31 - 60	815,650.64	0.09%	59	0.07%
61 - 90	514,514.27	0.06%	36	0.05%
91 - 120	361,474.78	0.04%	31	0.04%
> 120	593,378.72	0.07%	32	0.04%
Total	3,853,873.64	0.45%	308	0.39%



17.a Delinquency Analysis

Monthly Period	Performing in EUR	Delinquencies			
		31-60 Days Past Due in EUR	61-90 Days Past Due in EUR	91-120 Days Past Due in EUR	>120 Days Past Due in EUR
Nov - 23	863,899,995.09	0.00	0.00	0.00	0.00
Dec - 23	862,809,630.87	1,090,313.85	0.00	0.00	0.00
Jan - 24	862,676,082.90	493,425.46	730,436.26	0.00	0.00
Feb - 24	862,140,025.48	695,082.12	438,963.74	625,869.33	0.00
Mar - 24	861,614,966.93	815,650.64	514,514.27	361,474.78	593,378.72



9.88

2.00

53.00

18. Seasoning

Initial Portfolio

Group in Months	Current Aggregate Discounted Lease Balance in EUR	Current Aggregate Discounted Lease Balance in %	Contracts	Number of Contracts in %
<= 6	360,365,293.05	41.71%	19,478	28.16%
> 6 - <= 12	263,264,688.11	30.47%	16,804	24.29%
> 12 - <= 24	188,579,674.26	21.83%	18,706	27.04%
> 24 - <= 36	48,218,655.44	5.58%	12,998	18.79%
> 36 - <= 42	2,960,066.87	0.34%	916	1.32%
> 42 - <= 48	468,553.95	0.05%	252	0.36%
> 48 - <= 53	42,975.41	0.00%	14	0.02%
> 53	0.00	0.00%	0	0.00%
Total	863,899,907.09	100.00%	69,168	100.00%

WA: MIN : MAX:



18. Seasoning (Cont')

Current Portfolio

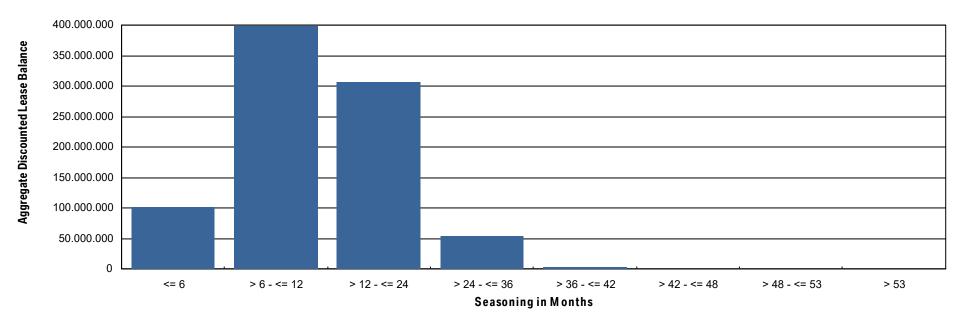
Group in Months	Current Aggregate Discounted Lease Balance in EUR	Current Aggregate Discounted Lease Balance in %	Number of Contracts	Number of Contracts in %
<= 6	101,642,843.24	11.77%	5,927	7.47%
> 6 - <= 12	397,948,672.38	46.06%	25,251	31.80%
> 12 - <= 24	306,105,461.44	35.43%	27,820	35.04%
> 24 - <= 36	54,595,082.09	6.32%	18,249	22.98%
> 36 - <= 42	2,939,230.86	0.34%	1,513	1.91%
> 42 - <= 48	650,731.47	0.08%	593	0.75%
> 48 - <= 53	11,268.60	0.00%	27	0.03%
> 53	6,695.26	0.00%	16	0.02%
Total	863,899,985.34	100.00%	79,396	100.00%

WA:	12.79
MIN :	2.00
MAX:	58.00



18.a Seasoning (Graph)

Current Portfolio





19. Remaining Term

Initial Portfolio

Group in Months	Current Aggregate Discounted Lease Balance in EUR	Current Aggregate Discounted Lease Balance in %	Contracts	Number of Contracts in %
<= 6	12,395,423.48	1.43%	6,045	8.74%
> 6 - <= 12	38,484,253.73	4.45%	9,012	13.03%
> 12 - <= 24	187,204,220.58	21.67%	18,767	27.13%
> 24 - <= 36	437,803,460.28	50.68%	26,345	38.09%
> 36 - <= 42	87,307,598.91	10.11%	4,505	6.51%
> 42 - <= 48	99,278,151.61	11.49%	4,439	6.42%
>48 - <= 53	669,212.96	0.08%	30	0.04%
> 53	757,585.54	0.09%	25	0.04%
Total	863,899,907.09	100.00%	69,168	100.00%

 WA:
 29.42

 MIN :
 3.00

 MAX:
 58.00



19. Remaining Term (Cont')

Current Portfolio

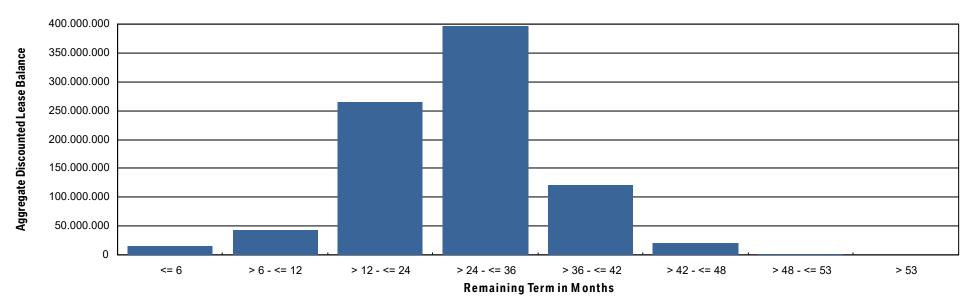
Group in Months	Current Aggregate Discounted Lease Balance in EUR	Current Aggregate Discounted Lease Balance in %	Number of Contracts	Number of Contracts in %
<= 6	14,741,370.64	1.71%	12,310	15.50%
> 6 - <= 12	44,020,980.30	5.10%	9,598	12.09%
>12 - <= 24	265,333,714.91	30.71%	25,202	31.74%
>24 - <= 36	396,002,563.29	45.84%	25,332	31.91%
> 36 - <= 42	121,553,766.45	14.07%	6,038	7.60%
> 42 - <= 48	21,128,978.77	2.45%	876	1.10%
> 48 - <= 53	1,022,925.16	0.12%	37	0.05%
> 53	95,685.82	0.01%	3	0.00%
Total	863,899,985.34	100.00%	79,396	100.00%

WA:	26.77
MIN :	0.00
MAX:	55,00



19.a Remaining Term (Graph)







Reporting Date: Apr 11, 2024 Payment Date: Apr 22, 2024 Period No.: 5 Monthly Period: Mar, 2024 Interest Period: Mar 20, 2024 to Apr 22, 2024 = 33 days

20. Original Term

Initial Portfolio

Group in Months	Current Aggregate Discounted Lease Balance in EUR	Current Aggregate Discounted Lease Balance in %	Contracts	Number of Contracts in %
<= 6	3,271.94	0.00%	2	0.00%
> 6 - <= 12	515,722.27	0.06%	174	0.25%
> 12 - <= 24	15,534,450.99	1.80%	2,265	3.27%
> 24 - <= 36	580,232,528.06	67.16%	50,239	72.63%
> 36 - <= 42	17,388,726.10	2.01%	2,085	3.01%
> 42 - <= 48	248,346,113.08	28.75%	14,297	20.67%
> 48 - <= 53	20,997.95	0.00%	8	0.01%
> 53	1,858,096.70	0.22%	98	0.14%
Total	863,899,907.09	100.00%	69,168	100.00%

WA:	39.30
MIN :	6.00
MAX:	60.00



20. Original Term (Cont')

Current Portfolio

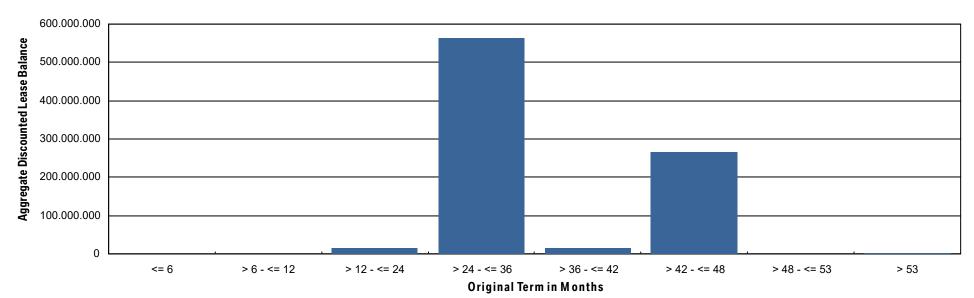
Group in Months	Current Aggregate Discounted Lease Balance in EUR	Current Aggregate Discounted Lease Balance in %	Number of Contracts	Number of Contracts in %
<= 6	2,215.71	0.00%	4	0.01%
> 6 - <= 12	266,447.80	0.03%	197	0.25%
> 12 - <= 24	15,304,643.96	1.77%	2,901	3.65%
> 24 - <= 36	564,141,150.03	65.30%	56,516	71.18%
> 36 - <= 42	15,358,797.68	1.78%	2,759	3.47%
> 42 - <= 48	266,544,668.51	30.85%	16,849	21.22%
> 48 - <= 53	4,242.23	0.00%	27	0.03%
> 53	2,277,819.42	0.26%	143	0.18%
Total	863,899,985.34	100.00%	79,396	100.00%

WA:	39,57
MIN :	6.00
MAX:	60.00



20.a Original Term (Graph)

Current Portfolio







21. Vehicle Class

Initial Portfolio

Group in Vehicle Class	Current Aggregate Discounted Lease Balance in EUR	Current Aggregate Discounted Lease Balance in %	Number of Contracts	Number of Contracts in %
BMW 1 Series	41,054,394.73	4.75%	6,605	9.55%
BMW 2 Series	33,944,649.16	3.93%	3,489	5.04%
BMW 3 Series	113,175,092.82	13.10%	10,718	15.50%
BMW 4 Series	75,947,576.38	8.79%	4,110	5.94%
BMW 5 Series	89,708,623.58	10.38%	5,975	8.64%
BMW 6 Series	1,870,264.84	0.22%	104	0.15%
BMW 7 Series	9,301,577.78	1.08%	361	0.52%
BMW 8 Series	14,922,072.32	1.73%	535	0.77%
BMW Group Others	3,613,527.23	0.42%	254	0.37%
BMW i3 Series	3,894,288.95	0.45%	855	1.24%
BMW i8 Series	16,222.74	0.00%	1	0.00%
BMW iX	20,959,502.34	2.43%	712	1.03%
BMW X1 Series	76,719,928.20	8.88%	6,163	8.91%
BMW X2 Series	12,272,635.08	1.42%	1,382	2.00%
BMW X3 Series	126,058,109.31	14.59%	9,376	13.56%
BMW X4 Series	19,588,338.72	2.27%	1,215	1.76%
BMW X5 Series	99,258,692.70	11.49%	4,688	6.78%
BMW X6 Series	16,815,895.80	1.95%	744	1.08%
BMW X7 Series	16,037,269.05	1.86%	596	0.86%
BMW XM	1,405,320.90	0.16%	19	0.03%
BMW Z4 Series	7,190,009.28	0.83%	616	0.89%
MINI Clubman	6,190,154.99	0.72%	788	1.14%
MINI Hatch	73,955,760.19	8.56%	9,862	14.26%
Total	863,899,907.09	100.00%	69,168	100.00%



21. Vehicle Class (Cont')

Current Portfolio

Group in Vehicle Class	Current Aggregate Discounted Lease Balance in EUR	Current Aggregate Discounted Lease Balance in %	Number of Contracts	Number of Contracts in %
BMW 1 Series	40,979,097.02	4.74%	7,487	9.43%
BMW 2 Series	35,339,420.45	4.09%	4,074	5.13%
BMW 3 Series	108,066,459.66	12.51%	11,763	14.82%
BMW 4 Series	80,151,514.34	9.28%	5,018	6.32%
BMW 5 Series	84,077,233.63	9.73%	6,611	8.33%
BMW 6 Series	1,861,263.59	0.22%	117	0.15%
BMW 7 Series	10,238,416.21	1.19%	426	0.54%
BMW 8 Series	14,217,637.82	1.65%	584	0.74%
BMW Group Others	3,826,158.62	0.44%	292	0.37%
BMW i3 Series	3,562,628.78	0.41%	955	1.20%
BMW i8 Series	63,485.72	0.01%	2	0.00%
BMW iX	21,987,624.48	2.55%	920	1.16%
BMW X1 Series	82,845,466.71	9.59%	7,554	9.51%
BMW X2 Series	11,289,057.59	1.31%	1,521	1.92%
BMW X3 Series	125,101,225.79	14.48%	10,683	13.46%
BMW X4 Series	19,451,639.99	2.25%	1,393	1.75%
BMW X5 Series	97,415,418.47	11.28%	5,214	6.57%
BMW X6 Series	15,739,499.66	1.82%	827	1.04%
BMW X7 Series	16,282,894.95	1.88%	679	0.86%
BMW XM	1,955,977.52	0.23%	29	0.04%
BMW Z4 Series	7,217,648.56	0.84%	705	0.89%
MINI Clubman	6,233,412.09	0.72%	883	1.11%
MINI Hatch	75,996,803.69	8.80%	11,659	14.68%
Total	863,899,985.34	100.00%	79,396	100.00%



Reporting Date:Apr 11, 2024Payment Date:Apr 22, 2024Period No.:5Monthly Period:Mar, 2024Interest Period:Mar 20, 2024 to Apr 22, 2024= 33 days

22. Payment Type

Initial Portfolio

Group in Payment Type	Current Aggregate Discounted Lease Balance in EUR	Discounted Lease	Contracts	
Direct Debit	861,005,445.48	99.66%	68,932	99.66%
Self Payment	2,894,461.61	0.34%	236	0.34%
Total	863,899,907.09	100.00%	69,168	100.00%

Group in Payment Type	Current Aggregate Discounted Lease Balance in EUR	Discounted Lease	Contracts	
Direct Debit	859,201,784.44	99.46%	78,934	99.42%
Self Payment	4,698,200.90	0.54%	462	0.58%
Total	863,899,985.34	100.00%	79,396	100.00%



23. Contracts Per Lessee

Initial Portfolio

Number of Contracts	Current Aggregate Discounted Lease Balance in EUR	Current Aggregate Discounted Lease Balance in %	Contracts	Number of Contracts in %
1	615,338,715.17	71.23%	50,184	72.55%
2 - 4	194,164,326.40	22.48%	14,110	20.40%
5 - 7	30,130,436.56	3.49%	2,570	3.72%
8 - 10	10,248,458.04	1.19%	882	1.28%
>10	14,017,970.92	1.62%	1,422	2.06%
Total	863,899,907.09	100.00%	69,168	100.00%

Current Portfolio

Number of Contracts	Current Aggregate Discounted Lease Balance in EUR	Discounted Lease	Contracts	
1	614,195,603.98	71.10%	57,433	72.34%
2 - 4	191,201,031.36	22.13%	15,929	20.06%
5 - 7	30,909,420.58	3.58%	3,003	3.78%
8 - 10	11,874,694.18	1.37%	1,194	1.50%
>10	15,719,235.24	1.82%	1,837	2.31%
Total	863,899,985.34	100.00%	79,396	100.00%



24. Replenishment Conditions

Current Portfolio

Replenishment Condition	Current Aggregate Discounted Lease Balance in EUR	Current Aggregate Discounted Lease Balance in %	Limit of Aggregate Discounted Lease Balance	Condition met?
Single Borrower Limit	563,196.55	0.07 %	<= 1,000,000.00	yes
Commercial Customer Limit	638,840,541.04	73.95 %	<= 77.00 %	yes





25. Amortisation

Initial Portfolio

Period	Month / Year	Principal Balance in EUR	Period	Mo
0	Oct, 2023	863,899,907.09	5	
1	Nov, 2023	829,606,661.61	6	
2	Dec, 2023	795,113,371.19	7	
3	Jan, 2024	760,736,706.75	8	
4	Feb, 2024	726,824,907.19	9	
5	Mar, 2024	693,451,763.90	10	
6	Apr, 2024	660,785,162.00	11	
7	May, 2024	628,687,865.54	12	
8	June, 2024	597,166,845.83	13	
9	July, 2024	566,274,000.98	14	
10	Aug, 2024	535,918,313.89	15	
11	Sept, 2024	506,043,625.83	16	
12	Oct, 2024	476,754,770.04	17	
13	Nov, 2024	448,053,451.18	18	
14	Dec, 2024	420,026,831.27	19	
15	Jan, 2025	392,511,026.37	20	
16	Feb, 2025	365,458,540.23	21	
17	Mar, 2025	338,970,987.19	22	
18	Apr, 2025	313,198,343.78	23	
19	May, 2025	288,047,726.27	24	
20	June, 2025	263,649,050.69	25	
21	July, 2025	240,044,424.15	26	
22	Aug, 2025	217,307,724.69	27	
23	Sept, 2025	195,563,161.75	28	
24	Oct, 2025	174,845,058.33	29	
25	Nov, 2025	155,409,200.25	30	
26	Dec, 2025	137,625,034.97	31	
27	Jan, 2026	120,962,632.87	32	
28	Feb, 2026	105,137,185.30	33	
29	Mar, 2026	90,359,429.28	34	
30	Apr, 2026	76,932,390.42	35	

Reporting Date:Apr 11, 2024Payment Date:Apr 22, 2024Period No.:5Monthly Period:Mar, 2024Interest Period:Mar 20, 2024 to Apr 22, 2024= 33 days

Period	Month / Year	Principal Balance in EUR	Reduction in EUR
5	Mar, 2024	863,899,985.34	
6	Apr, 2024	824,113,152.50	39,786,832.84
7	May, 2024	785,985,798.49	38,127,354.01
8	June, 2024	748,482,445.17	37,503,353.32
9	July, 2024	711,669,493.34	36,812,951.83
10	Aug, 2024	675,440,974.29	36,228,519.05
11	Sept, 2024	639,731,007.58	35,709,966.71
12	Oct, 2024	604,635,961.78	35,095,045.80
13	Nov, 2024	570,186,724.55	34,449,237.23
14	Dec, 2024	536,470,579.23	33,716,145.32
15	Jan, 2025	503,308,521.71	33,162,057.52
16	Feb, 2025	470,649,343.04	32,659,178.67
17	Mar, 2025	438,596,643.33	32,052,699.71
18	Apr, 2025	407,316,173.14	31,280,470.19
19	May, 2025	376,698,896.96	30,617,276.18
20	June, 2025	346,889,570.43	29,809,326.53
21	July, 2025	317,930,449.35	28,959,121.08
22	Aug, 2025	289,908,296.23	28,022,153.12
23	Sept, 2025	262,963,382.16	26,944,914.07
24	Oct, 2025	237,168,912.32	25,794,469.84
25	Nov, 2025	212,813,646.53	24,355,265.79
26	Dec, 2025	190,329,845.73	22,483,800.80
27	Jan, 2026	169,108,357.76	21,221,487.97
28	Feb, 2026	148,791,639.09	20,316,718.67
29	Mar, 2026	129,600,822.18	19,190,816.91
30	Apr, 2026	111,874,973.50	17,725,848.68
31	May, 2026	95,448,753.05	16,426,220.45
32	June, 2026	80,729,715.86	14,719,037.19
33	July, 2026	68,155,030.31	12,574,685.55
34	Aug, 2026	57,718,605.16	10,436,425.15
35	Sept, 2026	49,046,661.47	8,671,943.69

BMW GROUP



Bavarian Sky S.A., Compartment German Auto Leases 8 Monthly Investor Report

25. Amortisation

Initial Portfolio

Period	Month / Year	Principal Balance in EUR	Peri
31	May, 2026	64,703,804.84	3
32	June, 2026	54,037,382.17	3
33	July, 2026	45,333,428.45	3
34	Aug, 2026	38,570,899.84	3
35	Sept, 2026	33,184,830.91	4
36	Oct, 2026	28,087,021.25	4
37	Nov, 2026	23,368,718.64	4
38	Dec, 2026	19,168,063.56	4
39	Jan, 2027	15,340,340.43	4
40	Feb, 2027	11,764,501.99	4
41	Mar, 2027	8,554,957.67	4
42	Apr, 2027	5,826,149.50	4
43	May, 2027	3,489,795.89	4
44	June, 2027	1,731,257.77	4
45	July, 2027	649,347.03	5
46	Aug, 2027	219,268.75	5
47	Sept, 2027	186,911.83	5
48	Oct, 2027	156,022.77	5
49	Nov, 2027	127,902.28	5
50	Dec, 2027	103,348.24	5
51	Jan, 2028	82,190.19	5
52	Feb, 2028	63,031.08	5
53	Mar, 2028	46,875.82	5
54	Apr, 2028	32,086.27	5
55	May, 2028	19,985.34	6
56	June, 2028	8,683.52	6
57	July, 2028	961.52	6
58	Aug, 2028	0.00	6

Reporting Date:Apr 11, 2024Payment Date:Apr 22, 2024Period No.:5Monthly Period:Mar, 2024Interest Period:Mar 20, 2024 to Apr 22, 2024= 33 days

Period	Month / Year	Principal Balance in EUR	Reduction in EUR
36	Oct, 2026	41,227,476.57	7,819,184.90
37	Nov, 2026	34,393,920.20	6,833,556.37
38	Dec, 2026	28,745,983.84	5,647,936.36
39	Jan, 2027	23,742,718.26	5,003,265.58
40	Feb, 2027	19,057,410.99	4,685,307.27
41	Mar, 2027	14,761,245.29	4,296,165.70
42	Apr, 2027	10,987,758.65	3,773,486.64
43	May, 2027	7,653,067.31	3,334,691.34
44	June, 2027	4,950,384.88	2,702,682.43
45	July, 2027	2,996,364.85	1,954,020.03
46	Aug, 2027	1,767,656.88	1,228,707.97
47	Sept, 2027	1,068,000.89	699,655.99
48	Oct, 2027	588,621.20	479,379.69
49	Nov, 2027	299,541.48	289,079.72
50	Dec, 2027	178,693.55	120,847.93
51	Jan, 2028	126,963.28	51,730.27
52	Feb, 2028	95,776.29	31,186.99
53	Mar, 2028	69,123.05	26,653.24
54	Apr, 2028	46,472.15	22,650.90
55	May, 2028	29,182.34	17,289.81
56	June, 2028	15,176.60	14,005.74
57	July, 2028	5,441.34	9,735.26
58	Aug, 2028	2,454.80	2,986.54
59	Sept, 2028	593.70	1,861.10
60	Oct, 2028	0.00	593.70
61	Nov, 2028	0.00	0.00
62	Dec, 2028	0.00	0.00
63	Jan, 2029	0.00	0.00



Reporting Date:Apr 11, 2024Payment Date:Apr 22, 2024Period No.:5Monthly Period:Mar, 2024Interest Period:Mar 20, 2024 to Apr 22, 2024= 33 days

26. Priority of Payments

All amounts in EUR

Available Distribution Amount	+	56,052,301.47
Taxes	-	0.00
Trustee Payment	-	0.00
Senior Expenses	-	239.33
Swap Net Payment	-	0.00
Class A Interest	-	3,157,040.00
Cash Reserve	-	9,502,900.00
Replenishment Amount	-	41,022,904.82
Class A Principal	-	0.00
Class B Interest	-	175,725.00
Class B Principal	-	0.00
Swap Termination Event	-	0.00
Subordinated Loan Interest	-	51,002.86
Subordinated Loan Principal	-	0.00
Seller	-	2,142,489.46



27. Transaction Costs

Transaction Costs (in EUR)	Class A	Class B	Subordinated Loan	Total
Senior Expenses				239.33
Interest accrued for the Period	3,157,040.00	175,725.00	51,002.86	3,383,767.86
Interest payments for the Period	3,157,040.00	175,725.00	51,002.86	3,383,767.86
Cumulative Interest Payments	14,750,800.00	820,054.26	238,227.67	15,809,081.93
Unpaid Interest for the Period	0.00	0.00	0.00	0.00
Cumulative Unpaid Interest	0.00	0.00	0.00	0.00



28. Ratings

			Fitch	S&P	Moodys	DBRS]
Notes - current ratin	igs						
		Class A	AAA	N/A	Aaa	AAA	
		Class B	N/A	N/A	N/A	N/A	
			Fitch	S&P	Moodys	DBRS	Trigger Breached
Transaction Parties	- current ratings			- •••		- 2•	
	BMW AG	Long Term	N/A	Α	A2	N/A	
		Short Term	N/A	A-1	P-1	N/A	
Issuer Account Bank	The Bank of New York Mellon	Long Term	AA	N/A	Aa1	N/A	no
		Short Term	F1+	N/A	P-1	N/A	no
Swap Counterparty	Skandinaviska Enskilda Banken AB (publ)	Long Term	AA-	N/A	Aa2	Α	no
		Short Term	F1+	N/A	P-1	N/A	no
			Fitch	S&P	Moodys	DBRS	
Transaction Parties	- required ratings						
Issuer Account Bank	The Bank of New York Mellon	Long Term	Α	N/A	A2	Α	
		Short Term	F1	N/A	P-1	N/A	
Swap Counterparty	Skandinaviska Enskilda Banken AB (publ)	Long Term	Α	N/A	A3	Α	
		Short Term	F1	N/A	N/A	N/A	



29. Swap Information

Swap Counterparty	
Swap Counterparty	Skandinaviska Enskilda Banken AB (publ)
Swap Termination Event	No
Swap data	
Swap type	Fixed floating interest rate swap
Notional amount in EUR	800,000,000.00
Fix leg	
Fixed rate	3.485%
Payment in EUR (Bavarian Sky S.A., Compartment German Auto Leases 8 to Skandinaviska Enskilda Banken AB (publ))	2,323,173.33
Floating leg	
Floating rate (Euribor)	3.855%
Payment in EUR (Skandinaviska Enskilda Banken AB (publ) to Bavarian Sky S.A., Compartme	2,827,000.00
Net swap payment (in EUR)	503,826.67
- = from Bavarian Sky S.A., Compartment German Auto Leases 8 to Skandinaviska Enskilda Banken AB (publ) + = from Skandinaviska Enskilda Banken AB (publ) to Bavarian Sky S.A., Compartment German Auto Leases 8)	