









Monthly Investor Report

Index

- 1. Contact Information
- 2. Reporting Contact Details
- 3. Counterparty History
- 4. Overview Dates
- 5. Deal Level Tests & Triggers
- 6. Portfolio Information
- 7. Replenishment Fund / Reserves
- 8. Performance Data
- 9. Defaulted Amount & Recovery Amount
- 9.a Defaulted Amount & Recovery Amount Lease Level Data
- 9.b Defaulted Amount & Recovery Amount Lease Level Data (Out of Deal)
- 10. Outstanding Notes Balance
- 11. Initial Aggregate Lease Balance
- 11.a Initial Aggregate Lease Balance (Graph)
- 12. Aggregate Lease Balance
- 12.a Aggregate Lease Balance (Graph)
- 13. Borrower Concentration
- 14. Geographical Distribution
- 14.a Geographical Distribution (Graph)
- 15. Object Type
- 16. Delinguencies
- 16.a. Delinquency Analysis
- 17. Seasoning
- 17.a Seasoning (Graph)
- 18. Remaining Term
- 18.a Remaining Term (Graph)
- 19. Original Term
- 19.a Original Term (Graph)
- 20. Vehicle Class
- 21. Payment Type
- 22. Contracts per Customer
- 23. Replenishment Conditions
- 24. Amortisation
- 25. Priority of Payments
- 26. Transaction Costs
- 27. Ratings
- 28. Swap Information

Reporting Date: Mar 11, 2024
Payment Date: Mar 20, 2024

Period No.:

Interest Period:

Monthly Period: Feb, 2024

= 29 days

Feb 20, 2024 to Mar 20, 2024









Monthly Investor Report

1. Contact Information

Bavarian Sky S.A. **Issuer:**

Acting in respect of its Compartment German Auto Leases 8

287-289 route d'Arlon L-1150 Luxembourg

Grand Duchy of Luxembourg

Attn.: The Directors

LU-BavarianSky@intertrustgroup.com

+352 26 56 31 71

Corporate Administrator: Intertrust (Luxembourg) S.à r.l.

> 6, Rue Eugène Ruppert L-2453 Luxembourg

Luxembourg

Attn.: BUO - Capital Markets

LU-BavarianSky@intertrustgroup.com

+352 26 44 91

Originator/Servicer: BMW Bank GmbH

> Lilienthalallee 26 80939 Munich Germany

Attn.: ABS Servicing Team abs.bmwgroup@bmw.de

Calculation Agent: The Bank of New York Mellon

160 Queen Victoria Street

EC4V 4AL London **United Kingdom**

Attn.: BNYM Structured Finance Team 8

BNYM.Structured.Finance.Team.8@bnymellon.com

Period No.:

Monthly Period: Feb, 2024

Interest Period: Feb 20, 2024 to Mar 20, 2024



Paying Agent:







Bavarian Sky S.A., Compartment German Auto Leases 8

Monthly Investor Report

1. Contact Information

The Bank of New York Mellon

160 Queen Victoria Street

EC4V 4AL London United Kingdom

Attn.: BNYM Structured Finance Team 8

BNYM.Structured.Finance.Team.8@bnymellon.com

Reporting Date:

Payment Date:

Interest Period:

Period No.: Monthly Period: Mar 11, 2024

Mar 20, 2024

Feb 20, 2024 to Mar 20, 2024

Feb, 2024

= 29 days

Issuer Account Bank: The Bank of New York Mellon

Friedrich-Ebert-Anlage 49, Messeturm

60327 Frankfurt am Main

Germany

Attn.: BNYM Structured Finance Team 8

BNYM.Structured.Finance.Team.8@bnymellon.com

Trustee: BNY MELLON CORPORATE TRUSTEE SERVICES LIMITED

160 Queen Victoria Street

EC4V 4AL London United Kingdom

Attn.: BNYM Structured Finance Team 8

BNYM.Structured.Finance.Team.8@bnymellon.com

Data Trustee: The Bank of New York Mellon

Friedrich-Ebert-Anlage 49, Messeturm

60327 Frankfurt am Main

Germany

Attn.: BNYM Structured Finance Team 8

BNYM.Structured.Finance.Team.8@bnymellon.com









Monthly Investor Report

1. Contact Information

Swap Counterparty:

Skandinaviska Enskilda Banken AB (publ)

Kungsträdgårdsgatan 8 SE-106 40 Stockholm Sweden

docunit@seb.se

Reporting Date: Mar 11, 2024 Payment Date: Mar 20, 2024

Period No.:

Monthly Period: Feb, 2024

Interest Period: Feb 20, 2024 to Mar 20, 2024









2. Reporting Contact Details

Contact for Investor Reporting:

BMW Bank GmbH

Lilienthalallee 26 80939 Munich Germany

Attn.: BMW Bank - ABS Servicing Team

abs.bmwgroup@bmw.de +49-89-382-42480/-53070 Reporting Date: Mar 11, 2024 Payment Date: Mar 20, 2024

Period No.:

Monthly Period: Feb, 2024

Interest Period: Feb 20, 2024 to Mar 20, 2024









3. Counterparty History

Replacement Party to be added if applicable

Reporting Date: Mar 11, 2024 Payment Date: Mar 20, 2024

Period No.:

Monthly Period: Feb, 2024

Interest Period: Feb 20, 2024 to Mar 20, 2024









Monthly Investor Report

Reporting Date: Mar 11, 2024 Payment Date: Mar 20, 2024

Period No.:

Monthly Period: Feb, 2024

Interest Period: Feb 20, 2024 to Mar 20, 2024

= 29 days

4. Overview Dates

Initial Cut-Off Date: Issue Date:	Oct 31, 2023 Nov 20, 2023	Revolving Period End Date (including): Legal Maturity Date:	Nov 20, 2024 Nov 20, 2031
Reporting Date:	Mar 11, 2024		
Investor Reporting Date:	Mar 18, 2024		
Interest Determination Date:	Feb 16, 2024		
Reporting Frequency:	monthly		
Monthly Period No.:	4	(since Issue Date)	
Payment Date:	Mar 20, 2024		
Next Payment Date:	Apr 22, 2024		
Monthly Period:	Feb 01, 2024 unt	til Feb 29, 2024	









Monthly Investor Report

Reporting Date: Mar 11, 2024 Payment Date: Mar 20, 2024

Period No.:

Monthly Period: Feb, 2024

Interest Period: Feb 20, 2024 to Mar 20, 2024

= 29 days

5. Deal Level Tests & Triggers

"Early Amo	rtization Event" means the occurrence of any of the following events during the Revolving Period:	Trigger Value	Actual Value	Trigger Breached
(i)	as at any Cut-Off Date, the Cumulative Gross Loss Ratio exceeds 1.00% for any Payment Date;	1.00%	0.00%	no
(ii)	as at any Payment Date, the 3 Month Rolling Average Delinquency Percentage exceeds 1.5%;	1.50%	0.16%	no
(iii)	if after application of the Available Distribution Amount in accordance with the Pre-Enforcement Priority of Payments, the Excess Collection Amount paid to the Replenishment Ledger under item seventh of the Pre-Enforcement Priority of Payments on any Payment Date (when aggregated with any Additional Purchase Price paid on such Payment Date) would be lower than the Replenishment Available Amount; on two consecutive Cut-Off Dates, the amount standing to the credit of the Replenishment Ledger exceeds 10% of the Initial Aggregate Discounted Outstanding Lease Balance;	yes 10.00%	no 0.00%	no
(v)	the occurrence of an Issuer Event of Default; or	yes	no	no
(vi)	the occurrence of a Servicer Termination Event.	yes	no	no









Monthly Investor Report

Reporting Date: Mar 11, 2024 Payment Date: Mar 20, 2024

Period No.:

Monthly Period: Feb, 2024

Interest Period: Feb 20, 2024 to Mar 20, 2024 = 29 days

6. Portfolio Information

current period prior period

	•	
Outstanding receivables (in EUR)	Aggregate Discounted Lease Balance	Aggregate Discounted Lease Balance
Beginning of period	863,899,944.62	863,899,944.72
Scheduled Principal payments	37,016,433.80	59,642,896.47
Repurchases* principal Repurchases* number of contracts	3,623,682.73 786	3,619,065.73 768
Total principal collections	40,640,116.53	63,261,962.20
Total interest collections	4,996,271.58	4,906,619.09
Unpaid Interest	16,438.39	106,902.93
Defaulted Amounts	764.16	0.00
Recoveries	0.00	0.00
Additional Lease Receivables amount	40,624,438.35	63,155,059.17
End of Period	863,899,940.67	863,899,944.62
Current repurchase rate (annualised)	4.92%	4.91%

Repurchases include all contracts repurchased due to early terminations or financial changes









Monthly Investor Report

7. Replenishment Fund / Reserves

Replenishment Fund	in EUR
Outstanding replenishment fund beginning of period	55.38
Interest on replenishment fund - previous period	0.00
Additional Lease Receivables	40,624,438.35
Outstanding replenishment fund end of period	59.33

Cash Reserve	in % in El
Outstanding cash reserve beginning of period	9,502,900.
Interest on cash reserve - previous period	0.0
Required cash reserve	9,502,900.0
Outstanding cash reserve end of period	9,502,900.0

Reporting Date: Mar 11, 2024 Payment Date: Mar 20, 2024

Period No.:

Monthly Period: Feb, 2024

Interest Period: Feb 20, 2024 to Mar 20, 2024









Reporting Date: Mar 11, 2024 Payment Date: Mar 20, 2024

Period No.:

Monthly Period: Feb, 2024

Interest Period: Feb 20, 2024 to Mar 20, 2024

= 29 days

7. Replenishment Fund / Reserves (Cont')

eserves Current ratio Trigger Required Rating BMW AG					Trigger Breach			
				Fitch	S&P	Moody's	DBRS	
Commingling Reserve	N/A	N/A	Long Term Short Term	BBB F2	N/A N/A	Baa1 P-2	BBB low N/A	no
Servicing Reserve	N/A	N/A	Long Term	BBB	N/A	Baa1	BBB low	no

Additional Reserves	in EUR
Outstanding Commingling Reserve end of period	0.00
Outstanding Servicing Reserve end of period	0.00

^{*} Breach of this trigger in conjunction with any other event as set out in the Servicing Agreement and/or the Lease Receivables Purchase Agreement will oblige BMW Bank GmbH to post additional cash collateral or change the sweep frequency (from the collections account to the issuer account) from monthly to daily.

The Reserves will be adjusted on a monthly basis and shall be deposited in the Issuer Account and exclusively reserved to cover risks.









Monthly Investor Report

Reporting Date: Mar 11, 2024 Payment Date: Mar 20, 2024

Period No.:

Monthly Period: Feb, 2024

Interest Period: Feb 20, 2024 to Mar 20, 2024

= 29 days

8. Performance Data

Aggregate outstanding notes balance

 Beginning of period in EUR
 863,900,000.00

 End of period in EUR
 863,900,000.00

Ratios	in EUR	in %	
31- 60 days past due			
31- 60 days past due period before previous period	1,090,313.85	0.13	
31- 60 days past due previous period	493,425.46	0.06	
31- 60 days past due current period	695,082.12	0.08	
61-90 days past due			
61- 90 days past due period before previous period	0.00	0.00	
61- 90 days past due previous period	730,436.26	0.08	
61- 90 days past due current period	438,963.74	0.05	

Performance data		
Number of contracts being 31 - 60 days delinquent	55	
Number of contracts being 61 - 90 days delinquent	37	
Balance in EUR of contracts being 31 - 60 days delinquent	695,082.12	
Balance in EUR of contracts being 61 - 90 days delinquent	438,963.74	
Defaulted amounts in EUR	764.16	
Cumulative defaulted amounts in EUR	764.16	
Recoveries in EUR	0.00	
Cumulative recoveries in EUR	0.00	









Reporting Date: Mar 11, 2024 Payment Date: Mar 20, 2024

Period No.:

Monthly Period: Feb, 2024

Interest Period: Feb 20, 2024 to Mar 20, 2024

= 29 days

9. Defaulted Amount & Recovery Amount

Collection Period		Number of Defaulted Agreements in Collection Period	Defaulted Amount in Collection Period	Aggregate Defaulted Amount Since Initial Cut-Off Date	Number of Tolerance Write-Off's*	Tolerance Write-Off Amount*	Aggregate Tolerance Write-Off Amount Since Initial Cut-Off Date *	Purchased Amount of New Receiveables	Aggregate Amount of Purchased Receivables	Cum. Default Ratio (in % of Aggr. Amount of Purch. Rec.)	Recovery	Recovery Total	Recovery Total (in % of Aggr. Defaulted Amount)
Oct - 23	1	0	n/a	n/a	n/a	n/a	n/a	863,899,907.09	863,899,907.09	n/a	n/a	n/a	n/a
Nov - 23	2	0	0.00	0.00	0	0.00	0.00	25,083,927.35	888,983,834.44	0.00%	0.00	0.00	0.00%
Dec - 23	3	0	0.00	0.00	0	0.00	0.00	26,205,763.97	915,189,598.41	0.00%	0.00	0.00	0.00%
Jan - 24	4	0	0.00	0.00	0	0.00	0.00	63,155,059.17	978,344,657.58	0.00%	0.00	0.00	0.00%
Feb - 24	5	26	764.16	764.16	24	141.93	141.93	40,624,438.35	1,018,969,095.93	0.00%	0.00	0.00	0.00%

^{*} tolerance write-off amount <=10 EUR









Monthly Investor Report

Reporting Date: Mar 11, 2024 Payment Date: Mar 20, 2024

Period No.:

Monthly Period: Feb, 2024

Interest Period: Feb 20, 2024 to Mar 20, 2024

= 29 days

9a. Defaulted Amount & Recovery Amount - Lease Level Data*

	Month / Year of Default	Month / Year of Lease Origination	Discounted Lease Balance (Initial)	Discounted Lease Balance at Default **	Recovery (Current Period)	Recovery Total	Discounted Lease Balance End of Period	Net Loss in %	Vehicle Type (New / Used)		Customer Type	Out of Deal (Month / Year)	
--	----------------------------	---	--	--	------------------------------	-------------------	--	------------------	------------------------------	--	------------------	-------------------------------	--

^{*}Applicable only if leases have defaulted. Does not include defaulted amounts less than EUR.

^{**}This amount mostly includes proceeds from vehicle sale.









Monthly Investor Report

Reporting Date: Mar 11, 2024 Payment Date: Mar 20, 2024

Period No.:

Monthly Period: Feb, 2024

Interest Period: Feb 20, 2024 to Mar 20, 2024

= 29 days

9b. Defaulted Amount & Recovery Amount - Lease Level Data* (Out of Deal)

	Month / Year of Default	Month / Year of Lease Origination	Discounted Lease Balance (Initial)	Discounted Lease Balance at Default **	Recovery (Current Period)	Recovery Total	Discounted Lease Balance End of Period	Net Loss in %	Vehicle Type (New / Used)	Vehicle Class	Customer Type	Out of Deal (Month / Year)
2	Feb - 24	Jan - 21	1,565.90	280.11	0.00	0.00	280.11	17.89%	New	X3 Series	Commercial	Feb - 24

^{*} Applicable only if leases have defaulted. Does not include defaulted amounts less than 10 EUR.

^{**} This amount mostly includes proceeds from vehicle sale.

^{***} Only contracts of the current reporting period and the previous period are displayed.









Monthly Investor Report

Reporting Date: Mar 11, 2024 Payment Date: Mar 20, 2024

Period No.:

Monthly Period: Feb, 2024 Interest Period: Feb 20, 2024 to Mar 20, 2024

= 29 days

10. Outstanding Notes Balance

1. Note Balance	All Notes	Class A		Class B
Initial Note Information				
ISIN code		XS2701658	937	XS2701659158
Currency		EUR		EUR
Legal final maturity		Nov 203 ²		Nov 2031
Rating (Fitch Moody's S&P DBRS)		AAA I Aaa I N/A	IAAA	N/A N/A N/A N/A
Initial notes aggregate principal outstanding balance	863,900,000.00	800,000,000		63,900,000.00
Nominal amount per note (in EUR)		100,000.0	00	100,000.00
Initial number of notes per class (in EUR)		8,000		639
Current Note Information				
Notes aggregate principal outstanding balance - BoP (in EUR)	863,900,000.00	800,000,000	0.00	63,900,000.00
Available distribution amount (in EUR)	55,337,697.57			
Additional purchase price	40,624,438.35			
Redemption per class (in EUR)		0.00		0.00
Redemption per note (in EUR)		0.00		0.00
Notes aggregate principal outstanding balance - EoP (in EUR)	863,900,000.00	800,000,000	0.00	63,900,000.00
Current pool factor	, ,	1.00		1.00
2. Payments to Investor per Note		Class A		Class B
Interest Type		Floating Ra	ite	Fixed Rate
Reference Rate		1M_EURIB	OR	NONE
Actual Interest Rate		3.881%		NONE
Spread		0.450%		0.00%
Coupon		4.331%		3.00%
Day count fraction		Actual/36	0	Actual/360
Interest days		29 days		29 days
Principal outstanding per note in EUR - BoP		100,000.0	00	100,000.00
Principal repayment per note in EUR		0.00		0.00
Principal outstanding per note in EUR - EoP		100,000.00		100,000.00
Interest payment per Note in EUR		348.89		241.67
3.Credit Enhancement	Initial Period	Initial CE	Current Period	Current CE
Class A	800,000,000.00	8.50%	800,000,000.00	8.50%
Class B	63,900,000.00	1.10%	63,900,000.00	1.10%
Cash Reserve (+ Overcollateralisation)	9,502,900.00	-	9,502,900.00	-

BMW Bank GmbH complies with the retention requirement of a material net economic interest in accordance with article 6 of the Securitisation Regulation. A minimum of 5.0% of the net economic interest will be retained on an ongoing basis in form of retention of the Class B Notes and Subordinated Loan.









Reporting Date: Mar 11, 2024 Payment Date: Mar 20, 2024

Period No.:

Monthly Period: Feb, 2024

Interest Period: Feb 20, 2024 to Mar 20, 2024

= 29 days

10. Outstanding Notes Balance (Cont')

Clean-up Call Option

If the current aggregate discounted outstanding lease balance is less than 10.00% of the initial aggregate discounted outstanding lease balance on the issue date or if all outstanding Class A notes are repaid in full, the seller will have the option under the lease receivables purchase agreement to demand from the issuer the resale of all outstanding purchased lease receivables.

Current aggregate discounted outstanding lease balance at end of period

863,899,940.67

Clean-up option exercisable

No









Reporting Date: Mar 11, 2024 Payment Date: Mar 20, 2024

Period No.:

Monthly Period: Feb, 2024 Interest Period: Feb 20, 20

riod: Feb 20, 2024 to Mar 20, 2024 = 29 days

11. Initial Aggregate Lease Balance

Initial Portfolio

Group in EUR	Initial Aggregate Lease	Initial Aggregate Lease	Number of	Number of
	Balance in EUR	Balance in %	Contracts	Contracts in %
0,00 - 5.000,00	6,773,623.67	0.45%	1,861	2.69%
5.000,01 - 10.000,00	69,970,722.03	4.68%	8,866	12.82%
10.000,01 - 15.000,00	161,132,783.05	10.77%	12,853	18.58%
15.000,01 - 20.000,00	212,971,098.28	14.24%	12,199	17.64%
20.000,01 - 25.000,00	242,297,131.62	16.20%	10,811	15.63%
25.000,01 - 30.000,00	229,430,140.60	15.34%	8,388	12.13%
30.000,01 - 35.000,00	181,836,580.73	12.15%	5,631	8.14%
35.000,01 - 40.000,00	127,563,075.08	8.53%	3,423	4.95%
40.000,01 - 45.000,00	78,376,366.60	5.24%	1,855	2.68%
45.000,01 - 50.000,00	55,176,068.55	3.69%	1,167	1.69%
50.000,01 - 55.000,00	37,923,374.47	2.53%	725	1.05%
55.000,01 - 60.000,00	28,788,626.88	1.92%	502	0.73%
> 60.000,00	63,803,333.69	4.26%	887	1.28%
Total	1,496,042,925.25	100.00%	69,168	100.00%

WA: 21,629.12 MIN: 598.40 MAX: 128,841.60









Monthly Investor Report

Reporting Date: Mar 11, 2024 Payment Date: Mar 20, 2024

Period No.: 4

Monthly Period: Feb, 2024

Interest Period: Feb 20, 2024 to Mar 20, 2024

= 29 days

11. Initial Aggregate Lease Balance (Cont')

Current Portfolio:

Group in EUR	Initial Aggregate Lease	Initial Aggregate Lease		Number of
	Balance in EUR	Balance in %	Contracts	Contracts in %
0,00 - 5.000,00	7,732,958.51	0.46%	2,113	2.71%
5.000,01 - 10.000,00	80,292,111.12	4.76%	10,171	13.06%
10.000,01 - 15.000,00	181,907,944.83	10.79%	14,527	18.65%
15.000,01 - 20.000,00	237,680,400.95	14.10%	13,620	17.49%
20.000,01 - 25.000,00	267,813,698.82	15.89%	11,946	15.34%
25.000,01 - 30.000,00	257,010,840.31	15.25%	9,394	12.06%
30.000,01 - 35.000,00	205,566,382.76	12.20%	6,368	8.18%
35.000,01 - 40.000,00	143,824,586.08	8.53%	3,859	4.95%
40.000,01 - 45.000,00	89,045,802.82	5.28%	2,108	2.71%
45.000,01 - 50.000,00	62,040,945.07	3.68%	1,313	1.69%
50.000,01 - 55.000,00	44,299,406.63	2.63%	847	1.09%
55.000,01 - 60.000,00	33,037,804.17	1.96%	576	0.74%
> 60.000,00	75,375,397.83	4.47%	1,049	1.35%
Total	1,685,628,279.90	100.00	77,891	100.00%

WA: 21,640.86 MIN: 312.83 MAX: 142,112.64









Reporting Date: Mar 11, 2024 Payment Date: Mar 20, 2024

Period No.:

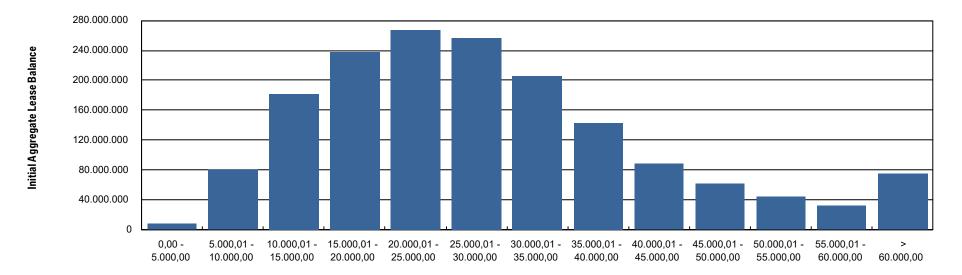
Monthly Period: Feb, 2024

Interest Period: Feb 20, 2024 to Mar 20, 2024

= 29 days

11.a Initial Aggregate Lease Balance (Graph)

Current Portfolio:



Group in EUR









Reporting Date: Mar 11, 2024 Payment Date: Mar 20, 2024

Period No.:

Monthly Period: Feb, 2024

Interest Period: Feb 20, 2024 to Mar 20, 2024

= 29 days

12. Aggregate Discounted Lease Balance

Initial Portfolio

Group in EUR	Current Aggregate Discounted Lease Balance in EUR	Current Aggregate Discounted Lease Balance in %	Number of Contracts	Number of Contracts in %
0,00 - 5.000,00	46,674,779.95	5.40%	16,954	24.51%
5.000,01 - 10.000,00	127,520,577.04	14.76%	17,096	24.72%
10.000,01 - 15.000,00	158,456,993.15	18.34%	12,846	18.57%
15.000,01 - 20.000,00	158,092,203.62	18.30%	9,112	13.17%
20.000,01 - 25.000,00	137,155,627.04	15.88%	6,155	8.90%
25.000,01 - 30.000,00	89,444,822.92	10.35%	3,293	4.76%
30.000,01 - 35.000,00	49,733,312.30	5.76%	1,548	2.24%
35.000,01 - 40.000,00	33,056,327.57	3.83%	885	1.28%
40.000,01 - 45.000,00	21,492,241.68	2.49%	508	0.73%
45.000,01 - 50.000,00	14,069,948.07	1.63%	298	0.43%
50.000,01 - 55.000,00	10,260,239.31	1.19%	197	0.28%
55.000,01 - 60.000,00	5,952,387.20	0.69%	104	0.15%
> 60.000,00	11,990,447.24	1.39%	172	0.25%
Total	863,899,907.09	100.00%	69,168	100.00%

WA: 12,489.88 MIN: 125.61 MAX: 107,883.30









Reporting Date: Mar 11, 2024 Payment Date: Mar 20, 2024

Period No.:

Monthly Period: Feb, 2024

Interest Period: Feb 20, 2024 to Mar 20, 2024

= 29 days

12. Aggregate Discounted Lease Balance (Cont')

Current Portfolio:

Group in EUR	Current Aggregate Discounted Lease Balance in EUR	Current Aggregate Discounted Lease Balance in %	Number of Contracts	Number of Contracts in %
0,00 - 5.000,00	50,486,896.56	5.84%	22,796	29.27%
5.000,01 - 10.000,00	146,924,058.77	17.01%	19,760	25.37%
10.000,01 - 15.000,00	174,335,881.64	20.18%	14,128	18.14%
15.000,01 - 20.000,00	165,816,658.36	19.19%	9,573	12.29%
20.000,01 - 25.000,00	127,173,218.62	14.72%	5,721	7.34%
25.000,01 - 30.000,00	75,313,396.58	8.72%	2,771	3.56%
30.000,01 - 35.000,00	41,706,716.03	4.83%	1,290	1.66%
35.000,01 - 40.000,00	27,999,198.48	3.24%	753	0.97%
40.000,01 - 45.000,00	18,819,673.44	2.18%	446	0.57%
45.000,01 - 50.000,00	13,246,474.36	1.53%	281	0.36%
50.000,01 - 55.000,00	7,922,633.54	0.92%	152	0.20%
55.000,01 - 60.000,00	5,890,975.10	0.68%	103	0.13%
> 60.000,00	8,264,159.19	0.96%	117	0.15%
Total	863,899,940.67	100.00%	77,891	100.00%

WA: 11,091.14 MIN: 0.00 MAX: 111,848.81









Reporting Date: Mar 11, 2024 Payment Date: Mar 20, 2024

Period No.:

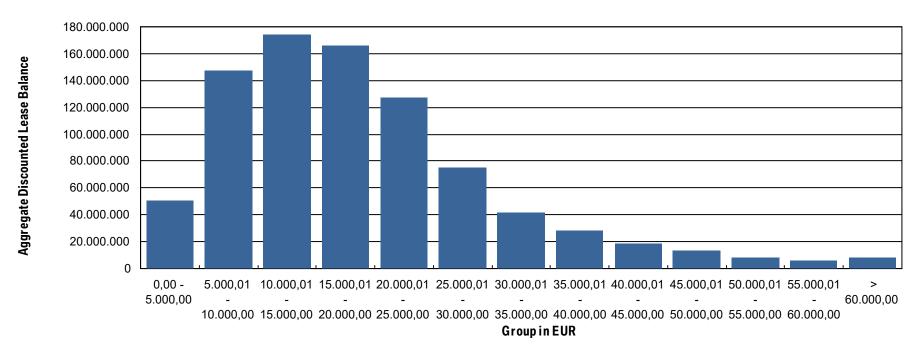
Monthly Period: Feb, 2024

Interest Period: Feb 20, 2024 to Mar 20, 2024

= 29 days

12. a Aggregate Discounted Lease Balance (Graph)

Current Portfolio:











Reporting Date: Mar 11, 2024 Payment Date: Mar 20, 2024

Period No.:

Monthly Period: Feb, 2024

Interest Period: Feb 20, 2024 to Mar 20, 2024

= 29 days

13. Lessee Concentration

Current Portfolio:

Lessee	Current Aggregate Discounted Lease Balance in EUR	Current Aggregate Discounted Lease Balance in %	Number of Contracts	Number of Contracts in %
1	592,437.07	0.07%	45	0.06%
2	439,100.08	0.05%	32	0.04%
3	375,977.28	0.04%	39	0.05%
4	372,437.53	0.04%	53	0.07%
5	342,301.69	0.04%	25	0.03%
6	332,663.20	0.04%	95	0.12%
7	305,514.06	0.04%	36	0.05%
8	300,717.23	0.03%	40	0.05%
9	278,921.35	0.03%	25	0.03%
10	275,860.40	0.03%	40	0.05%
11	247,693.12	0.03%	4	0.01%
12	243,937.45	0.03%	25	0.03%
13	241,925.53	0.03%	11	0.01%
14	236,573.23	0.03%	45	0.06%
15	234,220.95	0.03%	17	0.02%
16	220,174.97	0.03%	23	0.03%
17	218,110.56	0.03%	17	0.02%
18	217,064.16	0.03%	13	0.02%
19	214,485.51	0.02%	31	0.04%
20	213,479.36	0.02%	9	0.01%
Total	5,903,594.73	0.68%	625	0.79%

Total Portfolio Balance: 863,899,940.67









Reporting Date: Mar 11, 2024 Payment Date: Mar 20, 2024

Period No.:

Monthly Period: Feb, 2024

Interest Period: Feb 20, 2024 to Mar 20, 2024

= 29 days

14. Geographical Distribution

Initial Portfolio

Group in Region	Current Aggregate Discounted Lease Balance in EUR	Discounted Lease	Number of Contracts	
Post Code Area 0	36,018,113.74	4.17%	2,657	3.84%
Post Code Area 1	45,841,541.04	5.31%	3,632	5.25%
Post Code Area 2	81,074,031.66	9.38%	6,357	9.19%
Post Code Area 3	71,792,602.99	8.31%	5,593	8.09%
Post Code Area 4	116,649,602.83	13.50%	9,332	13.49%
Post Code Area 5	96,671,425.90	11.19%	7,957	11.50%
Post Code Area 6	99,531,416.07	11.52%	8,270	11.96%
Post Code Area 7	107,327,218.75	12.42%	8,700	12.58%
Post Code Area 8	127,910,577.72	14.81%	10,233	14.79%
Post Code Area 9	81,083,376.39	9.39%	6,437	9.31%
Total	863,899,907.09	100.00%	69,168	100.00%









Reporting Date: Mar 11, 2024 Payment Date: Mar 20, 2024

Period No.:

Monthly Period: Feb, 2024

Interest Period: Feb 20, 2024 to Mar 20, 2024 = 29 days

14. Geographical Distribution (Cont')

Current Portfolio:

Group in Region	Current Aggregate Discounted Lease Balance in EUR	Discounted Lease	Contracts	
Post Code Area 0	37,316,712.78	4.32%	3,034	3.90%
Post Code Area 1	44,928,196.64	5.20%	4,015	5.15%
Post Code Area 2	81,680,323.13	9.45%	7,214	9.26%
Post Code Area 3	71,737,036.51	8.30%	6,331	8.13%
Post Code Area 4	115,084,830.43	13.32%	10,409	13.36%
Post Code Area 5	96,802,074.39	11.21%	8,983	11.53%
Post Code Area 6	99,508,913.27	11.52%	9,289	11.93%
Post Code Area 7	107,509,608.79	12.44%	9,802	12.58%
Post Code Area 8	128,876,414.51	14.92%	11,584	14.87%
Post Code Area 9	80,440,820.44	9.31%	7,229	9.28%
Post Code Area Others	15,009.78	0.00%	1	0.00%
Total	863,899,940.67	100.00%	77,891	100.00%









Reporting Date: Mar 11, 2024 Payment Date: Mar 20, 2024

Period No.:

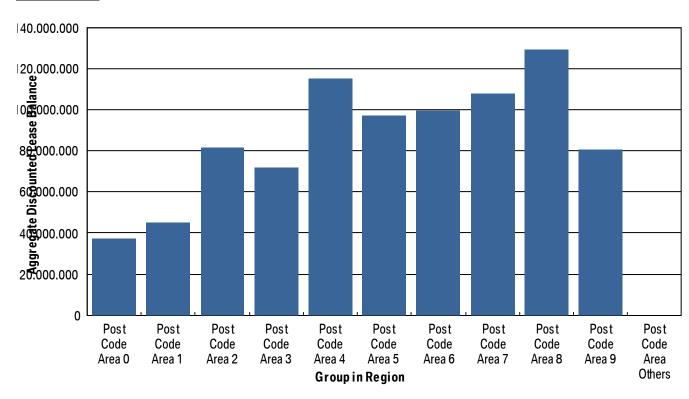
Monthly Period: Feb, 2024

Interest Period: Feb 20, 2024 to Mar 20, 2024

= 29 days

14.a Geographical Distribution (Graph)

Current Portfolio:













Monthly Investor Report

Reporting Date: Mar 11, 2024 Payment Date: Mar 20, 2024

Period No.:

Monthly Period: Feb, 2024

Interest Period: Feb 20, 2024 to Mar 20, 2024

= 29 days

15. Object Type

Initial Portfolio

Vehicle Type *	Current Aggregate Discounted Lease Balance in EUR	Discounted Lease	Contracts	
New	855,733,209.31	99.05%	68,539	99.09%
Used	8,166,697.78	0.95%	629	0.91%
Total	863,899,907.09	100.00%	69,168	100.00%

^{*}New Car: include, for the avoidance of doubt, demonstration cars.

Customer Type **	Current Aggregate Discounted Lease Balance in EUR	Discounted Lease	Contracts	
Commercial	650,297,348.55	75.27%	46,202	66.80%
Private Individual	213,602,558.54	24.73%	22,966	33.20%
Total	863,899,907.09	100.00%	69,168	100.00%

^{**} Private: include, for the avoidance of doubt, self-employed individuals.









Monthly Investor Report

Reporting Date: Mar 11, 2024 Payment Date: Mar 20, 2024

Period No.:

Monthly Period: Feb, 2024

Interest Period: Feb 20, 2024 to Mar 20, 2024

= 29 days

15. Object Type (Cont')

Current Portfolio

Vehicle Type *	Current Aggregate Discounted Lease Balance in EUR	Discounted Lease	Contracts	
New	854,929,034.25	98.96%	77,094	98.98%
Used	8,970,906.42	1.04%	797	1.02%
Total	863,899,940.67	100.00%	77,891	100.00%

^{*}New Car: include, for the avoidance of doubt, demonstration cars.

Customer Type **	Current Aggregate Discounted Lease Balance in EUR	Discounted Lease	Contracts	
Commercial	641,237,421.45	74.23%	51,328	65.90%
Private Individual	222,662,519.22	25.77%	26,563	34.10%
Total	863,899,940.67	100.00%	77,891	100.00%

^{**} Private: include, for the avoidance of doubt, self-employed individuals.









Reporting Date: Mar 11, 2024
Payment Date: Mar 20, 2024

Period No.:

Monthly Period: Feb, 2024

Interest Period: Feb 20, 2024 to Mar 20, 2024

= 29 days

16. Delinquencies

Initial Portfolio

Days Past Due	Current Aggregate Discounted Lease Balance in EUR	Discounted Lease	Contracts	
1 - 30	0.00	0.00%	0	0.00%
31 - 60	0.00	0.00%	0	0.00%
61 - 90	0.00	0.00%	0	0.00%
91 - 120	0.00	0.00%	0	0.00%
>120	0.00	0.00%	0	0.00%
Total	0.00	0.00%	0	0.00%

Current Portfolio

Days Past Due	Current Aggregate Discounted Lease Balance in EUR	Discounted Lease	Contracts	
1 - 30	1,534,485.36	0.18%	120	0.15%
31 - 60	695,082.12	0.08%	55	0.07%
61 - 90	438,963.74	0.05%	37	0.05%
91 - 120	625,869.33	0.07%	36	0.05%
> 120	0.00	0.00%	0	0.00%
Total	3,294,400.55	0.38%	248	0.32%









Reporting Date: Mar 11, 2024 Payment Date: Mar 20, 2024

Period No.:

Monthly Period: Feb, 2024

Interest Period: Feb 20, 2024 to Mar 20, 2024

= 29 days

16. a Delinquency Analysis

Monthly Period	Performing in EUR	Delinquencies			
		31-60 Days Past Due in EUR	61-90 Days Past Due in EUR	91-120 Days Past Due in EUR	>120 Days Past Due in EUR
Nov - 23	863,899,995.09	0.00	0.00	0.00	0.00
Dec - 23	862,809,630.87	1,090,313.85	0.00	0.00	0.00
Jan - 24	862,676,082.90	493,425.46	730,436.26	0.00	0.00
Feb - 24	862,140,025.48	695,082.12	438,963.74	625,869.33	0.00









Monthly Investor Report

Reporting Date: Mar 11, 2024 Payment Date: Mar 20, 2024

Period No.:

Monthly Period: Feb, 2024 Interest Period: Feb 20, 20

Feb 20, 2024 to Mar 20, 2024 = 29 days

17. Seasoning

Initial Portfolio

Group in Months	Current Aggregate Discounted Lease Balance in EUR	Discounted Lease	Number of Contracts	
<= 6	360,365,293.05	41.71%	19,478	28.16%
> 6 - <= 12	263,264,688.11	30.47%	16,804	24.29%
> 12 - <= 24	188,579,674.26	21.83%	18,706	27.04%
> 24 - <= 36	48,218,655.44	5.58%	12,998	18.79%
> 36 - <= 42	2,960,066.87	0.34%	916	1.32%
> 42 - <= 48	468,553.95	0.05%	252	0.36%
> 48 - <= 53	42,975.41	0.00%	14	0.02%
> 53	0.00	0.00%	0	0.00%
Total	863,899,907.09	100.00%	69,168	100.00%

WA: 9.88
MIN: 2.00
MAX: 53.00









Monthly Investor Report

= 29 days

Reporting Date:

Payment Date:

Period No.: Monthly Period:

Feb, 2024 Interest Period: Feb 20, 2024 to Mar 20, 2024

Mar 11, 2024

Mar 20, 2024

17. Seasoning (Cont')

Current Portfolio

Group in Months	Current Aggregate Discounted Lease Balance in EUR	Discounted Lease	Contracts	
<= 6	170,478,472.78	19.73%	9,880	12.68%
> 6 - <= 12	340,914,037.74	39.46%	21,522	27.63%
> 12 - <= 24	293,879,882.24	34.02%	26,499	34.02%
> 24 - <= 36	54,927,722.29	6.36%	17,954	23.05%
> 36 - <= 42	3,021,702.12	0.35%	1,446	1.86%
> 42 - <= 48	657,958.12	0.08%	547	0.70%
> 48 - <= 53	14,702.25	0.00%	33	0.04%
> 53	5,463.13	0.00%	10	0.01%
Total	863,899,940.67	100.00%	77,891	100.00%

WA: 12.28 MIN: 2.00 MAX: 57.00









Reporting Date: Mar 11, 2024 Payment Date: Mar 20, 2024

Period No.:

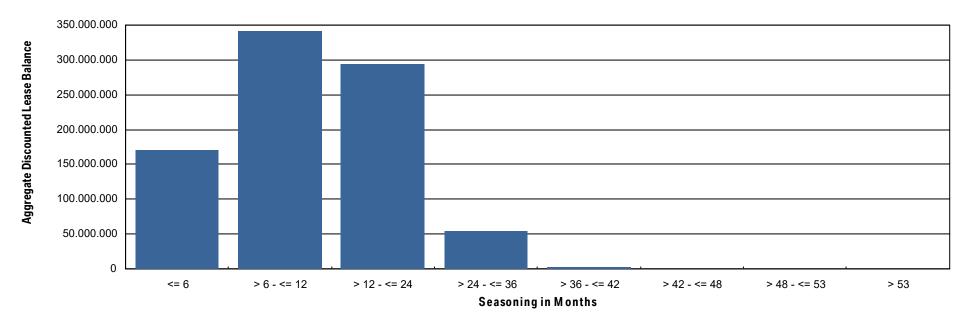
Monthly Period: Feb, 2024

Interest Period: Feb 20, 2024 to Mar 20, 2024

= 29 days

17.Seasoning (Graph)

Current Portfolio











Monthly Investor Report

Reporting Date: Mar 11, 2024 Payment Date: Mar 20, 2024

Period No.:

Monthly Period: Feb, 2024

Interest Period: Feb 20, 2024 to Mar 20, 2024

= 29 days

18. Remaining Term

Initial Portfolio

Group in Months	Current Aggregate Discounted Lease Balance in EUR	Discounted Lease	Contracts	
<= 6	12,395,423.48	1.43%	6,045	8.74%
> 6 - <= 12	38,484,253.73	4.45%	9,012	13.03%
> 12 - <= 24	187,204,220.58	21.67%	18,767	27.13%
> 24 - <= 36	437,803,460.28	50.68%	26,345	38.09%
> 36 - <= 42	87,307,598.91	10.11%	4,505	6.51%
> 42 - <= 48	99,278,151.61	11.49%	4,439	6.42%
> 48 - <= 53	669,212.96	0.08%	30	0.04%
> 53	757,585.54	0.09%	25	0.04%
Total	863,899,907.09	100.00%	69,168	100.00%

WA: 29.42 MIN: 3.00 MAX: 58.00









Monthly Investor Report

Reporting Date: Mar 11, 2024 Payment Date: Mar 20, 2024

Period No.:

Monthly Period: Feb, 2024

Interest Period: Feb 20, 2024 to Mar 20, 2024 = 29 days

18. Remaining Term (Cont')

Current Portfolio

Group in Months	Current Aggregate Discounted Lease Balance in EUR	Discounted Lease	Contracts	
<= 6	14,608,224.26	1.69%	11,597	14.89%
> 6 - <= 12	40,371,945.27	4.67%	9,277	11.91%
> 12 - <= 24	248,803,199.12	28.80%	23,820	30.58%
> 24 - <= 36	403,991,144.42	46.76%	25,576	32.84%
> 36 - <= 42	132,645,103.66	15.35%	6,630	8.51%
> 42 - <= 48	22,252,116.56	2.58%	945	1.21%
> 48 - <= 53	1,048,358.63	0.12%	39	0.05%
> 53	179,848.75	0.02%	7	0.01%
Total	863,899,940.67	100.00%	77,891	100.00%

WA: 27.24 MIN: 0.00 MAX: 56,00









Reporting Date: Mar 11, 2024 Payment Date: Mar 20, 2024

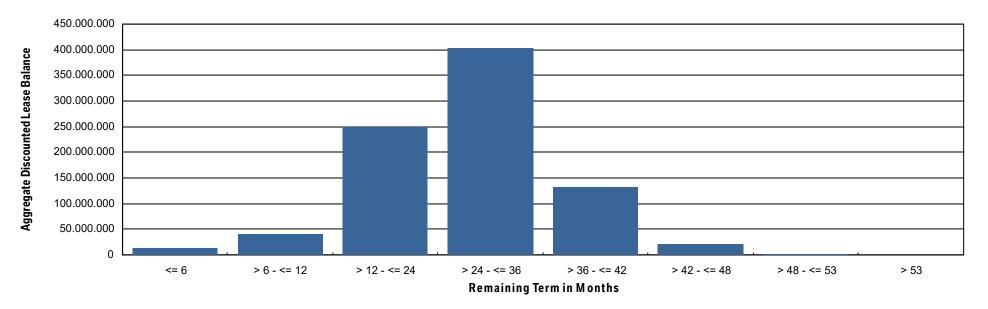
Period No.:

Monthly Period: Feb, 2024

Interest Period: Feb 20, 2024 to Mar 20, 2024

= 29 days

18.a Remaining Term (Graph)











Interest Period: Feb 20, 2024 to Mar 20, 2024

Reporting Date:

Payment Date:

Period No.: Monthly Period:

= 29 days

Feb, 2024

Mar 11, 2024

Mar 20, 2024

19. Original Term

Initial Portfolio

Group in Months	Current Aggregate Discounted Lease Balance in EUR	Discounted Lease	Contracts	
<= 6	3,271.94	0.00%	2	0.00%
> 6 - <= 12	515,722.27	0.06%	174	0.25%
> 12 - <= 24	15,534,450.99	1.80%	2,265	3.27%
> 24 - <= 36	580,232,528.06	67.16%	50,239	72.63%
> 36 - <= 42	17,388,726.10	2.01%	2,085	3.01%
> 42 - <= 48	248,346,113.08	28.75%	14,297	20.67%
> 48 - <= 53	20,997.95	0.00%	8	0.01%
> 53	1,858,096.70	0.22%	98	0.14%
Total	863,899,907.09	100.00%	69,168	100.00%

WA: 39.30 MIN: 6.00 MAX: 60.00









Monthly Investor Report

Payment Date: Mar 20, 2024 Period No.: Monthly Period: Feb, 2024

Reporting Date:

Interest Period: Feb 20, 2024 to Mar 20, 2024

Mar 11, 2024

= 29 days

19. Original Term (Cont')

Current Portfolio

Group in Months	Current Aggregate Discounted Lease Balance in EUR	Discounted Lease	Contracts	
<= 6	1,710.15	0.00%	3	0.00%
> 6 - <= 12	307,048.59	0.04%	205	0.26%
> 12 - <= 24	15,139,467.31	1.75%	2,768	3.55%
> 24 - <= 36	567,248,620.77	65.66%	55,761	71.59%
> 36 - <= 42	15,715,626.84	1.82%	2,589	3.32%
> 42 - <= 48	263,246,670.14	30.47%	16,403	21.06%
> 48 - <= 53	7,321.52	0.00%	26	0.03%
> 53	2,233,475.35	0.26%	136	0.17%
Total	863,899,940.67	100.00%	77,891	100.00%

WA: 39,52 MIN: 6.00 MAX: 60.00









Reporting Date: Mar 11, 2024 Payment Date: Mar 20, 2024

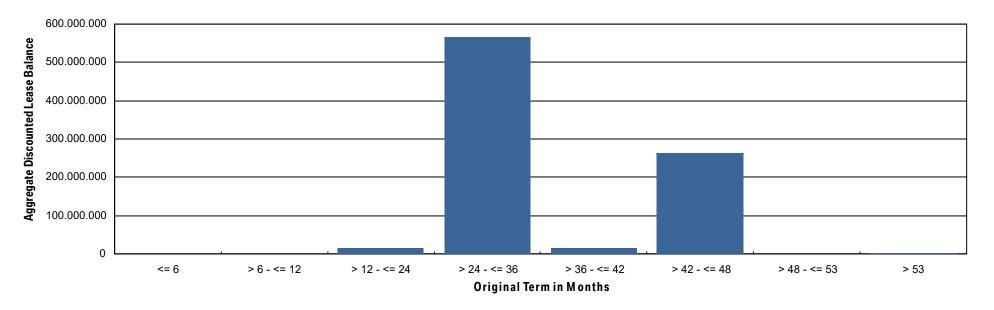
Period No.:

Monthly Period: Feb, 2024

Interest Period: Feb 20, 2024 to Mar 20, 2024

= 29 days

19.a Original Term (Graph)











Reporting Date: Mar 11, 2024 Payment Date: Mar 20, 2024

Period No.:

Monthly Period: Feb, 2024

Interest Period: Feb 20, 2024 to Mar 20, 2024

= 29 days

20. Vehicle Class

Initial Portfolio

Group in Vehicle Class	Current Aggregate Discounted Lease Balance in EUR	Current Aggregate Discounted Lease Balance in %	Number of Contracts	Number of Contracts in %
DMW4 Oxide	44.054.004.70	4.750/	C CO.	0.550/
BMW 1 Series	41,054,394.73	4.75%	6,605	9.55%
BMW 2 Series	33,944,649.16	3.93%	3,489	5.04%
BMW 3 Series	113,175,092.82	13.10%	10,718	15.50%
BMW 4 Series	75,947,576.38	8.79%	4,110	5.94%
BMW 5 Series	89,708,623.58	10.38%	5,975	8.64%
BMW 6 Series	1,870,264.84	0.22%	104	0.15%
BMW 7 Series	9,301,577.78	1.08%	361	0.52%
BMW 8 Series	14,922,072.32	1.73%	535	0.77%
BMW Group Others	3,613,527.23	0.42%	254	0.37%
BMW i3 Series	3,894,288.95	0.45%	855	1.24%
BMW i8 Series	16,222.74	0.00%	1	0.00%
BMW iX	20,959,502.34	2.43%	712	1.03%
BMW X1 Series	76,719,928.20	8.88%	6,163	8.91%
BMW X2 Series	12,272,635.08	1.42%	1,382	2.00%
BMW X3 Series	126,058,109.31	14.59%	9,376	13.56%
BMW X4 Series	19,588,338.72	2.27%	1,215	1.76%
BMW X5 Series	99,258,692.70	11.49%	4,688	6.78%
BMW X6 Series	16,815,895.80	1.95%	744	1.08%
BMW X7 Series	16,037,269.05	1.86%	596	0.86%
BMW XM	1,405,320.90	0.16%	19	0.03%
BMW Z4 Series	7,190,009.28	0.83%	616	0.89%
MINI Clubman	6,190,154.99	0.72%	788	1.14%
MINI Hatch	73,955,760.19	8.56%	9,862	14.26%
Total	863,899,907.09	100.00%	69,168	100.00%









Reporting Date:

Payment Date:

Period No.: Monthly Period:

Interest Period: Feb 20, 2024 to Mar 20, 2024

= 29 days

Feb, 2024

Mar 11, 2024

Mar 20, 2024

20. Vehicle Class (Cont')

Group in Vehicle Class	Current Aggregate Discounted Lease Balance in EUR	Current Aggregate Discounted Lease Balance in %	Contracts	Number of Contracts in %
BMW 1 Series	41,000,148.64	4.75%	7,385	9.48%
BMW 2 Series	35,129,144.63	4.07%	3,984	5.11%
BMW 3 Series	109,266,843.60	12.65%	11,710	15.03%
BMW 4 Series	78,802,386.73	9.12%	4,818	6.19%
BMW 5 Series	85,396,027.00	9.88%	6,547	8.41%
BMW 6 Series	1,937,651.25	0.22%	120	0.15%
BMW 7 Series	10,352,397.35	1.20%	426	0.55%
BMW 8 Series	14,307,138.11	1.66%	581	0.75%
BMW Group Others	3,623,300.95	0.42%	279	0.36%
BMW i3 Series	3,607,126.06	0.42%	950	1.22%
BMW i8 Series	65,474.70	0.01%	2	0.00%
BMW iX	21,576,886.15	2.50%	858	1.10%
BMW X1 Series	81,368,916.03	9.42%	7,294	9.36%
BMW X2 Series	11,564,065.67	1.34%	1,513	1.94%
BMW X3 Series	125,375,076.69	14.51%	10,480	13.45%
BMW X4 Series	19,579,186.11	2.27%	1,366	1.75%
BMW X5 Series	97,696,527.55	11.31%	5,148	6.61%
BMW X6 Series	16,018,150.49	1.85%	815	1.05%
BMW X7 Series	16,056,173.39	1.86%	667	0.86%
BMW XM	1,896,723.90	0.22%	28	0.04%
BMW Z4 Series	7,104,456.95	0.82%	693	0.89%
MINI Clubman	6,282,065.93	0.73%	880	1.13%
MINI Hatch	75,894,072.79	8.79%	11,347	14.57%
Total	863,899,940.67	100.00%	77,891	100.00%









Reporting Date: Mar 11, 2024 Payment Date: Mar 20, 2024

Period No.:

Monthly Period: Feb, 2024

Interest Period: Feb 20, 2024 to Mar 20, 2024

= 29 days

21. Payment Type

Initial Portfolio

Group in Payment Type	Current Aggregate Discounted Lease Balance in EUR	Discounted Lease	Contracts	
Direct Debit	861,005,445.48	99.66%	68,932	99.66%
Self Payment	2,894,461.61	0.34%	236	0.34%
Total	863,899,907.09	100.00%	69,168	100.00%

Group in Payment Type	Current Aggregate Discounted Lease Balance in EUR	Discounted Lease	Contracts	Number of Contracts in %
Direct Debit	859,786,569.58	99.52%	77,482	99.47%
Self Payment	4,113,371.09	0.48%	409	0.53%
Total	863,899,940.67	100.00%	77,891	100.00%









Reporting Date: Mar 11, 2024 Payment Date: Mar 20, 2024

Period No.:

Monthly Period: Feb, 2024

Interest Period: Feb 20, 2024 to Mar 20, 2024

= 29 days

22. Contracts Per Lessee

Initial Portfolio

Number of Contracts	Current Aggregate Discounted Lease Balance in EUR	Discounted Lease	Contracts	
1	615,338,715.17	71.23%	50,184	72.55%
2 - 4	194,164,326.40	22.48%	14,110	20.40%
5 - 7	30,130,436.56	3.49%	2,570	3.72%
8 - 10	10,248,458.04	1.19%	882	1.28%
>10	14,017,970.92	1.62%	1,422	2.06%
Total	863,899,907.09	100.00%	69,168	100.00%

Number of Contracts	Current Aggregate Discounted Lease Balance in EUR	Discounted Lease	Contracts	
1	613,165,450.96	70.98%	56,217	72.17%
2 - 4	192,405,896.39	22.27%	15,802	20.29%
5 - 7	31,315,730.19	3.62%	2,951	3.79%
8 - 10	11,250,203.39	1.30%	1,123	1.44%
>10	15,762,659.74	1.82%	1,798	2.31%
Total	863,899,940.67	100.00%	77,891	100.00%









Reporting Date: Mar 11, 2024 Payment Date: Mar 20, 2024

Period No.:

Monthly Period: Feb, 2024

Interest Period: Feb 20, 2024 to Mar 20, 2024

= 29 days

23. Replenishment Conditions

Replenishment Condition	Current Aggregate Discounted Lease Balance in EUR	Current Aggregate Discounted Lease Balance in %	Limit of Aggregate Discounted Lease Balance	Condition met?
Single Borrower Limit	592,437.07	0.07 %	<= 1,000,000.00	yes
Commercial Customer Limit	641,237,421.45	74.23 %	<= 77.00 %	yes









Reporting Date: Mar 11, 2024 Payment Date: Mar 20, 2024

Period No.:

Monthly Period: Feb, 2024

Interest Period: Feb 20, 2024 to Mar 20, 2024

= 29 days

24. Amortisation

Initial Portfolio

Period	Month / Year	Principal Balance in EUR
0	Oct, 2023	863,899,907.09
1	Nov, 2023	829,606,661.61
2	Dec, 2023	795,113,371.19
3	Jan, 2024	760,736,706.75
4	Feb, 2024	726,824,907.19
5	Mar, 2024	693,451,763.90
6	Apr, 2024	660,785,162.00
7	May, 2024	628,687,865.54
8	June, 2024	597,166,845.83
9	July, 2024	566,274,000.98
10	Aug, 2024	535,918,313.89
11	Sept, 2024	506,043,625.83
12	Oct, 2024	476,754,770.04
13	Nov, 2024	448,053,451.18
14	Dec, 2024	420,026,831.27
15	Jan, 2025	392,511,026.37
16	Feb, 2025	365,458,540.23
17	Mar, 2025	338,970,987.19
18	Apr, 2025	313,198,343.78
19	May, 2025	288,047,726.27
20	June, 2025	263,649,050.69
21	July, 2025	240,044,424.15
22	Aug, 2025	217,307,724.69
23	Sept, 2025	195,563,161.75
24	Oct, 2025	174,845,058.33
25	Nov, 2025	155,409,200.25
26	Dec, 2025	137,625,034.97
27	Jan, 2026	120,962,632.87
28	Feb, 2026	105,137,185.30
29	Mar, 2026	90,359,429.28
30	Apr, 2026	76,932,390.42

Destant	Month (Vers	District District FUD	Deduction in FUD
Period	Month / Year	Principal Balance in EUR	Reduction in EUR
4	Feb, 2024	863,899,940.67	
5	Mar, 2024	824,812,517.97	39,087,422.70
6	Apr, 2024	787,317,284.08	37,495,233.89
7	May, 2024	750,419,601.00	36,897,683.08
8	June, 2024	714,167,995.79	36,251,605.21
9	July, 2024	678,605,619.89	35,562,375.90
10	Aug, 2024	643,620,020.02	34,985,599.87
11	Sept, 2024	609,147,663.43	34,472,356.59
12	Oct, 2024	575,288,045.20	33,859,618.23
13	Nov, 2024	542,064,010.86	33,224,034.34
14	Dec, 2024	509,564,145.01	32,499,865.85
15	Jan, 2025	477,609,450.53	31,954,694.48
16	Feb, 2025	446,151,501.64	31,457,948.89
17	Mar, 2025	415,297,680.29	30,853,821.35
18	Apr, 2025	385,212,596.24	30,085,084.05
19	May, 2025	355,781,766.70	29,430,829.54
20	June, 2025	327,149,227.38	28,632,539.32
21	July, 2025	299,358,458.42	27,790,768.96
22	Aug, 2025	272,490,798.96	26,867,659.46
23	Sept, 2025	246,687,357.02	25,803,441.94
24	Oct, 2025	222,016,547.65	24,670,809.37
25	Nov, 2025	198,759,532.73	23,257,014.92
26	Dec, 2025	177,336,781.93	21,422,750.80
27	Jan, 2026	157,147,238.46	20,189,543.47
28	Feb, 2026	137,851,793.74	19,295,444.72
29	Mar, 2026	119,673,415.15	18,178,378.59
30	Apr, 2026	102,943,457.46	16,729,957.69
31	May, 2026	87,496,590.57	15,446,866.89
32	June, 2026	73,740,876.75	13,755,713.82
33	July, 2026	62,103,455.25	11,637,421.50
34	Aug, 2026	52,579,055.50	9,524,399.75









Reporting Date: Mar 11, 2024 Payment Date: Mar 20, 2024

Period No.:

Monthly Period: Feb, 2024

Interest Period: Feb 20, 2024 to Mar 20, 2024

= 29 days

24. Amortisation

Initial Portfolio

Period	Month / Year	Principal Balance in EUR
31	May, 2026	64,703,804.84
32	June, 2026	54,037,382.17
33	July, 2026	45,333,428.45
34	Aug, 2026	38,570,899.84
35	Sept, 2026	33,184,830.91
36	Oct, 2026	28,087,021.25
37	Nov, 2026	23,368,718.64
38	Dec, 2026	19,168,063.56
39	Jan, 2027	15,340,340.43
40	Feb, 2027	11,764,501.99
41	Mar, 2027	8,554,957.67
42	Apr, 2027	5,826,149.50
43	May, 2027	3,489,795.89
44	June, 2027	1,731,257.77
45	July, 2027	649,347.03
46	Aug, 2027	219,268.75
47	Sept, 2027	186,911.83
48	Oct, 2027	156,022.77
49	Nov, 2027	127,902.28
50	Dec, 2027	103,348.24
51	Jan, 2028	82,190.19
52	Feb, 2028	63,031.08
53	Mar, 2028	46,875.82
54	Apr, 2028	32,086.27
55	May, 2028	19,985.34
56	June, 2028	8,683.52
57	July, 2028	961.52
58	Aug. 2028	0.00

Period	Month / Year	Principal Balance in EUR	Reduction in EUR
35	Sept, 2026	44,762,048.64	7,817,006.86
36	Oct, 2026	37,713,726.33	7,048,322.31
37	Nov, 2026	31,526,807.98	6,186,918.35
38	Dec, 2026	26,319,959.53	5,206,848.45
39	Jan, 2027	21,615,903.28	4,704,056.25
40	Feb, 2027	17,179,626.58	4,436,276.70
41	Mar, 2027	13,132,236.50	4,047,390.08
42	Apr, 2027	9,601,672.31	3,530,564.19
43	May, 2027	6,501,357.26	3,100,315.05
44	June, 2027	4,025,639.50	2,475,717.76
45	July, 2027	2,283,700.63	1,741,938.87
46	Aug, 2027	1,254,258.69	1,029,441.94
47	Sept, 2027	733,660.40	520,598.29
48	Oct, 2027	396,917.11	336,743.29
49	Nov, 2027	212,484.22	184,432.89
50	Dec, 2027	144,681.24	67,802.98
51	Jan, 2028	113,235.31	31,445.93
52	Feb, 2028	84,109.53	29,125.78
53	Mar, 2028	59,529.53	24,580.00
54	Apr, 2028	38,963.95	20,565.58
55	May, 2028	23,771.64	15,192.31
56	June, 2028	11,103.26	12,668.38
57	July, 2028	2,594.32	8,508.94
58	Aug, 2028	841.27	1,753.05
59	Sept, 2028	220.84	620.43
60	Oct, 2028	0.00	220.84
61	Nov, 2028	0.00	0.00
62	Dec, 2028	0.00	0.00









Monthly Investor Report

25. Priority of Payments

All amounts in EUR

Available Distribution Amount	+	55,337,697.57
Taxes	-	0.00
Trustee Payment	-	0.00
Senior Expenses	-	817.97
Swap Net Payment	-	0.00
Class A Interest	-	2,791,120.00
Cash Reserve	-	9,502,900.00
Replenishment Amount	-	40,624,438.35
Class A Principal	-	0.00
Class B Interest	-	154,427.13
Class B Principal	-	0.00
Swap Termination Event	-	0.00
Subordinated Loan Interest	-	45,019.72
Subordinated Loan Principal	-	0.00
Seller	-	2,218,974.40

Reporting Date: Mar 11, 2024 Payment Date: Mar 20, 2024

Period No.:

Monthly Period: Feb, 2024

Interest Period: Feb 20, 2024 to Mar 20, 2024

= 29 days









Reporting Date: Mar 11, 2024 Payment Date: Mar 20, 2024

Period No.:

Monthly Period: Feb, 2024

Interest Period: Feb 20, 2024 to Mar 20, 2024

= 29 days

26. Transaction Costs

Transaction Costs (in EUR)	Class A	Class B	Subordinated Loan	Total
Senior Expenses				817.97
Interest accrued for the Period	2,791,120.00	154,427.13	45,019.72	2,990,566.85
Interest payments for the Period	2,791,120.00	154,427.13	45,019.72	2,990,566.85
Cumulative Interest Payments	11,593,760.00	644,329.26	187,224.81	12,425,314.07
Unpaid Interest for the Period	0.00	0.00	0.00	0.00
Cumulative Unpaid Interest	0.00	0.00	0.00	0.00









Reporting Date: Mar 11, 2024 Payment Date: Mar 20, 2024

Period No.:

Monthly Period: Feb, 2024

Interest Period: Feb 20, 2024 to Mar 20, 2024

= 29 days

27. Ratings

	Fitch	S&P	Moodys	DBRS
Notes - current ratings				
Class A	AAA	N/A	Aaa	AAA
Class B	N/A	N/A	N/A	N/A

			Fitch	S&P	Moodys	DBRS	Trigger Breached
Transaction Parties	- current ratings						
	BMW AG	Long Term	N/A	Α	A2	N/A	
		Short Term	N/A	A-1	P-1	N/A	
Issuer Account Bank	The Bank of New York Mellon	Long Term	AA	N/A	Aa1	N/A	no
		Short Term	F1+	N/A	P-1	N/A	no
Swap Counterparty	Skandinaviska Enskilda Banken AB (publ)	Long Term	AA-	N/A	Aa2	Α	no
		Short Term	F1+	N/A	P-1	N/A	no

			Fitch	S&P	Moodys	DBRS
Transaction Parties	- required ratings					
Issuer Account Bank	The Bank of New York Mellon	Long Term	Α	N/A	A2	Α
		Short Term	F1	N/A	P-1	N/A
Swap Counterparty	Skandinaviska Enskilda Banken AB (publ)	Long Term	Α	N/A	А3	Α
		Short Term	F1	N/A	N/A	N/A









Monthly Investor Report

Reporting Date: Mar 11, 2024 Payment Date: Mar 20, 2024

Period No.:

Monthly Period: Feb, 2024

Interest Period: Feb 20, 2024 to Mar 20, 2024

= 29 days

28. Swap Information

Swap Counterparty	
Swap Counterparty	Skandinaviska Enskilda Banken AB (publ)
Swap Termination Event	No

Swap data	
Swap type	Fixed floating interest rate swap
Notional amount in EUR	800,000,000.00
Fix leg	
Fixed rate	3.485%
Payment in EUR (Bavarian Sky S.A., Compartment German Auto Leases 8 to Skandinaviska Enskilda Banken AB (publ))	2,323,173.33
Floating leg	
Floating rate (Euribor)	3.881%
Payment in EUR (Skandinaviska Enskilda Banken AB (publ) to Bavarian Sky S.A., Compartme	2,501,088.89
Net swap payment (in EUR)	177,915.56
- = from Bavarian Sky S.A., Compartment German Auto Leases 8 to Skandinaviska Enskilda Banken AB (publ) + = from Skandinaviska Enskilda Banken AB (publ) to Bavarian Sky S.A., Compartment German Auto Leases 8)	